Supplement No. 5

A/68/5 (Vol. II)

# Financial report and audited financial statements

for the 12-month period from 1 July 2012 to 30 June 2013

and

# **Report of the Board of Auditors**

Volume II United Nations peacekeeping operations





#### Note

Symbols of United Nations documents are composed of letters combined with figures. Mention of such a symbol indicates a reference to a United Nations document.

# [17 January 2014]

# Contents

Chapter				Page
	Abł	orevia	ntions	12
	Let	ters o	f transmittal	14
I.	Rep	ort o	f the Board of Auditors on the financial statements: audit opinion	16
II.	Lon	ıg-for	rm report of the Board of Auditors	18
	Sun	nmary	y	18
	A.	Mar	ndate, scope and methodology	23
	B.	Mai	n findings and recommendations.	24
		1.	Follow-up of previous recommendations of the Board	24
		2.	Financial overview and management	24
		3.	Implementation of the International Public Sector Accounting Standards	25
		4.	Asset management	26
		5.	Procurement and contract management	30
		6.	Regional Procurement Office	33
		7.	Budget formulation and management	36
		8.	Human resources management	41
		9.	Vehicle fleet management	44
		10.	Air operation management.	45
		11.	Fuel management	46
		12.	Construction project management.	47
		13.	Medical support management	48
	C.	Imp	elementation of the global field support strategy.	49
		1.	General and cross-pillar observations.	51
		2.	Service centres	57
		3.	Finance pillar	60
		4.	Modularization	61
		5.	Human resources framework	63
		6.	Supply chain reform	63

14-20920 **3/248** 

	D.	Disclosures by management		
		1. Write-off of cash, receivables and property		
		2. Ex gratia payments		
		3. Cases of fraud and presumptive fraud		
	E.	Acknowledgement		
Annexes				
	I.	Missions audited		
	II.	Status of implementation of recommendations for the financial period ended 30 June 2012		
	III.	Observations mission by mission		
	IV.	Five key elements for designing, initiating and managing successful projects		
	V.	Performance against the key performance indicators of claims processing in the monthly reports of the Regional Service Centre for the 2012/13 financial year		
	VI.	Summary of reports in peacekeeping missions on cases of fraud and presumptive fraud for the period from 1 July 2012 to 30 June 2013		
III.	Cer	tification of the financial statements		
IV.	Financial report on the United Nations peacekeeping operations for the period from 1 July 2012 to 30 June 2013			
	A.	Introduction		
	B.	Financial overview		
	C.	Assessments		
	D.	Status of unpaid assessments		
	E.	Expenditures		
	F.	Liquidity: available cash versus liabilities		
	G.	Peacekeeping Reserve Fund		
	H.	Support account for peacekeeping operations.		
	I.	United Nations Logistics Base at Brindisi, Italy		
	J.	Liabilities for end-of-service and post-retirement benefits		
	Anr Sup	nex plementary information		
V.	Fina	ancial statements for the 12-month period from 1 July 2012 to 30 June 2013		
	Sun	nmary of United Nations peacekeeping operations		
	and	ummary of United Nations peacekeeping operations: statement of income, expenditure changes in reserves and fund balances for the period from 1 July 2012 to 30 June 2013 t 30 June 2013		

II. Summary of United Nations peacekeeping operations: statement of assets, liabilities and reserves and fund balances as at 30 June 2013	100
III. Summary of United Nations peacekeeping operations: statement of cash flows for the period from 1 July 2012 to 30 June 2013 as at 30 June 2013	102
Active peacekeeping operations	
IV. United Nations Peacekeeping Force in Cyprus (UNFICYP): statement of income and expenditure and changes in reserves and fund balances for the period from 1 July 2012 to 30 June 2013 as at 30 June 2013 and statement of assets, liabilities and reserves and fund balances as at 30 June 2013	103
V. United Nations Emergency Force (UNEF) 1973 and United Nations Disengagement Observer Force (UNDOF): statement of income and expenditure and changes in reserves and fund balances for the period from 1 July 2012 to 30 June 2013 as at 30 June 2013 and statement of assets, liabilities and reserves and fund balances as at 30 June 2013	106
VI. United Nations Interim Force in Lebanon (UNIFIL): statement of income and expenditure and changes in reserves and fund balances for the period from 1 July 2012 to 30 June 2013 as at 30 June 2013 and statement of assets, liabilities and reserves and fund balances as at 30 June 2013	109
VII. United Nations Mission for the Referendum in Western Sahara (MINURSO): statement of income and expenditure and changes in reserves and fund balances for the period from 1 July 2012 to 30 June 2013 as at 30 June 2013 and statement of assets, liabilities and reserves and fund balances as at 30 June 2013	112
VIII. United Nations Interim Administration Mission in Kosovo (UNMIK): statement of income and expenditure and changes in reserves and fund balances for the period from 1 July 2012 to 30 June 2013 as at 30 June 2013 and statement of assets, liabilities and reserves and fund balances as at 30 June 2013	115
IX. United Nations Organization Stabilization Mission in the Democratic Republic of the Congo (MONUSCO): statement of income and expenditure and changes in reserves and fund balances for the period from 1 July 2012 to 30 June 2013 as at 30 June 2013 and statement of assets, liabilities and reserves and fund balances as at 30 June 2013	117
X. United Nations Mission in Liberia (UNMIL): statement of income and expenditure and changes in reserves and fund balances for the period from 1 July 2012 to 30 June 2013 as at 30 June 2013 and statement of assets, liabilities and reserves and fund balances as at 30 June 2013	120
XI. United Nations Operation in Côte d'Ivoire (UNOCI): statement of income and expenditure and changes in reserves and fund balances for the period from 1 July 2012 to 30 June 2013 as at 30 June 2013 and statement of assets, liabilities and reserves and fund balances as at 30 June 2013	122
XII. United Nations Stabilization Mission in Haiti (MINUSTAH): statement of income and expenditure and changes in reserves and fund balances for the period from 1 July 2012 to 30 June 2013 as at 30 June 2013 and statement of assets, liabilities and reserves and fund balances as at 30 June 2013	124

14-20920 **5/248** 

XIII. United Nations Integrated Mission in Timor-Leste (UNMIT): statement of income and expenditure and changes in reserves and fund balances for the period from 1 July 2012 to 30 June 2013 as at 30 June 2013 and statement of assets, liabilities and reserves and fund balances as at 30 June 2013	127
XIV. African Union-United Nations Hybrid Operation in Darfur (UNAMID): statement of income and expenditure and changes in reserves and fund balances for the period from 1 July 2012 to 30 June 2013 as at 30 June 2013 and statement of assets, liabilities and reserves and fund balances as at 30 June 2013	129
XV. Support for the African Union Mission in Somalia (UNSOA): statement of income and expenditure and changes in reserves and fund balances for the period from 1 July 2012 to 30 June 2013 as at 30 June 2013 and statement of assets, liabilities and reserves and fund balances as at 30 June 2013	132
XVI. United Nations Interim Security Force for Abyei (UNISFA): statement of income and expenditure and changes in reserves and fund balances for the period from 1 July 2012 to 30 June 2013 as at 30 June 2013 and statement of assets, liabilities and reserves and fund balances as at 30 June 2013	134
XVII. United Nations Mission in South Sudan (UNMISS): statement of income and expenditure and changes in reserves and fund balances for the period from 9 July 2012 to 30 June 2013 as at 30 June 2013 and statement of assets, liabilities and reserves and fund balances as at 30 June 2013	136
XVIII. United Nations Supervision Mission in the Syrian Arab Republic (UNSMIS): statement of income and expenditure and changes in reserves and fund balances for the period from 21 April 2012 to 19 August 2012 as at 30 June 2013 and statement of assets, liabilities and reserves and fund balances as at 30 June 2013	138
XIX. United Nations Multidimensional Integrated Stabilization Mission in Mali (MINUSMA): statement of income and expenditure and changes in reserves and fund balances for the period from 21 April 2012 to 30 June 2013 as at 30 June 2013 and statement of assets, liabilities and reserves and fund balances as at 30 June 2013	140
XX. United Nations Peacekeeping Reserve Fund: statement of income and expenditure and changes in reserves and fund balances for the period from 1 July 2012 to 30 June 2013 as at 30 June 2013 and statement of assets, liabilities and reserves and fund balances as at 30 June 2013	142
XXI. Support account for peacekeeping operations: statement of income and expenditure and changes in reserves and fund balances for the period from 1 July 2012 to 30 June 2013 as at 30 June 2013 and statement of assets, liabilities and reserves and fund balances as at 30 June 2013	144
XXII. United Nations Logistics Base at Brindisi, Italy (UNLB): statement of income and expenditure and changes in reserves and fund balances for the period from 1 July 2012 to 30 June 2013 as at 30 June 2013 and statement of assets, liabilities and reserves and fund balances as at 30 June 2013	146
XXIII. After-service health insurance for peacekeeping operations: statement of income and expenditure and changes in reserves and fund balances for the period from 1 July 2012 to 30 June 2013 as at 30 June 2013 and statement of assets, liabilities and reserves and fund balances as at 30 June 2013	148

# Completed peacekeeping operations

XXIV. United Nations Mission in the Sudan (UNMIS): statement of income and expenditure and changes in reserves and fund balances for the period from 1 July 2004 to 9 July 2011 as at 30 June 2013 and statement of assets, liabilities and reserves and fund balances as at 30 June 2013	150
XXV. United Nations Mission in the Central African Republic and Chad (MINURCAT): statement of income and expenditure and changes in reserves and fund balances for the period from 1 March 2007 to 31 December 2010 as at 30 June 2013 and statement of assets, liabilities and reserves and fund balances as at 30 June 2013	152
XXVI. United Nations Observer Mission in Georgia (UNOMIG): statement of income and expenditure and changes in reserves and fund balances for the period from 24 August 1993 to 31 October 2009 as at 30 June 2013 and statement of assets, liabilities and reserves and fund balances as at 30 June 2013	154
XXVII. United Nations Mission in Ethiopia and Eritrea (UNMEE): statement of income and expenditure and changes in reserves and fund balances for the period from 31 July 2000 to 31 July 2008 as at 30 June 2013 and statement of assets, liabilities and reserves and fund balances as at 30 June 2013	156
XXVIII. United Nations Operation in Burundi (ONUB): statement of income and expenditure and changes in reserves and fund balances for the period from 21 April 2004 to 31 December 2006 as at 30 June 2013 and statement of assets, liabilities and reserves and fund balances as at 30 June 2013	158
XXIX. United Nations Mission in Sierra Leone (UNAMSIL) and United Nations Observer Mission in Sierra Leone (UNOMSIL): statement of income and expenditure and changes in reserves and fund balances for the period from 13 July 1998 to 31 December 2005 as at 30 June 2013 and statement of assets, liabilities and reserves and fund balances as at 30 June 2013	160
XXX. United Nations Transitional Administration in East Timor (UNTAET)/United Nations Mission of Support in East Timor (UNMISET): statement of income and expenditure and changes in reserves and fund balances for the period from 1 December 1999 to 20 May 2005 as at 30 June 2013 and statement of assets, liabilities and reserves and fund balances as at 30 June 2013	162
XXXI. United Nations Iraq-Kuwait Observation Mission (UNIKOM): statement of income and expenditure and changes in reserves and fund balances for the period from 9 April 1991 to 31 October 2003 as at 30 June 2013 and statement of assets, liabilities and reserves and fund balances as at 30 June 2013	164
XXXII. United Nations Mission in Bosnia and Herzegovina (UNMIBH): statement of income and expenditure and changes in reserves and fund balances for the period from 1 January 1996 to 30 June 2003 as at 30 June 2013 and statement of assets, liabilities and reserves and fund balances as at 30 June 2013	166
XXXIII. United Nations Mission of Observers in Tajikistan (UNMOT): statement of income and expenditure and changes in reserves and fund balances for the period from 16 December 1994 to 15 May 2000 as at 30 June 2013 and statement of assets, liabilities and reserves and fund balances as at 30 June 2013	160

14-20920 **7/248** 

XXXIV. United Nations Support Mission in Haiti (UNSMIH), United Nations Transition Mission in Haiti (UNTMIH) and United Nations Civilian Police Mission in Haiti (MIPONUH): statement of income and expenditure and changes in reserves and fund balances for the period from 1 July 1996 to 15 March 2000 as at 30 June 2013 and statement of assets, liabilities and reserves and fund balances at 30 June 2013	170
XXXV. United Nations Mission in the Central African Republic (MINURCA): statement of income and expenditure and changes in reserves and fund balances for the period from 15 April 1998 to 15 February 2000 as at 30 June 2013 and statement of assets, liabilities and reserves and fund balances as at 30 June 2013	172
XXXVI. United Nations Observer Mission in Angola (MONUA) and United Nations Angola Verification Mission (UNAVEM): statement of income and expenditure and changes in reserves and fund balances for the period from 3 January 1989 to 26 February 1999 as at 30 June 2013 and statement of assets, liabilities and reserves and fund balances as at 30 June 2013	174
XXXVII. United Nations Preventive Deployment Force (UNPREDEP): statement of income and expenditure and changes in reserves and fund balances for the period from 1 January 1996 to 15 October 1999 as at 30 June 2013 and statements of assets, liabilities and reserves and fund balances as at 30 June 2013	176
XXXVIII. United Nations Transitional Administration for Eastern Slavonia, Baranja and Western Sirmium (UNTAES) and United Nations Civilian Police Support Group (UNPSG): statement of income and expenditure and changes in reserves and fund balances for the period from 15 January 1996 to 30 November 1998 as at 30 June 2013 and statement of assets, liabilities and reserves and fund balances as at 30 June 2013	178
XXXIX. United Nations Observer Mission in Liberia (UNOMIL): statement of income and expenditure and changes in reserves and fund balances for the period from 22 September 1993 to 30 June 1998 as at 30 June 2013 and statement of assets, liabilities and reserves and fund balances as at 30 June 2013	180
XL. United Nations Peace Forces (UNPF): statement of income and expenditure and changes in reserves and fund balances for the period from 12 January 1992 to 30 June 1997 as at 30 June 2013 and statement of assets, liabilities and reserves and fund balances as at 30 June 2013	182
XLI. Military Observer Group of the United Nations Verification Mission in Guatemala (MINUGUA): statement of income and expenditure and changes in reserves and fund balances for the period from 15 February 1997 to 31 May 1997 as at 30 June 2013 and statement of assets, liabilities and reserves and fund balances as at 30 June 2013	184
XLII. United Nations Mission in Haiti (UNMIH): statement of income and expenditure and changes in reserves and fund balances for the period from 23 September 1993 to 31 July 1996 as at 30 June 2013 and statement of assets, liabilities and reserves and fund balances as at 30 June 2013	186
XLIII. United Nations Assistance Mission in Rwanda (UNAMIR) and United Nations Observer Mission to Uganda-Rwanda (UNOMUR): statement of income and expenditure and changes in reserves and fund balances for the period from 22 June 1993 to 19 April 1996 as at 30 June 2013 and statement of assets, liabilities and reserves and fund balances as at 30 June 2013	188

expenditure and changes in reserves and fund balances for the period from 7 November 1989 to 31 May 1995 as at 30 June 2013 and statement of assets, liabilities and reserves and fund balances as at 30 June 2013	190
XLV. United Nations Operation in Mozambique (ONUMOZ): statement of income and expenditure and changes in reserves and fund balances for the period from 15 October 1992 to 31 March 1995 as at 30 June 2013 and statement of assets, liabilities and reserves and fund balances as at 30 June 2013	192
XLVI. United Nations Operation in Somalia (UNOSOM): statement of income and expenditure and changes in reserves and fund balances for the period from 1 May 1992 to 28 February 1995 as at 30 June 2013 and statement of assets, liabilities and reserves and fund balances as at 30 June 2013	194
XLVII. United Nations Military Liaison Team in Cambodia (UNMLT): statement of income and expenditure and changes in reserves and fund balances for the period from 15 November 1993 to 15 November 1994 as at 30 June 2013 and statement of assets, liabilities and reserves and fund balances as at 30 June 2013	196
XLVIII. United Nations Transitional Authority in Cambodia (UNTAC): statement of income and expenditure and changes in reserves and fund balances for the period from 1 November 1991 to 31 March 1994 as at 30 June 2013 and statement of assets, liabilities and reserves and fund balances as at 30 June 2013	198
XLIX. United Nations Transition Assistance Group (UNTAG): statement of income and expenditure and changes in reserves and fund balances for the period from 1 April 1988 to 30 June 1991 as at 30 June 2013 and statement of assets, liabilities and reserves and fund balances as at 30 June 2013	200
L. United Nations Iran-Iraq Military Observer Group (UNIIMOG): statement of income and expenditure and changes in reserves and fund balances for the period from 9 August 1988 to 31 March 1991 as at 30 June 2013 and statement of assets, liabilities and reserves and fund balances as at 30 June 2013	202
LI. Special Account for the United Nations Emergency Force (UNEF) 1956: statement of income and expenditure and changes in reserves and fund balances for the period from 5 November 1956 to 30 June 1967 as at 30 June 2013 and statement of assets, liabilities and reserves and fund balances as at 30 June 2013	204
LII. Ad Hoc Account for the United Nations Operation in the Congo (ONUC): statement of income and expenditure and changes in reserves and fund balances for the period from 14 July 1960 to 30 June 1964 as at 30 June 2013 and statement of assets, liabilities and reserves and fund balances as at 30 June 2013	206
Expenditure schedules	
Schedule 1. United Nations peacekeeping operations: summary of expenditures for active peacekeeping operations for the period from 1 July 2012 to 30 June 2013 as at 30 June 2013	208
Schedule 2. United Nations Peacekeeping Force in Cyprus (UNFICYP): expenditure for the period from 1 July 2012 to 30 June 2013 as at 30 June 2013	210
Schedule 3. United Nations Disengagement Observer Force (UNDOF): expenditure for the period from 1 July 2012 to 30 June 2013 as at 30 June 2013	211

14-20920 **9/248** 

period from 1 July 2012 to 30 June 2013 as at 30 June 2013	212
Schedule 5. United Nations Mission for the Referendum in Western Sahara (MINURSO): expenditure for the period from 1 July 2012 to 30 June 2013 as at 30 June 2013	213
Schedule 6. United Nations Interim Administration Mission in Kosovo (UNMIK): expenditure for the period from 1 July 2012 to 30 June 2013 as at 30 June 2013	214
Schedule 7. United Nations Organization Stabilization Mission in the Democratic Republic of the Congo (MONUSCO): expenditure for the period from 1 July 2012 to 30 June 2013 as at 30 June 2013	215
Schedule 8. United Nations Mission in Liberia (UNMIL): expenditure for the period from 1 July 2012 to 30 June 2013 as at 30 June 2013	216
Schedule 9. United Nations Operation in Côte d'Ivoire (UNOCI): expenditure for the period from 1 July 2012 to 30 June 2013 as at 30 June 2013	217
Schedule 10. United Nations Stabilization Mission in Haiti (MINUSTAH): expenditure for the period from 1 July 2012 to 30 June 2013 as at 30 June 2013	218
Schedule 11. United Nations Integrated Mission in Timor-Leste (UNMIT): expenditure for the period from 1 July 2012 to 30 June 2013 as at 30 June 2013	219
Schedule 12. African Union-United Nations Hybrid Operation in Darfur (UNAMID): expenditure for the period from 1 July 2012 to 30 June 2013 as at 30 June 2013	220
Schedule 13. Support for the African Union Mission in Somalia (UNSOA): expenditure for the period from 1 July 2012 to 30 June 2013 as at 30 June 2013	221
Schedule 14. United Nations Interim Security Force for Abyei (UNISFA): expenditure for the period from 1 July 2012 to 30 June 2013 as at 30 June 2013	222
Schedule 15. United Nations Mission in South Sudan (UNMISS): expenditure for the period from 1 July 2012 to 30 June 2013 as at 30 June 2013	223
Schedule 16. United Nations Supervision Mission in the Syrian Arab Republic (UNSMIS): expenditure for the period from 21 April 2012 to 19 August 2012 as at 30 June 2013	224
Schedule 17. United Nations Multidimensional Integrated Stabilization Mission in Mali (MINUSMA): expenditure for the period from 25 April 2013 to 30 June 2013 as at 30 June 2013	225
Schedule 18. Support account for peacekeeping operations: expenditure for the period from 1 July 2012 to 30 June 2013 as at 30 June 2013	226
Schedule 19. United Nations Logistics Base at Brindisi, Italy: expenditure for the period from 1 July 2012 to 30 June 2013 as at 30 June 2013	227
es to the financial statements for peacekeeping operations for the period from 1 July 2012 0 June 2013	228

## Annexes

I.	Peacekeeping operations funded by the regular budget: status of appropriations by major object of expenditure for the eighteen-month period of the biennium 2012-2013 ended 30 June 2013	247
II.	Activities related to peacekeeping operations funded by trust funds: schedule of income, expenditure, reserves and fund balances for the fiscal year ended 30 June 2013	248

14-20920 **11/248** 

## **Abbreviations**

AMISOM African Union Mission in Somalia

IPSAS International Public Sector Accounting Standards
MINUGUA United Nations Verification Mission in Guatemala

MINURCA United Nations Mission in the Central African Republic

MINURCAT United Nations Mission in the Central African Republic and Chad

MINURSO United Nations Mission for the Referendum in Western Sahara

MINUSTAH United Nations Stabilization Mission in Haiti

MIPONUH United Nations Civilian Police Mission in Haiti
MONUA United Nations Observation Mission in Angola

MONUSCO United Nations Organization Stabilization Mission in the

Democratic Republic of the Congo

OIOS Office of Internal Oversight Services
ONUB United Nations Operation in Burundi
ONUC United Nations Operation in the Congo

ONUCA United Nations Observer Group in Central America

ONUMOZ United Nations Operation in Mozambique

ONUSAL United Nations Observer Mission in El Salvador

UNAMID African Union-United Nations Hybrid Operation in Darfur

UNAMIR United Nations Assistance Mission for Rwanda

UNAMSIL United Nations Mission in Sierra Leone

UNAVEM United Nations Angola Verification Mission

UNDOE United Nations Disappagament Observer Forest

UNDOF United Nations Disengagement Observer Force

UNEF United Nations Emergency Force

UNFICYP United Nations Peacekeeping Force in Cyprus

UNIFIL United Nations Interim Force in Lebanon

UNIIMOG United Nations Iran-Iraq Military Observer Group
UNIKOM United Nations Iraq-Kuwait Observation Mission
UNISFA United Nations Interim Security Force for Abyei
UNLB United Nations Logistics Base at Brindisi, Italy
UNMEE United Nations Mission in Ethiopia and Eritrea

UNMIBH United Nations Mission in Bosnia and Herzegovina

UNMIH United Nations Mission in Haiti

UNMIK United Nations Interim Administration Mission in Kosovo

UNMIL United Nations Mission in Liberia
UNMIS United Nations Mission in Sudan

UNMISS United Nations Mission in South Sudan

UNMISET United Nations Mission of Support in East Timor
UNMIT United Nations Integrated Mission in Timor-Leste
UNMLT United Nations Military Liaison Team in Cambodia

UNMOGIP United Nations Military Observer Group in India and Pakistan

UNMOT United Nations Mission of Observers in Tajikistan

UNOCI United Nations Operation in Côte d'Ivoire
UNOMIG United Nations Observer Mission in Georgia
UNOMIL United Nations Observer Mission in Liberia

UNOMSIL United Nations Observer Mission in Sierra Leone

UNOMUR United Nations Observer Mission in Uganda-Rwanda

UNOSOM United Nations Operation in Somalia

UNPF United Nations Peace Forces

UNPREDEP United Nations Preventive Deployment Force
UNPSG United Nations Civilian Police Support Group

UNSMIH United Nations Support Mission in Haiti

UNSMIS United Nations Supervision Mission in the Syrian Arab Republic

UNSOA United Nations Support Office for AMISOM

UNTAC United Nations Transitional Authority in Cambodia

UNTAES United Nations Transitional Administration for Eastern Slavonia,

Baranja and Western Sirmium

UNTAET United Nations Transitional Administration in East Timor

UNTAG United Nations Transition Assistance Group
UNTMIH United Nations Transition Mission in Haiti

UNTSO United Nations Truce Supervision Organization

14-20920 13/248

# Letters of transmittal

30 September 2013

Dear Mr. Chairman

In accordance with financial regulation 6.2, I have the honour to submit the accounts of the United Nations peacekeeping operations for the 12-month period from 1 July 2012 to 30 June 2013, which I hereby approve. The financial statements have been completed and certified as correct by the Controller.

Copies of these financial statements are also being transmitted to the Advisory Committee on Administrative and Budgetary Questions.

(Signed) BAN Ki-moon Secretary-General

Mr. Amyas Morse Chair of the United Nations Board of Auditors United Nations New York

Sir,

I have the honour to transmit to you the financial statements of the United Nations peacekeeping operations for the financial period ended 30 June 2013, which were submitted by the Secretary-General. These statements have been examined by the Board of Auditors.

In addition, I have the honour to present the report of the Board of Auditors with respect to the above accounts, including the audit opinion thereon.

(Signed) Amyas Morse
Comptroller and Auditor-General of the
United Kingdom of Great Britain and Northern Ireland
Chair of the United Nations Board of Auditors

The President of the General Assembly of the United Nations New York

14-20920 15/248

## Chapter I

# Report of the Board of Auditors on the financial statements: audit opinion

#### **Report on the financial statements**

We have audited the accompanying financial statements of the United Nations peacekeeping operations, which comprise the statement of income and expenditure and changes in reserves and fund balances for the year ended 30 June 2013 (statement I), the statement of assets, liabilities and reserves and fund balances as at 30 June 2013 (statement II), the statement of cash flows for the year ended 30 June 2013 (statement III) and the notes to the financial statements, including the related statements (statements IV-LII) and annexes.

## Management's responsibility for the financial statements

The Secretary-General is responsible for the preparation and fair presentation of these financial statements in accordance with the United Nations system accounting standards, and for such internal control as management deems necessary to permit the preparation of financial statements that are free from material misstatement, whether due to fraud or error.

#### Auditor's responsibility

Our responsibility is to express an opinion on these financial statements based on our audit. We conducted our audit in accordance with the International Standards on Auditing. Those standards require that we comply with ethical requirements and plan and perform the audit to obtain reasonable assurance as to whether the financial statements are free from material misstatement.

An audit includes performing procedures to obtain audit evidence about the amounts and disclosures in the financial statements. The procedures selected depend on the auditor's judgement, including the assessment of the risks of material misstatement of the financial statements, whether due to fraud or error. In making those risk assessments, the auditor considers internal control relevant to the entity's preparation and fair presentation of the financial statements in order to design audit procedures that are appropriate in the circumstances, but not for the purpose of expressing an opinion on the effectiveness of the entity's internal control. An audit also includes evaluating the appropriateness of accounting policies used and the reasonableness of the accounting estimates made by management, as well as evaluating the overall presentation of the financial statements.

We believe that the audit evidence we have obtained is sufficient and appropriate to provide a basis for our audit opinion.

#### Opinion

In our opinion, the financial statements present fairly, in all material respects, the financial position of the United Nations peacekeeping operations as at 30 June 2013 and their financial performance and cash flows for the year then ended, in accordance with the United Nations system accounting standards.

## Report on other legal and regulatory requirements

Further to our opinion, the transactions of the United Nations peacekeeping operations that have come to our notice or that we have tested as part of our audit have, in all significant respects, been in accordance with the Financial Regulations and Rules of the United Nations and legislative authority.

In accordance with article VII of the Financial Regulations and Rules, we have also issued a long-form report on our audit of the United Nations peacekeeping operations.

(Signed) Amyas Morse Comptroller and Auditor-General of the United Kingdom of Great Britain and Northern Ireland (Chair of the United Nations Board of Auditors)

> (Signed) Liu Jiayi Auditor-General of China (Lead Auditor)

(Signed) Ludovick **Utouh** Controller and Auditor-General of the United Republic of Tanzania

17 January 2014

14-20920 **17/248** 

# **Chapter II**

# **Long-form report of the Board of Auditors**

#### Summary

United Nations peacekeeping operations are deployed on the basis of mandates from the Security Council and are typically delivered in areas of immense operational challenge. The range of tasks assigned to United Nations peacekeeping operations has expanded over time in response to shifting patterns of conflict and to address threats to international peace and security. At the end of audit (November 2013), there were 14 active United Nations peacekeeping operations with 120 countries contributing some 97,000 military and police personnel and 18,000 civilian staff and volunteers.

The approved peacekeeping budget for financial year 2012/13 was \$7.3 billion, a 6 per cent decrease compared to the previous year. The decrease was mainly a result of the liquidation of UNMIT in 2012/13 and various budget management initiatives introduced by the Administration. Total income decreased to \$7.34 billion from \$8.02 billion for the previous financial year, owing to a decrease in assessed contributions and interest income; and expenditure decreased from \$7.54 billion to \$7.27 billion, resulting in an excess of income over expenditure of \$62 million (compared to \$479 million in the previous year).

The Board has reviewed the operations and audited the accounts of the United Nations peacekeeping operations for the financial period ended 30 June 2013. The audit covered the accounts of Headquarters, 16 active field missions, 29 completed missions and 4 special-purpose accounts, namely, the Peacekeeping Reserve Fund, the support account for peacekeeping operations, UNLB and after-service health insurance for peacekeeping operations.

#### **Audit opinion**

In the Board's opinion, the financial statements present fairly, in all material respects, the financial position of the United Nations peacekeeping operations as at 30 June 2013 and the results of operations and cash flows for the year then ended and have been properly prepared in accordance with the United Nations system accounting standards.

#### **Overall conclusion**

The Administration has continued its positive efforts to address the Board's concerns and to enhance financial control and management. For example, there is increased confidence that IPSAS-compliant financial statements will be successfully produced, given the progress on opening balance preparation, enhanced project progress monitoring and enhanced accountability for implementation on the part of mission senior management. Although the benefits have yet to be objectively measured, we also note the progress made in embedding the global field support strategy, with service centre functions starting to go live, the standardized funding model being refined on the basis of lessons from the initial application in UNMISS and a number of modular service packages being constructed and deployed to MINUSMA.

Peacekeeping missions often operate in high-risk environments. Strengthening internal controls over activities such as procurement and asset management helps to safeguard United Nations assets and improve value for money as well as managing the risks of, for example, fraud in field operations. The Administration is undertaking substantive reforms to increase transparency, fairness and responsiveness in the procurement process and is continuing to improve the physical verification of non-expendable and expendable property.

While acknowledging the progress made by the Administration, we note a number of remaining areas of concern (see key findings below), the most pressing of which, in our view, are procurement capacity, in particular realizing further opportunities to achieve scale economies; the functioning of the Regional Procurement Office; budget formulation and review; and the project management of the global field support strategy.

More generally, the implementation of IPSAS and the progress towards completion of the new enterprise resource planning system (Umoja) and the global field support strategy present a major opportunity to improve the way in which United Nations peacekeeping operations are managed and backstopped. In an environment of continuing fiscal constraint, new and ongoing international crises and heightened accountability for the use of public funds, it is vital that the United Nations be able to secure and objectively demonstrate improvements in value for money. To aid accountability and delivery, the Board considers that the Administration needs to more clearly elaborate the new peacekeeping service delivery model that the business transformations and other initiatives will deliver and support and establish how the benefits will be measured and demonstrated.

#### **Key findings**

Implementation of the International Public Sector Accounting Standards

Peacekeeping operations aim to deliver their first set of IPSAS-compliant financial statements for the year ending 30 June 2014. Despite the good progress on IPSAS implementation, we highlight a number of areas the Administration needs to address to facilitate the smooth production of IPSAS-compliant financial statements: (a) agreement on an appropriate inventory accounting policy; (b) validation of the resultant valuations of real estate produced by the standard methodology; and (c) better tailoring IPSAS guidance to each mission's circumstance and requirements.

#### Procurement and contract management

For the year ended 30 June 2013, the total value of procurement by peacekeeping missions was \$2.18 billion across 16 active missions. We consider that considerable opportunities remain to leverage the buying power of the United Nations to achieve better scale economies, enhance the development and execution of the strategic and operational acquisition plans and maximize savings from prompt payment discounts.

#### Regional Procurement Office

The Regional Procurement Office is a cost-neutral pilot project established in Entebbe, Uganda, by the Procurement Division of the Department of Management on 15 July 2010. Two of the main objectives of the Office are to undertake cross-cutting

14-20920 **19/248** 

regional procurement or joint acquisition plan procurement and to provide stand-by procurement capability for mission start-up or mission-specific procurement. Progress on joint acquisition plan procurement has been limited by the fact that joint acquisition plan procurement contracts are not compulsory, and that some contain less competitive prices than the contracts signed locally by missions. In terms of mission-specific procurement, there remains no clear policy on what types of procurement should be performed at missions and at the Regional Procurement Office. This has undermined current procurement delegations of authority and blurred accountability for procurement activities.

#### Budget formulation and management

We continued to note weaknesses in budget formulation, including inconsistent and unrealistic budgeting methodologies; lack of consideration of foreseeable factors; inconsistent application of key budget assumptions; and inadequate consideration of historical trends underpinning key assumptions. In addition, there is a need to strengthen the processes for budget review and budget redeployments at the mission and Headquarters levels.

#### Human resources management

The Administration has improved some aspects of human resources management since we last reported, for example, reducing average recruitment time from 13 to 6 months. However, in our view the link between delivering missions' mandates, operational requirements and geographical deployment of civilian staff is insufficiently robust and might affect the effectiveness of mandate delivery. Furthermore, the process of investigating disciplinary cases was lengthy and costly, weakening accountability.

#### Global field support strategy

The global field support strategy is a significant business transformation project aimed at expediting and improving service delivery to field missions. We consider that the Administration needs to further clarify the vision for each pillar, enhance the governance of the modularization project and establish a benefits management strategy for the global field support strategy.

The Board also noted deficiencies under each pillar:

- (a) Insufficient planning and arrangement for the transfer of functions and posts resulting in designated functions being underperformed;
- (b) The need for the quality of service delivery at the Regional Service Centre to be urgently improved;
- (c) The need to enhance the standardized funding model, for example by improving the aircraft estimation methodology;
- (d) An 18-month delay in the modularization project attributed to delays in finalizing the statement of work for enabling capacity and the associated procurement strategy;
- (e) In 2012 the Administration initiated the supply chain management project to address longstanding issues such as unused assets. As at October 2013, the end-state vision and implementation plan, project governance, cost-benefit analysis and

monitoring mechanism for the project remained undeveloped. Additionally, all the initial implementation activities were either delayed or not implemented compared to the initial supply chain management strategy timelines.

#### Recommendations

The Board has made a number of detailed recommendations throughout the report. The main recommendations are that the Administration:

Financial and operational management

- (a) Establish a formal structured framework to guide acquisition planning processes to enable improved levels of procurement consolidation in peacekeeping operations;
- (b) Enhance control over the formulation of acquisition planning by establishing an enhanced review of both the requisition plan and its implementation and harmonized standard operating procedures for acquisition planning across missions;
- (c) Optimize the availability of prompt payment discount rates during contract negotiation and establish a mechanism to monitor the implementation of such discounts;
- (d) Assess the lessons to date in developing joint acquisition plans and address the areas where there is scope for improvement;
- (e) Review all the identified weaknesses in budget formulation and develop improved principles and methodologies for each budget item to assist missions in formulating realistic, consistent and reliable budgets;
- (f) Develop a comprehensive and standardized budget review process detailing the review methodology and clarifying the information missions need to submit and the respective roles and accountabilities across the Department of Peacekeeping Operations, the Office of Programme Planning, Budget and Accounts and the Department of Field Support in budget review;
- (g) Review how it might (i) strengthen the linkage between mandate and staff deployment and (ii) reinforce management accountability by importing a deployment indicator into the human resources management assessment system;

Implementation of the global field support strategy

- (h) Clearly define the end state for each of the global field support strategy pillars, including end-state articulations on functional specialization for service providers, business process improvement and leveraging the benefits associated with Umoja and IPSAS. These should all be clarified in the next annual global field support strategy performance report;
- (i) Improve coordination across the modularization project, especially between the Global Service Centre, the Logistics Support Division of the Department of Field Support and the Procurement Division; and strengthen the functioning of the revised modularization project governance;

14-20920 **21/248** 

- (j) Clarify the work scope and authorities of strategic flights between the Strategic Air Operations Centre at the Global Service Centre and the Transport and Movement Integrated Control Centre at the Regional Service Centre;
- (k) Develop a benefits management strategy for the global field support strategy; report the cost savings and benefits, either direct or indirect, qualitative or quantitative in a consolidated manner against the original objectives of the strategy; and ensure that a standardized methodology is developed to calculate and fully substantiate all the savings;
- (1) Sufficiently plan all arrangements before shifting from a functionbased to a service line-based service delivery model; address the shortcomings in the quality of Regional Service Centre service delivery;
- (m) Expedite the development of the remaining seven modules and the associated procurement strategy for enabling capacity within the one and a half years left for the global field support strategy project to be fully implemented, so that capabilities for rapid mission deployment are fully achieved as soon as possible;
- (n) Address the identified deficiencies in acquisition planning and global asset management.

#### Follow-up of previous recommendations

Of the 69 recommendations made for 2011/12, 38 (55 per cent) were fully implemented, 27 (40 per cent) were partially implemented, 1 (1 per cent) was not implemented and 3 (4 per cent) were overtaken by events during the period. The implementation rate improved compared to the previous year, when 45 per cent of the recommendations were fully implemented and 55 per cent partially implemented (see annex II to the present report).

## A. Mandate, scope and methodology

- 1. The Board of Auditors has audited the financial statements and reviewed the activities of the United Nations peacekeeping operations for the financial period from 1 July 2012 to 30 June 2013, in accordance with General Assembly resolution 74 (I) of 1946. The audit was conducted in conformity with article VII of the Financial Regulations and Rules of the United Nations, as well as the International Standards on Auditing.
- 2. The audit was conducted primarily to enable the Board to form an opinion on whether the financial statements fairly presented the financial position of the United Nations peacekeeping operations as at 30 June 2013 and the results of operations and cash flows for the financial period then ended, in accordance with the United Nations system accounting standards. This included an assessment of whether the expenditure recorded in the financial statements had been incurred for the purposes approved by the governing bodies and whether income and expenditure had been properly classified and recorded in accordance with the Financial Regulations and Rules of the United Nations. The audit included a general review of financial systems and internal controls, and an examination of the accounting records and other supporting evidences to the extent that the Board considered necessary to form an opinion on the financial statements.
- 3. Pursuant to paragraph 6 of General Assembly resolution 47/211, the Board continued to maintain its audit coverage at Headquarters and 16 active field missions, the accounts of 29 completed missions and the four special-purpose accounts, namely, the Peacekeeping Reserve Fund, the support account for peacekeeping operations, UNLB and after-service health insurance for peacekeeping operations, as detailed in annex I to the present report.
- 4. In addition to the audit of accounts and financial transactions, the Board carried out reviews of the peacekeeping operations under financial regulation 7.5. This allows the Board to make observations with respect to the efficiency of financial procedures, the accounting system, the internal financial controls and, in general, the administration and management of the peacekeeping operations.
- 5. The Board continued to report the results of audits to the Administration through detailed management letters, issuing 15 management letters in the financial period under review, and continued to present its observations on specific missions in an additional annex (annex III to the present report).
- 6. The Board coordinated with OIOS in the planning of its audits in order to avoid unnecessary duplication and determine the extent to which the Board could rely on the work of OIOS.
- 7. The present report covers matters that, in the opinion of the Board, should be brought to the attention of the General Assembly. The Board's observations and conclusions were discussed with the Administration, whose views have been appropriately reflected in the report.

14-20920 **23/248** 

#### B. Main findings and recommendations

#### 1. Follow-up of previous recommendations of the Board

- 8. Of the 69 recommendations made for 2011/12, 38 (55 per cent) were fully implemented, 27 (40 per cent) were partially implemented, 1 (1 per cent) was not implemented and 3 (4 per cent) were overtaken by events in the period under review. This implementation rate shows an increase compared to the previous year (2010/11), when 45 per cent of the recommendations were fully implemented and 55 per cent were partially implemented (see annex II to the present report).
- 9. The Board noted that the Administration had improved the monitoring of the implementation of the Board's recommendations and reinforced the guidance to the missions on issues concerned. This was mainly achieved through the establishment of a dedicated capacity or compliance units at missions (for example, the Global Service Centre, UNAMID, UNIFIL and MONUSCO). A key aim of this initiative, which we welcome, is to monitor and promote the implementation of the Board's recommendations.
- 10. The General Assembly requested the Board follow up on the recommendation contained in its previous report (see A/67/5 (Vol. II), chap. II, para. 202) regarding the transfer of posts to the Regional Service Centre in Entebbe, Uganda. Specifically, the Board had recommended that the Administration ensure that the General Assembly's approval be sought prior to any transfer of functions/posts to the Global Service Centre or the Regional Service Centre. In that audit, the Board had understood that the transfer of posts was included in each client mission's budget proposal, and would thus require prior General Assembly approval, a view the Administration agreed with at the time.
- 11. The Administration, in the present audit, stated that the Regional Service Centre had been established to serve its client missions, and Entebbe should thus be considered to be within a mission area. Mission heads thus had the authority to move posts from missions to Entebbe. The Administration further stated that, as the Centre was funded by client missions and staff provided by client missions, moving the posts did not have material financial implications. On further review, we consider the Administration's explanation to be reasonable, particularly given the functions and purpose of the Centre and its current funding mechanism. We thus close this previous recommendation.

#### 2. Financial overview and management

12. For the financial year ended 30 June 2013, the total income decreased to \$7.34 billion from \$8.02 billion for the previous year, mainly owing to the downsizing of UNAMID and the liquidation of UNMIT. Overall expenditure showed a moderate decrease, from \$7.54 billion to \$7.27 billion. As a result, there was an excess of income over expenditure of \$62 million, compared to a \$479 million excess in the preceding financial year.

#### End-of-service liabilities

13. Total end-of-service liabilities for peacekeeping operations reported in statement II total \$1,183 million and include after-service health insurance liabilities (\$897 million), repatriation benefits (\$171 million) and commutation of unused

vacation days (\$115 million). The net change in end-of-service liabilities between years of \$40 million is reported in statement I as a "non-budgeted accrued expense". After-service health insurance liabilities are determined by actuarial valuation, while the repatriation benefit and commutation of unused vacation days are determined on the actual basis as of the reporting date.

14. Current forecasts indicate that this liability will continue to grow with increasing health costs, medical advances, longer lifespans of retirees and the growing number of retirees eligible for these benefits. End-of-service liabilities are currently unfunded and the General Assembly has decided to continue funding after-service health insurance liabilities on the current "pay as you go" basis. While this is a legitimate funding strategy, the Board encourages the Administration to closely monitor the likely impact of this approach going forward. As the end-of-service liabilities continue to grow, an increasing level of funds will be required each year to meet them as they fall due and this may put pressure on other areas of the budgets for peacekeeping operations.

#### 3. Implementation of the International Public Sector Accounting Standards

- 15. The Administration's plans to implement the IPSAS accounting framework in peacekeeping operations for the financial year commencing 1 July 2013 are well advanced. By the end of December 2013, good progress had been made in preparing opening balances on the basis of the new framework, improving project monitoring and providing greater clarity on the accountability of senior managers in field missions for IPSAS implementation. However, further work is required in a number of areas to ensure that the Administration can produce reliable financial statements for peacekeeping operations on an IPSAS basis for the year ending 30 June 2014. In particular the Board has drawn the Administration's attention to the following:
- (a) There is a need to agree on an appropriate accounting treatment for the inventories held at peacekeeping missions, because the time available to implement the agreed approach is short;
- (b) The absence of detailed historical accounting records for the cost of self-constructed assets means that their fair value has had to be estimated using a standard valuation model. In the Board's view, there is a need to subject the valuations produced by the model to robust validation;
- (c) The quality of some of the accounting data produced under the new framework remains a concern. For example, a number of assets still in use have been fully depreciated to a zero book value and need to be reviewed to establish whether their useful economic lives have been set appropriately. Impairment reviews of assets also need to be conducted to ensure that they are in good condition and that their value is fairly stated;
- (d) Individual peacekeeping missions have developed detailed standard operating procedures for IPSAS implementation but these lack the necessary consistency, and a uniform IPSAS guidance applicable to peacekeeping missions is absent.
- 16. The Board will continue to discuss these matters with the Administration as it prepares for the audit of the 2013/14 financial statements.

14-20920 **25/248** 

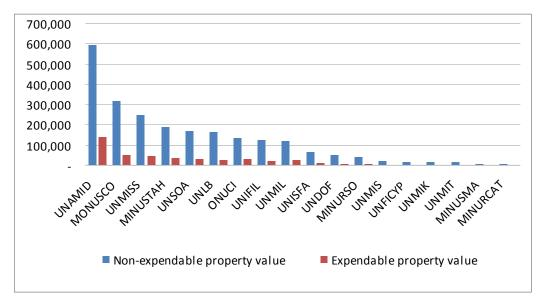
## 4. Asset management

17. At the end of the financial year 2012/13, across 16 active missions, UNLB and two closed missions (MINURCAT and UNMIS), non-expendable property based on historical costs amounted to \$2.28 billion (an increase of 2.17 per cent over the previous year). Expendable property was estimated by the Administration at \$0.39 billion, a decrease of 3.17 per cent over the previous year (see figure II.1).

Figure II.1 **Assets held by missions as at 30 June 2013** 

(Thousands of United States dollars)

Mission	Non-expendable property value	Expendable property value
UNAMID	592 267	139 483
MONUSCO	314 135	47 514
UNMISS	244 710	43 338
MINUSTAH	186 907	34 652
UNSOA	166 339	31 604
UNLB	161 340	25 850
ONUCI	135 384	29 880
UNIFIL	123 768	17 278
UNMIL	120 716	27 094
UNISFA	61 876	9 271
UNDOF	49 134	4 585
MINURSO	41 582	4 772
UNMIS	20 301	_
UNFICYP	17 073	1 541
UNMIK	16 996	2 107
UNMIT	14 877	912
MINUSMA	5 854	_
MINURCAT	5 182	_



Note: The assets of UNLB, strategic deployment stocks, Department of Peacekeeping Operations trans-shipment and United Nations reserves all reside in Italy; all are included in UNLB.

- 18. In 2012/13, the Department of Field Support continued to strengthen the management of property, with improvement apparent in several important areas:
  - •Physical verification rates for non-expendable property (99 per cent in 2012/13, compared to 91 to 98 per cent in 2011/12, 2010/11 and 2009/10)
  - The value of "not found yet" non-expendable property (\$9.22 million in 2012/13, compared to \$24.71 million in 2011/12 and \$40.71 million in 2010/11)
  - Counts of expendable property in stock (93 per cent at the end of 2012/13, compared to 81 per cent at the end of 2011/12 and 61 per cent at the end of 2010/11)
- 19. Some deficiencies in asset management remain, for example, long-term unused assets, delayed disposal processes, improper trans-shipment of assets from liquidated missions and deficiencies in the management of sensitive military assets.

#### Long-term "never-used" assets

- 20. The Board previously highlighted the potential risk of loss/waste for non-expendable property items which had been in stock for more than one year. As of 30 June 2013, 10,542 items of non-expendable property held by missions, valued at \$95.74 million, had not been used for more than one year since they had been acquired. While that number is lower than the 12,102 items (\$83.55 million) reported in 2012, it remains too high. Of the \$95.74 million worth of non-expendable property:
- (a) \$25.7 million worth had not been used for more than three years, and \$14.65 million worth had passed its life expectancy, indicating a high risk of loss or waste;

14-20920 **27/248** 

- (b) \$3.13 million worth was in bad condition and already considered loss or waste;
- (c) Only \$16.6 million worth (1,292 items out of 10,542) was declared as surplus, undermining cost-effective acquisition planning and resource utilization.
- 21. To address the issue of long-term idle assets, the Department of Field Support instructed all missions to contact the Global Service Centre for clearance of acquisitions of non-expendable assets prior to entering into any sourcing activity. The asset management section established at the Centre during 2012/13 is enforcing the requirement that missions take full account of assets already in stock before making requisitions. In addition, that section reviews inventory levels at missions and liaises with the field missions to improve inventory management. While acknowledging the efforts of the Department of Field Support, we continue to see the purchasing of items despite the Galileo system showing the same items "in stock" in the strategic deployment stocks/United Nations reserves. The use of the existing Galileo system to evaluate current stock prior to acquisition is neither time-consuming nor costly for missions.
- 22. The Board recommends that the Administration: (a) hold mission management accountable for checking stock levels before undertaking any acquisition activity; and (b) make the Global Service Centre responsible for monitoring missions' key performance indicators to ensure compliance with established asset management policies.
- 23. The Administration stated that the Global Service Centre, in addition to periodic inventory analysis reports distributed to peacekeeping and special political missions, had initiated a monitoring system to follow up directly with missions on any non-compliance with established key performance indicators. In addition, a comprehensive solution for enhancing the global asset management is being developed in the context of the global field support strategy supply chain management.

Write-off and trans-shipment of the assets of liquidated missions

- 24. Upon liquidation of a mission, assets are normally transferred to other missions or UNLB or written off depending on their condition. MINURCAT and UNMIS were liquidated during 2010/11 and 2011/12 respectively, but 3,624 items of non-expendable property with a total value of \$24.9 million were still in the asset registers of the two missions. Of the legacy assets, 3,536 items valued at \$24.7 million were still pending write-off at the end of 2012/13 because of delays in write-off processes.
- 25. We noted insufficient managerial oversight of the inter-mission asset transfers. In one case, a set of seven pre-fabricated kitchen buildings valued at \$0.59 million was transferred from MINURCAT to MINURSO in 2010/11, but had not been used owing to damage during transit. The shipping costs of around \$30,000 and dismantling costs were not charged to the transfer vendor but borne by MINURSO. In addition, 991 items of ex-UNMIS non-expendable property valued at \$7,986,800 had been recorded in the UNISFA account, but at least 948 items were not delivered to UNISFA and had to be rolled back to the UNMIS record. In those instances the movement control/traffic unit had been deficient in monitoring and controlling incoming and outgoing delivery of cargo, in initiating insurance claims relating to

the damage or loss of items and in ensuring compliance with extant guidance on asset write-off and trans-shipment from liquidating missions. The Administration continues to attribute weaknesses in asset disposal to external factors, citing, for example, insufficient staff and local government hostility.

- 26. The Board recommends that the Administration: (a) expedite the write-off process for assets left in the liquidated missions and achieve full disposal by the end of financial year 2013/14; and (b) enhance the management of transferred assets by promptly identifying the entity responsible for loss or damage during transfer-out and transfer-in delivery.
- 27. The Administration stated that it had now fully reconciled the non-expendable property items transferred from MINURCAT and UNMIS. There are now no items pending acknowledgement by receiving missions; and items pending write-off are being duly processed for write-off.

Deficiencies in managing sensitive military assets

- 28. The Board noted several significant deficiencies in the management of armoury and sensitive military equipment at five Missions. For example:
  - In UNAMID, 57 night vision devices, considered highly sensitive military equipment in the Sudan, were lost. Security investigation reports on missing or stolen assets indicated that the concerned staff should be held personally responsible for the losses, and a board of inquiry was convened at the mission level. Efforts to track down the missing items, following the standard procedures, are still ongoing
  - In UNMIT, 24 pistols were recorded in Galileo in December 2012 without any detailed information. UNMIT confirmed that these weapons were contingent-owned equipment and were left behind after the rotation of the relevant police-contributing countries' police officers out of the Mission several years ago. There was no report from the security section to mission management on the existence of these pistols, and because of the lack of handover records and inventory registers, the liquidation team had no assurance on the completeness of the previous transfers. The Mission confirmed that, as no responses were received from the concerned police-contributing countries, the weapons were destroyed
  - In UNMIK, weapons were stored on the floor of the armoury because of the absence of safes or lockable gun racks and insufficient storage space. Additionally, there were blind spots in the closed-circuit coverage surrounding the armoury, and no facility existed to view the television monitors from inside the armoury
  - UNMIL held two unauthorized items of equipment ("Taser" guns) and had not implemented adequate segregation of duties in the armoury
  - In MINUSTAH, there was inadequate internal control over storage of firearms and ammunition safety
- 29. The Board recommends that the Administration undertake a thorough review of the adequacy of the management of sensitive military assets, such as firearms and ammunition.

14-20920 **29/248** 

30. The Administration stated that it had communicated with all missions in December 2013, requesting them to ensure that all relevant policies and standards with regard to the management of weapons and ammunition were fully implemented. Missions have already taken measures to address the identified weaknesses.

#### 5. Procurement and contract management

31. Cost-effective procurement and contract management is one of a number of important business functions that assist missions in meeting their operational needs and delivering their mandates. We noted deficiencies in acquisition planning, solicitation processes and contract and vendor management, and comment on each below.

#### Acquisition planning

- 32. In 2012/13, the total value of procurement by 16 active peacekeeping missions and UNLB was \$2.18 billion. Given the scale of annual procurement there are considerable opportunities for achieving scale economies and improved supply management, for example by basing procurement decisions on knowledge of existing stocks in various missions. However, realizing these opportunities is dependent on skilled and centralized acquisition planning and accurate, timely and reliable data and reporting. Over the last three years, the Board has identified issues that suggest considerable scope for improvement. These include a lack of consolidation of requisitions for the same items, failure to consider existing stocks and strategic deployment stock/United Nations reserves before requisition, and delays in solicitation owing to ineffective acquisition planning undermining an effective market response.
- 33. The Administration has made some progress in response to our previous recommendations. For example, it has instructed all active missions to exhaust their current stock and enhanced checking to see if goods (and services) are available through centrally negotiated system contracts or already held in strategic deployment stocks prior to procurement. There have also been some ongoing enhancements of the acquisition planning process (with a target completion of 2014/15) by more closely aligning acquisition planning with budget preparation. But we continue to note deficiencies:
- (a) Lack of a comprehensive strategy to support consolidated procurement. While noting the relatively high proportion of commodities being purchased through system contracts (77.7 per cent in 2012), we found no evidence of a central procurement strategy designed to maximize the opportunities from consolidated procurement. Consolidation opportunities are still largely identified at mission level;
- (b) A non-standardized commodity coding application. A clear and consistently used commodity coding application is one way in which opportunities for consolidation can be identified. But we noted inconsistent use of the current coding application, undermining the quality of information available to the Procurement Division, and instances of the same requirement being coded differently. The Administration needs to standardize the codes to be applied at different levels (section, division, group, class and item) to aid the identification of consolidation opportunities;

- (c) **Poor acquisition descriptions.** This category includes insufficient details provided by requisitioners to identify the actual mission needs, as well as inconsistent item descriptions. For example, some missions only list a total fuel requirement, while others provide specific and differing requirements for transport, aviation and generators;
- (d) Lack of monitoring of acquisition plan implementation. Close monitoring of acquisition plan execution and deviations between the plan and its implementation should enable management to better plan for future requirements. But currently there are no mechanisms in place at either mission or Headquarters level to enable oversight of acquisition plan execution.
- 34. Additionally, we noted the absence of standard operating procedures to guide acquisition planning processes at the missions and at Headquarters. In principle such procedures will help to address deficiencies such as missing codes, or inconsistent use of codes for identical items. They are also important for standardizing the review process at Headquarters level, especially for need assessments, so that the following factors are always considered: current stock level; strategic deployment stocks and United Nations reserves; foreseen liquidation; write-off and disposals; reasonable projection of need; and historical trends. Moreover, given the limited time for reviewing acquisition plans alongside budgets, we consider that early preparation and analysis of the listed factors should be mandatory for missions, and for their considerations to be documented as part of the acquisition plan submission.
- 35. The Board recommends that the Administration establish a formal structured framework to guide acquisition planning processes to enable improved levels of procurement consolidation in peacekeeping operations.
- 36. The Board also recommends that the Department of Field Support enhance control over the formulation of acquisition planning by establishing: (a) an enhanced review of both the requisition plan and its implementation; and (b) harmonized standard operating procedures for acquisition planning across missions.
- 37. The Administration stated that the Procurement Division is currently formalizing the existing procurement strategy, which will clarify the distinction between core and complex requirements for global as well as regional system contracts. A high-level strategic acquisition review panel is to be established in the Department of Field Support to consider complex, sensitive or high-value requirements that are not being met from existing system contracts. The review of missions' acquisition plans by the Department of Field Support will be a formal structured process, allowing for greater control to alleviate many of the deficiencies in the current system. The Department is also developing standard operating procedures to guide missions' acquisition planning and subsequent review, and to cover systems contract requirement identification.

#### Solicitation process

38. The Board has previously identified weaknesses in mission solicitation processes, including a lack of clear criteria for vendor invitations, insufficient time for bid submission, incorrect solicitation methods and acceptance of bids after deadline expiration. In 2012/13 we continued to note:

14-20920 **31/248** 

- (a) **Deficiencies in vendor invitation.** In some cases, for the sake of efficiency the numbers of vendors invited was limited, especially as some commodities had hundreds of vendors registered. The Procurement Division has established guidance stating that, "if a vendor is not invited to a solicitation as the list of registered vendors is too lengthy, the buyer will make an effort to include this vendor in the next solicitation", so as to offer vendors, to the extent possible, equal opportunities to bids in the future. However, it is unclear how compliance with the procedure will be enforced;
- (b) **Deficiencies in the management of shipping terms.** In UNMISS, among 424 purchase orders for local procurement in 2012/13, only 4 applied Free Carrier<sup>1</sup> terms, while 266 (63 per cent) applied Delivered at Place<sup>2</sup> terms. UNMISS was unable to justify the choice of DAP, the more expensive shipping method, as its dominant shipping model on cost-effectiveness grounds, other than convenience. UNMISS does not request both DAP and FCA prices for solicitations, therefore it has no basis on which to make informed decisions on the best shipping model.
- 39. The Board recommends that the Procurement Division establish a mechanism to enable all registered vendors to have the opportunity to bid at some point in the interest of fairness and transparency.
- 40. The Administration accepted the Board's recommendation that UNMISS (a) comply with the Procurement Manual by requesting both Delivered at Place and Free Carrier prices for solicitations for determination of the best shipping model; and (b) enhance the management and monitoring of shipping terms by establishing guidance on the selection of shipping methods.

#### Contract and vendor management

- 41. Effective contract and vendor management requires ongoing monitoring and management of the vendor's performance against the terms and conditions of the contract. Common measures include quality, timelines (such as delivery and project deadlines), price, payments and discounts. The Board has repeatedly highlighted the lack of accessible vendor performance information, an unreliable vendor database and deficiencies in performance evaluation. We welcome management's efforts to address our concerns by means such as simplifying the vendor registration process, but continue to note the following issues:
- (a) Insufficient management of prompt payment discounts in contracts. In a sample of 20 mass ration purchase contracts (including 12 current and 8 that had expired), we noted that 4 did not have a prompt payment discount provision. In one case the same vendor provided a 0.17 per cent prompt payment discount to MINURSO and UNISFA, but did not offer any prompt payment discount to MINUSTAH for the same service/goods. The Procurement Division explained that it had actively sought to obtain a prompt payment discount in all food ration solicitations since 2011. We are of the view that the negotiation for a prompt payment

<sup>&</sup>lt;sup>1</sup> Free Carrier: The seller delivers goods, cleared for export, to the buyer/designated carrier at a named and defined location. This is used for any mode of transport. The seller must load goods onto the buyer's carrier. The key document signing transfer of responsibility is receipt by carrier to exporter.

<sup>&</sup>lt;sup>2</sup> Delivered at Place: Seller pays for carriage to the named place, except for costs related to import clearance, and assumes all risks prior to the point that the goods are ready for unloading by the buyer.

discount should be enhanced when extending those contracts signed before 2011. If all four ration contracts had had a prompt payment discount provision, the United Nations might have achieved savings of between \$0.75 million and \$1.1 million. We also noted that a UNISFA ration contractor offered a prompt payment discount, but the markdown of \$17,937 was not registered by the contractor, nor pursued by the mission. The findings indicate insufficient coordination and tracking of prompt payment discounts by the requisitioning, procuring, contract management and finance functions;

- (b) Insufficient utilization of performance evaluation reports. The Board has previously recommended that, to enable timely tracking of vendor performance, the Procurement Division should record performance reports in an accessible format to help facilitate the use of past vendor performance in future procurements. The Division reiterated that its Vendor Registration and Management Team had already established a central repository for performance reports. The Division could not, however, provide any overall evaluation for vendors. Additionally, the vendor performance reports were collected in an ad hoc manner and did not facilitate comprehensive analysis to inform the award or extension of contracts. We also noted cases of either non-completion or late completion of performance reports.
- 42. The Administration accepted the Board's recommendation that it: (a) optimize the availability of prompt payment discount rates during contract negotiations and (b) establish a mechanism to monitor the implementation of such discounts.
- 43. The Department of Field Support stated that it would remind missions to establish a mechanism to monitor the recovery of prompt payment discounts. Meanwhile, UNISFA has intensified the monitoring of invoice processing, and consequently received global discounts of \$157,628 and prompt payment discounts of \$38,204 between 11 July and 27 September 2013.
- 44. The Procurement Division accepted the Board's recommendation that it enhance the collection of contractor performance reports, and make better use of the information, to facilitate decision-making in contract awards or extensions.

#### 6. Regional Procurement Office

- 45. On 15 July 2010, the Procurement Division established the Regional Procurement Office in Entebbe as a pilot project. At the time of audit, the Office was part of the Procurement Division, comprising two posts reassigned from Headquarters and funded under the support account, and 22 posts funded from mission budgets.
- 46. The main objectives of the Regional Procurement Office are to undertake cross-cutting regional procurement activities by consolidating requirements into a joint acquisition plan; provide stand-by procurement capability for mission start-up; streamline the acquisition process and reduce procurement lead times; and serve as a procurement training hub for Africa.
- 47. The Regional Procurement Office undertakes both joint acquisitions and mission-specific procurement. Joint acquisition procurement is intended to consolidate common requirements from individual missions into a regional system contract to achieve economies of scale. Mission-specific procurement covers procurement solicitations with a high value or technical complexity. As at 30 June 2013, the Office had established 194 contracts with a total not-to-exceed value of \$532 million.

14-20920 3**3/248** 

48. The Administration has demonstrated strong commitment to achieving the objectives of the Regional Procurement Office pilot. Notable successes to date have been in providing back-up procurement capability for missions during start-up and in providing training to enhance the professionalism of local procurement staff at participating missions. As with any pilot project there remain opportunities to make further improvements, in particular with regard to governance, authorization and accountability, solicitation activities and cost-benefit evaluation and reporting.

#### Joint acquisition plan procurement

49. Joint acquisition plan procurement was the key driver in establishing the pilot project, but progress in consolidating joint acquisition plan requirements has been relatively slow compared with the frequency and volume of mission-specific procurements. As at 30 June 2013, the Regional Procurement Office had established 40 joint acquisition plan contracts with a not-to-exceed value of \$237 million, representing 21 per cent and 44 per cent of all of its contracts in terms of number and not-to-exceed amount, respectively. We found that contracts established under the joint acquisition plan were not fully utilized by participating missions, with an overall utilization rate of only 22 per cent (see table II.1).

Table II.1 **Utilization status of joint acquisition plan contracts**(Thousands of United States dollars)

Year	Number of contracts	Contract value	Expenditure	Balance	Utilization rate (per cent)
2010/11	13	37 650	13 385	24 265	36
2011/12	18	48 424	5 341	43 083	11
2012/13	9	18 779	4 680	14 099	25
Total	40	104 853	23 406	81 447	22

Source: Regional Procurement Office.

- 50. The main reasons for the slow progress in developing joint acquisition plans and low utilization of joint acquisition plan contracts were:
- (a) The use of joint acquisition plan contracts is not compulsory for involved missions; nor had the Department of Field Support proactively considered existing joint acquisition plan contracts when reviewing missions' acquisition plans and advising on sources to meet the requirements for goods and services;
- (b) The full potential benefits from economies of scale will not be achieved by simply consolidating individual procurement plans without also undertaking comprehensive market research and price comparison.
- 51. The slow progress and low utilization of joint acquisition plan contracts could adversely affect the effective delivery of the mandate of the Regional Procurement Office owing to the potential duplication of procurement activities between the Office and missions, and negatively impact the confidence of vendors on joint acquisition plan contracts and therefore the reputation of United Nations procurement.

52. The Board recommends that the Procurement Division assess the lessons to date in developing joint acquisition plans and address the areas where there is scope for improvement.

Mission-specific procurement

- 53. The Regional Procurement Office has been handling increasing numbers of mission-specific procurements on behalf of individual participating missions. As at 30 June 2013, the Office had established 154 mission-specific contracts with a value of \$295 million. These include contracts for start-up missions such as UNMISS, UNSOA and UNISFA, but also for well-established missions for high-value or technically complex procurements.
- 54. We noted a lack of clear policies and guidance on what types of procurement should be performed by missions and the Regional Procurement Office, and consider that this may undermine current procurement delegations of authority and blur accountability for United Nations procurement activities. Furthermore, when mission-specific procurement is conducted by the Regional Procurement Office on behalf of missions, it is treated as a part of Headquarters procurement, rather than local mission procurement.
- 55. The Procurement Division stated that accountability for local procurement activity on behalf of the missions rested with the Regional Procurement Office. However, the concerned contracts were signed by the missions, rather than the Regional Procurement Office or the Procurement Division, which indicates that the accountability rests with the missions who actually signed the contract, and not with the Procurement Division or the Regional Procurement Office, who conducted the procurement exercises. We remained concerned that this practice blurs mission and Regional Procurement Office accountability.
- 56. The Procurement Division agreed with the Board's recommendation that, in consultation with the Office of Central Support Services, it explicitly define the role and nature of mission-specific procurement undertaken by the Regional Procurement Office.

Risk management in solicitation activities

- 57. We identified insufficient controls over innovative solicitation methods for water transportation services. To achieve the most favourable price for each task order, a procedure of request for quotation was arranged for task order issuance to stimulate competition among preselected contractors. However, the binding effect of the contract was undermined because the main clauses (such as unit price and task amount) were not defined in the contract, nor were penalty clauses, apart from contract termination, in place for cases where contractors failed to submit quotes or submitted invalid quotes against task orders.
- 58. The weaknesses noted above give rise to four main risks: (a) less than competitive ceiling prices owing to the split award mechanism; (b) an increased workload for mission procurement offices; (c) where market prices are increasing, contractors could resort to the contracted price adjustment mechanism or abandon contract implementation without any substantial loss, leaving the United Nations as the final bearer of contract risk, with adverse cost and operational impacts; and (d) when the market price is decreasing, contractors might collude to undermine the competitive process.

14-20920 **35/248** 

59. The Board recommends that the Procurement Division, in consultation with the Office of Legal Affairs, re-evaluate the validity and cost-effectiveness of innovative solicitation methods.

Cost-benefit evaluation and reporting

- 60. The Secretary-General's report on United Nations procurement (A/67/683) included a detailed cost-benefit analysis of the Regional Procurement Office. It concluded that the Office had achieved over \$28 million of cost savings (\$2 million in administrative costs and \$26 million in cost avoidance) in comparison with previous locally established contracts.
- 61. The Board noted that the approach for calculating savings was inconsistent or inappropriate. For example, cost savings for the joint acquisition planning procurements were calculated using the balance of the estimated value in source select plans and deducting the actual contract amount. An overall \$10 million in annual cost savings was reported by exclusively aggregating positive balances while excluding negative balances. Taking account of the negative balances, the annual cost savings under joint acquisition procurement contracts would be \$0.4 million, some \$9.6 million less than reported. In total, the cost savings were overestimated by about \$17 million (62 per cent), a finding also reported by the Office of Internal Oversight Services. An inaccurate assessment of cost savings undermines the basis for future decisions on the wider roll-out of regional procurement offices in other regions. On 10 October 2013, a corrigendum (A/67/683/Corr.2) was issued to revise the reported savings from \$28.3 million to \$10.5 million.
- 62. The Administration agreed with the Board's recommendation that it define a consistent and more robust evaluation method for assessing the cost-effectiveness of the Regional Procurement Office.

#### 7. Budget formulation and management

63. We continued to note inconsistent and unrealistic budgeting methodologies; lack of consideration of foreseeable factors; inconsistent application of key budget assumptions; and inadequate consideration of historical trends underpinning key assumptions. We also noted opportunities to improve the budget review process and the management of budget redeployments at both mission and Headquarters levels.

Budget formulation: common weaknesses across missions

- 64. The formulation of 2012/13 mission budgets without detailed guidance or monitoring led to a number of common weaknesses, including an inconsistent generator fuel budget methodology and the lack of consideration of key assumptions in formulating the contingent-owned/self-sustainment equipment budget:
  - Inconsistent budgeting methodology applied for generator fuel consumption. Eight of 14 missions did not clearly spell out the methodology used to calculate budget estimations as required. The six missions with specific additional notes applied inconsistent budgeting logic and assumptions. For example, while UNMISS, UNAMID, UNOCI and UNMIK used historical data as a budgeting basis, UNMIL used the standard fuel consumption ratio. While UNMIL assumed that all deployed generators ran 24 hours a day, UNMISS lowered this assumption to 12 hours. Only UNMIL took the

- coefficient and generator load into consideration, and missions were applying one or more of the monthly/daily/hourly fuel consumption rates inconsistently over historical periods
- Lack of consideration of "unaccepted factor" in the budget estimation of contingent-owned/self-sustainment equipment. Only specified contingent-owned equipment passing United Nations inspection is eligible for payment. In practice, missions have differing "unaccepted rates", for example, the UNMISS unacceptable rate of contingent-owned/self-sufficient equipment ranged from zero to 41 per cent. However, this rate is absent in the current budget, which means that budget assumes that all contingent-owned/self-sustainment equipment will pass inspection and be accepted by the United Nations. This is unlikely and will result in budget overestimation
- 65. The Department of Field Support acknowledged the need for specific guidance on how missions estimate fuel quantity requirements, and indicated that it would instruct all existing missions to use historical data and new missions to use fuel calculators with a load factor between 60 and 75 per cent in volume estimation, depending on the state of the generators. Management also informed us that non-deployment/unserviceable factors applied to self-sustainment equipment budgets are an integral part of the new modified costing sheet templates for the 2014/15 budget.

# Mission specific weaknesses

- 66. Although not widespread, a number of mission-specific weaknesses indicated scope for improved budget formulation:
- (a) Insufficient consideration of existing or foreseeable factors. Two UNISFA helicopters (budget of \$5.55 million) were not deployed because the landing zone was not ready for use in 2012/13. In our view the construction delay should have been foreseen given local procurement lead times and the impact of the rainy season. In addition, UNISFA qualifies for free airport charges, landing fees and other charges under the agreement signed with the relevant governments effective from 1 October 2012, but this was not considered when formulating the budget of 2013/14. Expenditure on air charges in the financial years 2011/12 and 2012/13 was only \$9,601 and \$58,994, respectively, but airport charges in the financial year 2013/14 were budgeted at \$2.65 million. There is no evidence that the contractual arrangement or the actual expenditures of prior periods were properly considered in the budget formulation;
- (b) Inconsistent application of budget assumptions. The delayed deployment factor, a key budget assumption of contingent-owned/self-sustainment equipment, was inconsistently applied in some missions. For example, MONUSCO applied a zero rate of delayed deployment factor for military contingents and formed police units in the contingent-owned/self-sustainment equipment/special equipment budget, but applied rates of 13 per cent and 2 per cent in the personnel cost estimation for military contingents and formed police units, respectively. There was no documented justification for the approach used. The Administration explained that the delayed deployment factor applied to troop strength for the calculation of troop costs may not always be the appropriate factor to be applied to contingent-owned/self-sustainment equipment calculations, because the deployment of troops is not the only factor that impacts expenditures for contingent-owned/self-sustainment

14-20920 37/248

- equipment. In MONUSCO, the provision for contingent-owned/self-sustainment equipment under facilities, communications and special equipment was based on actual average expenditures for three years. The Board considers, however, that the delayed deployment factor should be applied consistently for the sake of transparency and effective review. If other factors impact specific budget items, the Administration needs to fully justify them with new budget assumptions;
- (c) **Inadequate consideration of historical trends**. In the UNAMID budget submission for 2012/13, the amount of \$7.61 million was provided for the deployment of four military contingent units from countries to be determined. However, the four units have never been deployed. Although it was clear that the four units were not to be deployed in 2012/13, a deduction rate of only 25 per cent was applied, resulting in a \$3.85 million overestimation.
- 67. While missions operate in different operational environments, the budget formulation methodology assumptions and key factors should be generally consistent across and within missions, with exceptions well justified and properly documented. The templates for budget estimation could be improved through embedding historical data for key factors as well as other relevant information, facilitating improved budget formulation and reducing the budget preparation and review processes.
- 68. The Board recommends that the Administration review all the identified weaknesses in budget formulation, and develop improved principles and methodologies for each budget item, to assist missions in formulating realistic, consistent and reliable budgets.
- 69. The Administration commented that it had conducted extensive consultations to improve the budget process, such as a joint review by the Department of Peacekeeping Operations, the Department of Field Support and the Office of Programme Planning, Budget and Accounts at Headquarters. However, it reiterates that budgets are formulated 12 months in advance of the budget implementation period based on a number of assumptions and the available information at that time.
- 70. The Board also recommends that the Administration update the current costing sheet templates to embed historical data and other relevant information regarding each budget item.
- 71. The Administration (Office of Programme Planning, Budget and Accounts) commented that inherent weaknesses in Excel do not allow for the inclusion of detailed information for key factors of each budget item and automatic linkage across the workbooks. They consider that this would require a more advanced budgeting tool, and therefore that the Board's recommendation is not currently feasible.

# Headquarters budget review

72. The weaknesses in budget formulation indicate the need for an enhanced budget review process to challenge missions' assumptions and improve the quality and accuracy of budget proposals. An effective review process would ensure that all assumptions are duly considered by missions and contribute to making each mission's budget proposals more realistic.

- 73. It is currently unclear who has accountability for "cleaning" the data errors and identifying inconsistencies in budget submissions. To help minimize data errors and inconsistencies, the reviewing roles and responsibilities across the Department of Peacekeeping Operations, the Department of Field Support and the Office of Programme Planning, Budget and Accounts, and among the Department of Field Support divisions, need to be clearly defined and documented, especially in the context of the joint review as initiated in the 2014/15 budget cycle. There is also a need to establish a standard budget review process to facilitate a consistent approach by budget review officers.
- 74. The Board recommends that the Administration develop a comprehensive and standardized budget review process detailing the review methodology and clarifying the information missions need to submit and the respective roles and accountabilities of the Department of Peacekeeping Operations, the Office of Programme Planning, Budget and Accounts and the Department of Field Support in budget review.
- 75. The Department of Field Support stated that improvements in the budget review process were ongoing and significant results had been achieved within the Department of Peacekeeping Operations, the Department of Field Support and the Office of Programme Planning, Budget and Accounts. During the past year, those entities had clarified their responsibilities in the budget process. The review process had now been enhanced with the joint review by the three entities.
- 76. The Office of Programme Planning, Budget and Accounts commented that, while it recognized the importance of improving the existing peacekeeping budget process, the initial formulation of peacekeeping budget requirements remained the responsibility of heads of missions and the Under-Secretaries-General for Peacekeeping Operations and Field Support. The Controller is responsible for ensuring the sound financial management of all resources made available to the Organization and their effective and efficient use.

# Mission budget review

- 77. Generally there are two levels of review of budget estimations at mission level: one by the budget section and the other by a budget steering committee. In practice, owing to the lack of resources and expertise in the budget section to deal with certain technical areas, the review of budget submissions was limited. Members of the budget steering committee were usually senior mission managers, often preoccupied with other key mission priorities, who could not perform in-depth reviews of the budget. Missions (for example, UNAMID) acknowledged the need for a second layer of review between the budget section and the budget steering committee, and UNAMID agreed that, with effect from October 2013, a budget sub-steering committee consisting of both substantive pillars and support components would be appointed to review budget submissions and the results-based budgeting framework.
- 78. The Board recommends that the Administration consider the establishment of sub-steering committees at all missions to conduct an in-depth and comprehensive review of resource estimates to enable more effective decision-making by the budget steering committees.

14-20920 **39/248** 

Frequent and widespread budget redeployments

- 79. Missions' budgets are presented under three groups: group I, military personnel and police personnel; group II, civilian personnel; and group III, operational costs. Each group is further broken down into class and object codes. Missions are allowed to redeploy funds between groups, classes and object codes within their delegated authority. An extant Controller memorandum (28 June 2002) requires missions to obtain approval from the Director of the Peacekeeping Financing Division of the Office of Programme Planning, Budget and Accounts for redeployments between groups, but provides the chief administrative officer of the mission with authority to approve redeployments within classes or object codes.
- 80. While it is recognized that changing operational requirements require a level of budget flexibility, the high values and frequency of budget redeployments between groups and classes observed in 2012/13, as well as overexpenditures incurred without prior approval, indicate a continuing weakness in budget formulation and corporate oversight of budget execution:
  - Total redeployments between groups for 2012/13 of \$106 million (\$103 million in 2010/11). Six missions redeployed funds of over \$10 million between groups (with an average group redeployment rate of 5 per cent). Five missions had a group redeployment rate (percentage of redeployment to the original distribution for that group) of more than 7 per cent (with the highest at 15 per cent).
  - Widespread and high value redeployments between classes. For example, at UNDOF, UNMIT, UNSOA and UNISFA, in many classes redeployment exceeded 20 per cent of the initial allotment (and in each case represented between 53 and 85 per cent of the total number of the class). Overall, 33 per cent of classes had redeployments of over 20 per cent of the initial 2012/13 allotment (compared to 25 per cent in 2010/11)
- 81. We also noted cases of budget overruns without prior approval. For example, at UNAMID there was no approval by the Director of Mission Support for four budget line items where expenditure exceeded appropriation. The level of unapproved overexpenditure reached \$34.43 million in total. The Department of Field Support informed us that this was an exceptional case and the situation had been corrected.
- 82. The Board recommends that the Administration strengthen its monitoring of the status of the allotment of missions and ensure that proper approval is obtained before redeployments are made between groups and classes.
- 83. The Administration (Office of Programme Planning, Budget and Accounts) stated that the high level of redeployments between groups and classes is explained by missions' volatile operational environment and significant changes in mandates. The Board also considers managerial deficiencies to be an important contributing factor. The Administration stated that it would continue its efforts to monitor fund utilization during budget implementation, and that Umoja deployment would provide greater visibility of redeployments and facilitate improved managerial oversight.

Redeployment requested by Headquarters to cover unbudgeted costs

- 84. On 5 October 2013, the Department of Field Support requested all missions to redeploy funds totalling \$15 million from the field cost centres to the Department's Information and Communications Technology Division, to cover non-budgeted costs for IPSAS and Umoja implementation. The Administration explained that Umoja requires significant change management across the entire Organization, and that not all requirements were known at the time of budget formulation. It was determined that the best approach was to fund Umoja indirect activities through the reallocation of funding. In addition, redeployments across groups were used to meet immediate operational requirements that could not be delayed or postponed, such as exigencies not pertaining to other roll-out costs of IPSAS and Umoja. The Board, however, considers that the IPSAS and Umoja project requirements should have been known before the 2012/13 budget formulation and incorporated into mission and Headquarters budgets, rather than relying on subsequent redeployments.
- 85. The Administration agreed with the Board's recommendation that costs for key cross-mission projects be adequately discussed and considered at the budget formulation stage and budgeted formally and from the outset, rather than through redeployment.
- 86. The Administration commented that in November 2013, Umoja costs for the 2014/15 financial year had been communicated to all missions so that requirements could be included in future budgets.

## 8. Human resources management

87. There have been improvements in certain aspects of human resources management in response to our previous concerns. Over 900 posts have been abolished, the vacancy rate reduced and the average time to recruit reduced from 13 to 6 months. More recently, management has been conducting a review of civilian staffing. While acknowledging the progress made, we have identified further opportunities for improvement.

# Deployment of civilian staff

- 88. Civilian staff primarily provide administrative and logistical support and deliver missions' civil mandates for local populations and communities. Staff deployment is in principle driven by mission mandates and differs across sites. At the larger missions we note that in many team locations the geographical deployment of civilian staff is not balanced or mandate-oriented. For example, in UNAMID, 4,249 civilian staff members (95 per cent) were deployed in the Mission's headquarters and five sector centres, while only 196 civilian staff (4.4 per cent) were deployed in 33 team sites. In contrast, 60 per cent of uniformed forces are deployed in team sites. A similar situation exists in UNMISS and UNMIL, where the percentage of civilian staff at team sites (4 per cent and 15 per cent, respectively), is much lower than the respective percentage of uniformed forces.
- 89. Overall we conclude that the link between delivering a mission's mandate, operational requirements and geographical deployment is insufficiently robust. We also found that there are no criteria, targeted indicators or regular monitoring in the results-based budgeting documents, HR Insight, human resources management

14-20920 41/248

scorecards or senior management compacts (or other current human resources management tools) to assess staff geographical deployment.

- 90. The Board recommends that the Administration review how it might: (a) strengthen the linkage between mandate and staff deployment; and (b) reinforce management accountability by importing a deployment indicator into the human resources management assessment system.
- 91. The Department of Field Support stated that it would consider the inclusion of an indicator that tracks staff deployment and geographic distribution within field missions' area of responsibility, within the human resources management scorecard framework or in the monthly field staffing statistics published by the Department.

# National staff recruitment

- 92. There is no mission-wide standard operating procedure or overall policy on the recruitment of national staff. In our view this has weakened recruitment practices and potentially led to poor value for money. For example, insufficient checks were made on the educational background of recruits in UNMISS and UNISFA. In UNMISS, one national staff member worked as a Food Service Assistant for the head of the mission, but had been recruited as a driver; in that case there was no relevant recruitment documentation. More generally we noted that it is common for interview panel members to have no training or experience in conducting competency-based interviews using the United Nations competency framework.
- 93. The Board recommends that the Department of Field Support and the Office of Human Resources Management develop a national staff recruitment standard operating procedure and establish how they will monitor and enforce mission compliance.

# Evaluation and accountability

- 94. In principle the performance management and development system should promote communication between staff members and supervisors on the goals and key results to be achieved and the success criteria by which individual performance will be assessed; promote continuous learning; recognize successful performance; and address performance shortcomings. We identified a number of examples where the system is not being used as intended:
  - We have previously noted low rates of completed performance appraisals in peacekeeping missions. While progress has been made in some missions, a high number of staff were still without completed progress appraisals at the time of audit: UNDOF (43 per cent), UNIFIL (50 per cent), MINURSO (28 per cent), UNMISS (29 per cent) and UNMIL (14 per cent)
  - In UNOCI, three international and seven national staff members who did not complete their appraisal in 2011/12 were subsequently awarded an incremental step increase in pay in 2012/13
  - We note that in MONUSCO, only 10 per cent of the staff had completed performance workplans, resulting in a lack of mutually agreed criteria to assess performance
  - The role of the mission-level Joint Monitoring Group is to monitor the performance appraisal process. We noted that in UNMISS, the Joint Monitoring

- Group had not met since being formed, nor had it submitted a report to the Global Joint Monitoring Group. The Joint Monitoring Group was also not operating as envisaged in MONUSCO and MINURSO
- 95. We are concerned that performance management processes are still not fully embedded in some missions, weakening the link between personal accountability, performance outcomes and reward and recognition.
- 96. The Board recommends that the Administration: (a) continue to monitor and expedite the appraisal of staff in all missions; and (b) strengthen the linkage between performance in appraisals, accountability for delivery and reward and recognition.
- 97. The Department of Field Support commented that it was committed to monitoring performance appraisals and had circulated guidance to missions to complete performance evaluations in a timely manner. A performance management indicator (100 per cent end-of-year compliance by 30 June, every year) has been added to the head of department/mission compacts for 2014 onwards. As at 6 January 2014, the e-performance document completion rates of the six missions had increased to above 80 per cent.

# Disciplinary mechanism

- 98. The current personnel disciplinary system involves the Conduct and Discipline Unit at Headquarters, Conduct and Discipline Teams at missions, the Investigations Division of the Office of Internal Oversight Services, boards of inquiry and missions' security units. In our view the current process of disciplinary cases is lengthy, affecting missions' operations, and also costly.
- 99. As at October 2013, 2,167 of 8,570 allegations remained open, pending completion of an investigation or of follow-up actions that need to be taken, mainly by Member States of the Office of Human Resources Management, with some 960 cases open for over three years (see table II.2).

Table II.2

Ageing analysis of pending allegation cases as at October 2013

			Six months One to to one year two years		Over three years	Total
Number of pending cases	164	218	416	409	960	2 167
Percentage	8	10	19	19	44	100

100. From further review of the current status of investigations we note that from 2009 to 2013, the Investigations Division of the Office of Internal Oversight Services conducted investigations in 551 peacekeeping operations cases, with an average completion period of 18 months and the longest having been pending for 66 months. As at 31 December 2013, 105 peacekeeping investigations were pending, with an average age of 15 months and the longest having been pending for 54 months.

101. In addition, there is a need to further clarify what would constitute "exceptional circumstances" to warrant placement on "administrative leave without pay" as opposed to "administrative leave with pay". From January 2010 to

14-20920 **43/248** 

September 2013, 27 staff members under investigation in missions were placed on administrative leave with pay, while 6 staff members were on administrative leave without pay.

102. The Administration explained that to enhance the efficiency of investigations mission, Conduct and Discipline Teams have completed a quality assurance exercise designed to identify and address pending category I (more serious) cases. This has resulted in the closing of several cases. The Conduct and Discipline Teams are currently undertaking another quality assurance exercise, this time for all categories of allegations, which the Administration expects will result in the closing of additional cases that have been pending for over one year. We note that quality assurance exercises will now be conducted on an annual basis. Efforts are also under way to revise procedures followed at the investigation and disciplinary stages. The issue of whether staff are placed on administrative leave with pay or without pay will be considered as part of the revision of the administrative instruction on disciplinary measures and procedures (ST/AI/371 and Amend.1). Furthermore, the Administration commented that it would introduce indicators of performance for the timely management of open cases, and missions would be required to report each month on compliance with the indicators. The Board will follow up on those issues in the next audit.

# 9. Vehicle fleet management

103. The total value of vehicles owned by peacekeeping missions amounted to \$246 million as at 30 June 2013 (11 per cent of total non-expendable property), of which 73 per cent (\$179 million) represented general-purpose utility vehicles.

Vehicle entitlements and utilization

104. According to the Standard Cost and Ratio Manual, light passenger vehicle entitlements are calculated by applying various standard ratios to the staffing table. The Board noted, as in previous audits, that light passenger vehicles were above the specified entitlements at UNAMID, UNMISS, MINURSO and UNDOF. We also noted low vehicle usage in UNMISS and UNOCI, indicating ongoing issues in how entitlements are calculated and enforced.

105. There is also no formal policy regarding distribution of vehicles for staff deployed at different duty locations, such as in sector centres or team sites. Extant guidance stipulates that United Nations vehicles are issued to the personnel for custody and accountability purposes only, and should be regarded as group or shared resources, but there is no appropriate formal provision or measure to prevent potential exclusive use. A centralized utilization and dispatch mechanism would help to minimize casual and unnecessary use of vehicles. Additionally, although responsibility for vehicle allocation rests with missions' vehicle establishment committees, Headquarters could establish more explicit and specific criteria and monitor their implementation to enforce more efficient vehicle usage.

106. The Administration informed us that it was drafting a new surface transport manual, in which the related chapters on assignment of vehicles and transportation to and from work would be revised and supplemented.

107. The Board recommends that the Administration: (a) take into account identified factors such as the mission transport area when revising the transport

manual; and (b) in line with the new regulations, require missions to conduct a survey to determine their specific operational requirements for vehicles and how they will optimize vehicle distribution accordingly.

# 10. Air operation management

108. The approved budget for air transportation in 2012/13 amounted to \$838 million (11 per cent of the total budget). Spare capacity in flight hours is defined as the number of budgeted flight hours not utilized, which in this period amounted to 14,953 hours or 13 per cent of the total budgeted flight hours. Analysis of operational data on the utilization of air resources revealed the following concerns:

- (a) Our sample of 14 fixed-wing aircraft deployed across five missions showed spare capacity of 3,860 hours (29 per cent).
- (b) There were specific examples of low usage against budgeted hours of rotary-wing aircraft, for example, 959 unused flight hours (82 per cent of budgeted flight hours) for 3 MI-24 (contract No. LOA 2011-027) deployed at UNMIL; and 833 unused flight hours (46 per cent of budgeted flight hours) for 4 Bell UH-IH Huey deployed at MINUSTAH (contract No. LOA 2012-31);
- (c) UNAMID and UNISFA showed annual average passenger capacity and payload utilization rates of approximately 50 per cent. The utilization rates of 22 MI-8MTV deployed at UNAMID were only 42 per cent for capacity and 37 per cent for payload.
- 109. While acknowledging that there can be volatility in operational needs the Board considers that the extent of underutilization of budgeted hours and other indicators demonstrates a weak link between planning assumptions, operational requirements and the flexibility built into existing contracting and budgeting arrangements. There appears scope for significant efficiency gains to be made through improved planning and/or consolidation of contracted air resources. To achieve this goal, an effective system of operational planning and performance review is required. We noted that Strategic Air Operations Centre had developed a standardized methodology and prepared an annual performance report for the Lear jets operating in UNAMID and UNOCI (and in the United Nations Assistance Mission in Afghanistan and the United Nations Office for West Africa) during 2011/12. The Department of Field Support Air Transport Section also agreed on the need for an improved performance evaluation tool to enable missions to monitor and operate air assets as efficiently as possible. The tool was being developed, but is not yet completed.
- 110. The Board recommends that the Administration strengthen aviation management by improving the link between planning assumptions, operational requirements and contractual/budgeting processes based on the development of an effective performance measurement framework.
- 111. While commenting that aircraft such as military helicopters and their reserve capacity was essential, the Administration stated that the implementation of the aviation information management system could address the monitoring of air resources utilization. The system is being piloted in MONUSCO, UNMISS and UNISFA through January 2014. Full roll-out to all missions is scheduled to take place between February and April 2014. In addition to supporting air operations planning, the consistent capture of high volume data will establish meaningful

14-20920 45/248

baseline data for benchmark and key performance indicator analysis. The system is thus an essential phase in the development and implementation of a comprehensive aviation performance management framework.

# 11. Fuel management

112. Effective fuel management requires the maintenance of sufficient fuel reserves to guarantee continuous operation of equipment/vehicles, and robust monitoring of fuel consumption to achieve cost-effective fuel use and prevent or detect fuel theft or frauds.

# Strategic fuel reserves

- 113. The Board found that all missions, with the exception of UNDOF and UNOCI, had established strategic fuel reserves or local reserves. The lack of a strategic fuel reserve in UNDOF and UNOCI introduces a risk to operational readiness should the situation suddenly change.
- 114. The Board recommends that UNDOF and UNOCI establish strategic fuel reserve as soon as possible to support the mission mandate.
- 115. The Department of Field Support commented that UNOCI had initiated action to establish a strategic fuel reserve in the mission area, but due to local circumstances, UNDOF could only establish the fuel reserve in certain areas.

Control over fuel under the turnkey contract model

- 116. The Board noted that 9 of 16 missions were completely or partially supplied with fuel under the turnkey contract model. We observed the following issues:
- (a) Only 3 of 10 sampled missions used the electronic fuel management system to monitor daily fuel consumption and respond to any abnormal trends in a timely manner;
- (b) In UNISFA, the fuel consumption of 41 vehicles (mostly trucks) was double the average fixed by the contractor (50 litres per 100 kilometres versus 25 to 29 litres per 100 kilometres);
- (c) In MONUSCO, there was no documented evidence of technical compliance and monitoring, introducing a risk that management might not detect fuel misuse;
- (d) In UNOCI, there was no evidence that the electro-mechanical units and fuel units at the east and west sectors had provided monthly generator fuel consumption and performance analysis to support mission control and monitoring of fuel use.
- 117. The Board recommends that the Administration enhance the effectiveness of monitoring of fuel consumption through trend analysis, systematic reporting of abnormal consumption, prompt corrective and disciplinary action against suspected frauds, and the promotion of monitoring tools such as the electronic fuel management system.
- 118. The Department of Field Support commented that it planned to implement the electronic fuel management system in another three missions before 30 June 2014.

Weakness in fraud prevention in fuel management

- 119. The Board noted weakness in fuel fraud and theft prevention in field missions:
- (a) In UNISFA, one national staff member was found stealing fuel from a United Nations vehicle;
- (b) In UNMIT, a United Nations Volunteer and a national staff member had been signing fuel dockets from a contractor in exchange for cash without filling the generator tanks, leading to a loss of 85,570 litres of diesel valued at \$86,639;
- (c) In UNMIL, 43,671 litres of diesel for generators, vehicles and contingents' equipment, with a total value of \$41,170, was found to have been stolen.
- 120. We also noted broader weaknesses in the control and fraud prevention environment:
- (a) Five missions had not finalized any standard operating procedure for petroleum, oil and lubricants misappropriation and fraud prevention;
  - (b) Six missions did not yet have a fraud prevention officer;
- (c) The Fuel Operations Unit at Headquarters has not yet developed specific policies regarding fraud prevention;
- (d) There is no mechanism to coordinate between the supply chain and fuelrelated sections at mission level.
- 121. The Board recommends that the Administration enhance the role of the Fuel Operation Unit in fuel fraud prevention.
- 122. The Board also recommends that the Administration encourage the Fuel Working Group to start communication activities as soon as possible, and establish a similar coordination mechanism within fuel related units at missions.
- 123. The Administration agreed with the Board's recommendations and committed itself to enhancing control over fuel consumption by (a) providing enhanced fuel monitoring tools; (b) recommending adequate staffing for local fuel units; (c) advising missions to pursue thorough investigations of abnormal fuel consumption levels and encouraging missions to report fraud cases and to take prompt corrective action; and (d) amending the Fuel Operations Manual to empower and provide adequate resources to the Fuel Operations Unit of the Department of Field Support to enhance its fuel fraud prevention role. In addition, missions would be encouraged to set up their own fuel working group.

## 12. Construction project management

- 124. Construction projects in field missions provide the essential accommodation and civil engineering infrastructure to support the accomplishment of mission mandates. The Board previously reported deficiencies in the management of a major accommodation project in UNAMID, and for the financial period in question has extended its review across construction activities in other missions. We noted three broad areas for improvement:
- (a) Significant differences between construction budgets, the acquisition plan and actual implementation. For example, in 2012/13 UNMISS budgeted for

14-20920 **47/248** 

the construction of accommodation for 364 staff across different locations; the acquisition plan reduced the number to 200 and finally only one site in Juba was constructed. In addition, a number of budgeted projects were cancelled in UNMISS; and UNAMID budgeted for six projects in 2012/13, of which none was implemented;

- (b) **Significant delays in projects at missions**. For example, owing to delays in the provision of building materials by UNMISS, only 18 of a planned 50 accommodation projects were finished by the planned completion date of June 2012. At MINURSO a construction project was delayed owing to the expired certification of professional personnel and a lack of equipment;
- (c) Problems in timely and accurate monitoring of field projects by Headquarters. Statistics on the status of major construction projects in headquarters were updated only up to 30 June 2012; and the projects listed were inconsistent with those identified in the reports of the Advisory Committee on Administrative and Budgetary Questions (see A/66/718 and A/67/780).
- 125. While recognizing the challenges inherent in the execution of construction projects in changing operational environments, the Board considers that the deficiencies indicate insufficient preliminary assessments of construction projects, inadequate control over project execution and a need to enhance governance and monitoring by headquarters. In response to recommendations made by the Board and the Advisory Committee on Administrative and Budgetary Questions, the Department of Field Support drafted guidelines for governance of major construction projects in field missions, which require senior management involvement in the oversight and monitoring of major construction projects in field missions.
- 126. The Administration agreed with the Board's recommendation that it: (a) expedite the promulgation of governance guidelines for major construction projects; and (b) obtain timely status reports on projects in missions to facilitate effective project monitoring and intervention.
- 127. The Administration stated that draft guidelines for governance of major construction projects would be finalized during the second quarter of 2014. In addition, UNAMID has developed a multi-year planning process for projects, which now provides the basis for budgeting projects. The Mission has also established a project management group to oversee the whole project cycle, including coordination among the stakeholders and solving project implementation challenges.

# 13. Medical support management

- 128. An effective medical support service in field missions, including the timely provision of sufficient medical supplies, is critical to mission success. The Board noted the following deficiencies in the management of medical supplies in field missions:
- (a) Certifications of pharmaceutical tests or equivalent assurances not being obtained when pharmaceutical drugs were procured from local vendors (UNMIK);
- (b) Delays and non-delivery of items specified in purchase orders (MONUSCO and UNISFA);
  - (c) Drug shortages, including emergency drugs (UNISFA);

- (d) Holdings of large quantities of drugs/consumables recently expired or with a short shelf life (UNAMID);
- (e) Insufficient storage space, with no systematic mechanism to implement a first-in-first-out stock management system (UNMISS).
- 129. While recognizing the challenges in field missions, including weak infrastructure, the Board considers that the deficiencies indicate the need to enhance management of the end-to-end supply chain. Reducing the risk of non-availability of usable medical supplies should be a priority for missions. Key factors to address are improving the visibility of the levels of usable inventory and improving the information on usable inventory to better understand the demand for line items and to improve the accuracy and timing of acquisitions.
- 130. With proper maintenance and regular calibration, some medical equipment can be usefully utilized beyond its shelf life, but only if missions have the capacity to maintain and calibrate equipment to the required standard. This was not the case at UNMISS, which did not have the necessary technical expertise or ability to contract for routine maintenance, had performed no maintenance and had no equipment maintenance plans. Meanwhile, 44 per cent of the medical equipment items at UNMISS had exceeded their life expectancy, but 80 per cent of those items, including vital emergency equipment such as defibrillators, resuscitation kits and electrocardiogram machines, remained in use.
- 131. The Board recommends that the Administration: (a) enhance medical supply management in field missions, including enhanced coordination and cooperation across missions; and (b) evaluate the functionality of equipment that has exceeded its expected life and periodically assess the functionality of all medical equipment to mitigate the potential risks to personnel and overall operational effectiveness.
- 132. The Department of Field Support commented that, while recognizing the need to maintain a 60-day reserve of medicines and consumables to avoid shortages, it would remind the missions to report slow-moving medical supplies to the Department so that arrangements could be made to transfer those supplies to missions where they could be utilized. In addition, all missions will be required to review their medical equipment on a semi-annual basis. The Department of Field Support, in coordination with missions, will review the functional status of medical equipment.

# C. Implementation of the global field support strategy

- 133. The global field support strategy is a significant and complex business transformation for peacekeeping operations and is now in the fourth year of its five-year implementation. It aims to improve the quality and timeliness of delivery of services to field missions while achieving greater efficiency and economies of scale through four pillars: a financial framework; predefined modules and service packages (modularization); service centres; and a human resources framework.
- 134. We previously reported deficiencies in the implementation and management of each main pillar. We note the efforts made by the Administration to address our concerns and the progress that has been made under each of the four pillars, with the key achievements between 1 July 2012 and 21 October 2013 summarized in table II.3 below. We continued to review the management and progress under each

14-20920 **49/248** 

pillar using the audit framework developed in previous audits as shown in annex IV, noting both general and cross-pillar deficiencies and issues, which we present in the first section of this Part of the report; as well as some pillar-specific issues set out in sections 2-6 of Part C.

Table II.3

Progress made under each pillar of global field support strategy as at the time of audit

Pillar	Key activities <sup>a</sup>	Main areas of progress <sup>b</sup>			
Service centres	Reprofiling of UNLB to serve as the Global Service Centre and the establishment of the Regional Service Centre in Entebbe, Uganda to provide support services to missions in the region	The Global Service Centre has deployed 54 mission support team personnel to 21 field missions and offices. The composition of the strategic deployment stocks for 2013 is under review by the cost centres, taking into account the requirements of modularization. The Centre performs transactional tasks and provides technica inputs remotely with embedded staff, eliminating unnecessary exposure to the security threats in the field for UNSMIL, UNOWA and UNOCA			
		The Regional Service Centre continued to provide services to client missions and has commenced client satisfaction surveying to identify priority areas for improvement. To drive further performance improvement, end-to-end service lines have started functioning. Two service lines are in place and 10 are now under development and will be in place by January 2014			
Finance pillar	Modifying mission financing arrangements to expedite the timely deployment of material and human resources to missions and expansion of access to existing financing mechanisms, in support of start-up operations	The standard funding model was refined on the basis of a comprehensive assessment which was undertaken to evaluate whether the objectives of the model had been realized, including lessons from its use in UNMISS during the 2011/12 financial year, which was its first year of operations			
Modularization	Establishing deployment modules to improve the speed and predictability of the deployment of the military, police and civilian components of field missions, particularly in start-up or surge operations	Modular service packages: 13 types of modules in the three camps constructed between April 2011 and February 2013. 7 types of modules were deployed to MINUSMA from June to August 2013. 3 accommodation modules were deployed to UNSMIL in December 2012			
		Supply chain management/right-sourcing: The Global Service Centre and the Logistics Support Division are collaborating on the development of a supply chain management policy, containing the relevant "right-sourcing". A working group is being established by the Division to prepare the draft for submission and approval early in 2014			

Pillar	Key activities <sup>a</sup>	Main areas of progress <sup>b</sup>
Human resources framework	Reinforcing external and internal capacities, including stand-by arrangements with contractors, military support capacities, short-term consultants and individual contractors, and rapidly deployable stand-by capacities	As at 30 June 2013, 13,205 candidates had been rostered. 42 per cent of the roster candidates are serving field staff and 53 per cent are external staff (5 per cent are serving staff at Headquarters and offices away from Headquarters). The number of cases approved during the period from 1 July 2012 to 30 June 2013 was 157. The average time for the Field Central Review Board to approve a case was 25.3 days, down from 35 days as reported in the previous year, and from 68 days prior to that

<sup>&</sup>lt;sup>a</sup> Key activities are based on the report of the Secretary-General on the global field support strategy (A/64/633).

## 1. General and cross-pillar observations

The end-state vision for each pillar of the global field support strategy needs to be clearly defined

135. As the global field support strategy project is to be completed by 1 July 2015, it is critical that the end-state vision be made clear for each pillar so as to enhance accountability and clarify exactly what is to be delivered taking fully into consideration the current implementation of IPSAS and Umoja, both of which will have a significant influence on how well the strategy works in practice. The lack of an end-state vision for each pillar has made it difficult for the Board to assess whether, or to what extent, the envisaged objectives of the project have been achieved.

136. The Administration agreed with the Board's recommendation that it clearly define the end state for each of the global field support strategy pillars, including end-state articulations on functional specialization for service providers, business process improvement and leveraging the benefits associated with Umoja and IPSAS. These should all be clarified in the next annual global field support strategy performance report.

137. The Administration (Department of Field Support) commented that it would ensure that end states were clearly defined in the global field support strategy progress report to be submitted to the General Assembly at its sixty-eighth session.

The implementation plan for the global field support strategy project needs to be revised and updated

138. A global field support strategy implementation plan was developed in May 2013 in response to a previous Board recommendation. The Board considers that some of the key milestones listed could be more specific and that deadlines for certain key milestones need to more realistic. Also, some key milestones should be included in the implementation plan, for example, establishing the statement of work for enabling capacity for modularization. Moreover, arrangements for monitoring the progress towards and achievement of the key milestones need to be established.

14-20920 51/248

<sup>&</sup>lt;sup>b</sup> Main progress as at the time of audit provided to the Board by the Administration.

139. The Administration commented that in September 2013, the ninth Global Field Support Strategy Steering Committee had approved the use of a new programme implementation plan to track, monitor and manage implementation of each pillar of the global field support strategy. The plan became official in November 2013 and provides for monthly reporting to Department of Field Support senior management on the status of implementation activities and for reporting and updating of the plan's status at the meetings of the steering committees of the global field support strategy, the Regional Service Centre and the Global Service Centre, including updated tasking and revisions to any deadlines. The Board will follow up on this issue in the next audit.

The need for a systematic approach for missions implementing global field support strategy tools and principles

- 140. Since the start of the global field support strategy in 2010, there have been six new missions and the significant reconfiguration of three missions. There is further scope to refine the tools and principles of the strategy both during the setup of new missions and beyond. There is currently no organizational approach to implement the working practices of the strategy, which means that any changes to the service delivery model are led by staff in missions. Consequently, several potential tools, such as leveraging non-staff civilian capacity, have not been applied consistently. This will be of particular significance at the end of the five-year programme in 2015, when there will be no central support to missions, placing the envisaged benefits at risk. We note that the Administration plans to:
- (a) Report on implementation of the strategy in new missions in the next global field support strategy progress report (October 2014);
- (b) Conduct an after-action review of application of the strategy in support of the MINUSMA start-up (December 2013);
- (c) Initiate a process to ensure that the Department of Field Support has procedures in place for a more systematic approach to draw on global field support strategy tools and principles in support of faster deployment, greater efficiency and improved quality of field support (March 2014).
- 141. The Administration agreed with the Board's recommendation that it develop a more systematic approach for missions to draw on when implementing global field support strategy tools and principles. This will include a plan on how such tools and principles will be deployed in missions after the five-year project duration.
- 142. The Department of Field Support stated that it would develop guidance for more systematic use of the global field support strategy tools and principles. In addition, the Department will develop a plan to ensure the sustainment of relevant tools beyond 1 July 2015.

## Governance

143. In our previous audit we noted deficiencies in the functioning of the Global Field Support Strategy Steering Committee and Client Board. In accordance with our recommendation, both the Steering Committee and the Client Board have met on a biannual basis. While noting the progress, we consider that coordination and governance require further enhancement:

- The governance of the modularization project needs to function more **robustly.** The successful implementation of the modularization project relies mainly on the efforts of the Global Service Centre, the Logistics Support Division of the Department of Field Support and the Procurement Division. The Administration revised the governance structure of the modularization project, as previously recommended by the Board, to include two project sponsors (Director of the Logistics Support Division and Director of the Global Service Centre). However, the Director of the Global Service Centre had no authority to lead project activities at the Logistics Support Division and the Procurement Division, including the development of the statement of work for enabling capacity. Such revisions in governance have not contributed to ensuring clear accountability for project success, and the whole project is delayed by 18 months. After the Board raised this problem, the Administration revised the governance structure in September 2013 to make the Director of the Global Service Centre the single project sponsor and included the representative of the Procurement Division in the modularization governance. While progress has been made, the Board emphasizes the importance of coordination among the parties involved, and will follow up on the functioning of the revised governance arrangements;
- (b) There is a need to clarify the work scope and authorities of strategic flights between the Strategic Air Operations Centre at the Global Service Centre and the Transport and Movement Integrated Control Centre at the Regional Service Centre. The two entities have a different understanding in this area, which has weakened control and monitoring of "strategic flights".
- 144. The Administration agreed with the Board's recommendation that it: (a) improve coordination across the modularization project, especially between the Global Service Centre, the Logistics Support Division of the Department of Field Support and the Procurement Division; (b) strengthen the functioning of the revised modularization project governance; and (c) clarify the work scope and authorities of strategic flights between the Strategic Air Operations Centre at the Global Service Centre and the Transport and Movement Integrated Control Centre at the Regional Service Centre.

# **Project communication strategy**

145. A key element of any successful business transformation is the communication of objectives and actions to all stakeholders. The Administration developed a strategy in October 2012 to communicate changes, initiatives, progress and benefits relating to the global field support strategy to related parties. While focal points for implementation of the strategy and communication have been designated, there are no clear instructions from Headquarters on the activities required of focal points, and there is insufficient follow-up to determine whether they have sufficiently communicated the information to stakeholders.

146. Similar observations are noted under all pillars of the global field support strategy. For example, at the Regional Service Centre, there is lack of an integrated communication method across different missions, as well as a lack of monitoring of the communication activities undertaken by communication focal points at client missions. In addition, a dedicated communication focal point has not been nominated at the Regional Service Centre to achieve consistent and integrated communications among client missions.

14-20920 53/248

- 147. In early 2013, the Global Field Support Strategy Implementation Coordination Team conducted a survey among military and police. Only 17 per cent of the respondents believed that they were well informed about the strategy's objectives. Further, the Team stated numerous missions had expressed a desire for support from Headquarters in communicating global field support strategy messages to personnel in missions, and that communications materials should be drafted and distributed accordingly.
- 148. The Board recommends that the Administration review and enhance its approach to the communication strategies and approaches being adopted across the global field support strategy initiative, and that concrete actions be taken to address the findings from the surveys undertaken.
- 149. The Board also recommends that the Administration nominate a staff member to be responsible and accountable for the full implementation of the Regional Service Centre communication strategy.
- 150. The Administration agreed with the recommendations, noting that improvements were already under way during the audit period. Several steps have been taken, including (a) updating and expansion of the global field support strategy information on the United Nations Internet web page, (b) development and dissemination of a comprehensive communication toolkit on the global field support strategy, (c) related reform initiatives for managers and staff at Headquarters and missions and (d) establishment of a dedicated web page on field support reform on the United Nations peacekeeping operations Intranet. Moreover, dedicated fact sheets for each of the pillars of the strategy will be developed and a new survey will be conducted in 2014.

## Risk management

- 151. In response to our previous recommendation, the Administration developed the global field support strategy risk management framework in May 2013. The aim was to provide stakeholders with the ability to identify, analyse, evaluate and mitigate risks to the strategic objectives of each of the four pillars of the strategy. The framework takes the goals and strategic objectives of the strategy and "deconstructs" them into supporting activities, which are used to create a series of strategic risk maps illustrating the linkage between the goals, objectives and prerequisite activities of the strategy.
- 152. While acknowledging the positive steps, the Board considers that there is scope for further improvement. The risks need to be defined more specifically; currently they are too generic. We also consider some critical risks to be missing, for example, the risk of delay in development of statements of work for modularization is not included in the risk framework despite its having led to an 18-month delay in the modularization project. An accountable individual needs to be assigned to each risk (ideally the person best able to manage the risk).
- 153. The Administration explained that a new risk register had been developed to address the Board's concerns and the updated register assigned responsibility for mitigation measures. Considering this, the Board does not issue a recommendation but will follow up on this issue in the next audit.

# Performance management

- 154. The Administration developed a performance management framework to measure implementation progress in each of the four pillars of the global field support strategy. The framework includes relevant and strategic key performance indicators identified against each of the pillars' strategic objectives, and operational and transactional key performance indicators to be established and monitored in alignment with the pillars' strategic objectives and the goals of the strategy. The Board noted the following deficiencies in the framework:
- (a) Lack of clarity in the linkage between strategic and operational and transactional key performance indicators;
- (b) Target, baselines and benchmarks are not defined for the strategic indicators, and there is no clarity on baseline data collection and measurement of performance;
- (c) Lack of clarity on the reporting of performance against the key performance indicators. Currently, the reporting periods for the performance of the Global Service Centre, the Regional Service Centre and each pillar against the transactional and operational indicators are different. A consistent and standardized reporting method needs to be established so that the performance of each pillar is regularly reported.
- 155. The Administration agreed with the Board's recommendation that it: (a) establish baselines and targets for the strategic key performance indicators and clarify the methodology to collect the data relating to baselines and actual performance; and (b) clearly define the reporting periods and frequency for key performance indicators.
- 156. The Department of Field Support commented that it had set up performance targets for 2015 and assigned responsibility for measurement of individual key performance indicators.

Insufficient and incomplete reporting of some performance

- 157. We noted insufficient performance reporting against the established key performance indicators and incomplete reporting of the performance of certain functions at the Regional Service Centre. For example, performance against all the key performance indicators for check in/out, the Transport and Movement Integrated Control Centre and education grant are not reported; and performance against certain key performance indicators for human resources management, finance and the Regional Training and Conference Centre are not reported either. Meanwhile, some reporting against key performance indicators is misleading to the report users. For instance, in the current monthly report on claims processing, only the performance against those requests that had been processed was reported, but requests still pending were excluded, preventing report users from having a holistic view of the Centre's performance. Details are shown in annex V to the present report.
- 158. The Administration agreed with the Board's recommendation that it refine the reporting of its performance against the established key performance indicators at the Regional Service Centre to ensure that performance is reported in a more detailed and comprehensive manner.

14-20920 55/248

159. The Administration commented that the Regional Service Centre was continuously fine-tuning its reporting to better reflect its performance. All key performance indicators will be revised once the new service delivery model is in place and processes are reengineered. Furthermore, the Regional Service Centre is now co-locating the Field Support Suite reporting team currently present in Entebbe with the Quality Assurance Unit. It is anticipated that this will further improve the Centre's reporting functions.

## **Benefits management**

- 160. A typical cause of project failure is when organizations place too strong a focus on technical delivery without clear and effective management of the benefits the project is intended to deliver. The Board previously reported on deficiencies in benefits management and reporting, and followed up on these issues.
- (a) The benefits management strategy for the whole global field support strategy project is yet to be developed. We noted that the Regional Service Centre had developed a benefits management strategy and consider that this approach could be applied across other pillars to facilitate the development of a holistic benefits management strategy for the project;
- (b) There is a need to report the cost savings and benefits, either direct or indirect, and qualitative or quantitative, in a consolidated manner against the original objectives of the global field support strategy. This is not yet being done, nor has a standardized methodology been established to calculate savings. For example, the Board continued to note that the methodology for calculating the savings of the Transport and Movement Integrated Control Centre at the Regional Service Centre had not been developed and the supporting documents were not available for our review. For the 2011/12 financial year, a total savings of \$27.2 million (\$61.3 million for the period from January 2010 to June 2011) was reported to have been realized. However, the Administration could not provide the Board with evidence and supporting documents to show how these savings were calculated and how they were linked to the activities of the Control Centre.
- c) The costs of the global field support strategy project were not separately identified and properly recorded. A key objective of the strategy is to provide services to field missions in a more responsive, efficient and cost-effective manner. To evaluate whether this is achieved, it is important to establish baseline costs of the services before the strategy is implemented, forecast costs under proposed options for redesign and then monitor costs under the new arrangements. We continued to note that there is no forecast of costs that may be incurred by the implementation of the strategy and no cost capturing and reporting mechanism to collect and report actual costs. All costs are absorbed into the current peacekeeping budgets.
- 161. The Board reiterates its previous recommendation that the Administration: (a) develop a benefits management strategy for the global field support strategy; (b) report the cost savings and benefits, either direct or indirect, qualitative or quantitative, in a consolidated manner against the original objectives of the global field support strategy; and (c) ensure that a standardized methodology is developed to calculate and fully substantiate all the savings.

56/248

162. The Administration commented that it was developing a new benefit, savings and costs reporting methodology that would address the Board's concerns in this regard. Moreover, the revised reporting approach will be laid out in the fourth annual global field support strategy progress report and the overview report on the financing of United Nations peacekeeping operations. It includes direct, indirect, qualitative and quantitative factors, and is consolidated against the objectives of the strategy.

#### 2. Service centres

163. The new global field support strategy service delivery model involves a fundamental shift in the existing division of labour and a relocation of functions to improve responsiveness and better address the needs of field missions. Under this model, the Secretariat continues to set strategic direction, exercise oversight and take policy decisions, while the global and regional service centres take over the majority of operational and transactional functions. The mission support component of field operations is thereby reduced, with only location-dependent activities performed in specific mission locations.

164. To implement such a proposal, 23 posts were transferred to the Global Service Centre in 2012/13 from the Department of Field Support. To consolidate administrative and support functions for geographically grouped field missions, and to achieve scale economies and other efficiencies, 160 posts were approved to be transferred from client missions to the Regional Service Centre in 2012/13 and 113 posts in 2013/14.

Planning and arrangements for the transfer of functions

165. During the 2012/13 Global Service Centre audit, the Board continued to note that the working procedures, policies or standard operation procedures, performance baselines and indicators for those functions transferred to the Centre were insufficiently established. Additionally, insufficient arrangements had been made to secure business continuity between the full establishment of the Global Service Centre and transfer of the functions. This had resulted in: (a) unclear roles and responsibilities between Headquarters and the Global Service Centre in areas such as contract management, construction project monitoring and budget review; and (b) the transferred function of acquisition planning, consolidation and review not being properly performed from July 2012 to May 2013.

166. Similarly, the Board noted that, owing to insufficient planning and coordination between the Regional Service Centre and client missions, the function of internal staff recruitment was transferred to the Centre but later returned to client missions, wasting time and resources and negatively impacting the delivery of this function.

167. The Board emphasizes the recommendation made previously (see A/67/5 (Vol. II), chap. II, para. 202) that the Administration establish comprehensive and effective planning arrangements for the transfer of functions.

Service delivery in the Regional Service Centre

168. A client survey was conducted in July 2013 on the service delivered by the Regional Service Centre. The results showed that the overall satisfaction score was 17 per cent on average while the target for client satisfaction was above 80 per cent.

14-20920 57/248

Given that the objective of moving human resources and finance services to the Centre is to provide high-quality, timely standardized and streamlined service to the field, it is worrying to see the low service quality ratings and the level of complaints from field staff, in particular those relating to claims processing, staff services and ticket booking. For example, according to the status of electronic F10 claims pending as at 7 August 2013, the total of pending electronic F10 claims reached 4,351. Considering that the actual maximum processing capacity of the Claims Unit is 489 claims per month (based on the 2012/13 statistics), the Claims Unit may need nearly nine months to clear the pending claims.

169. The Regional Service Centre explained that it would shift from the current function-based service delivery to service line-based service delivery.<sup>3</sup> In this regard, it recognizes that clarity and proper arrangements are yet to be achieved in terms of the governance and reporting lines of the service line; the organizational structure of the Centre following the shift; the roles and responsibilities of the human resources and finance chiefs; the accountability framework, including the compliance framework and the quality management system; defined service line manager skill sets; implementation plans for the service lines as well as sufficient project management (including communication strategy, risk management and benefits management); and capacity-building plans for staff working in the service lines.

170. The Board recommends that the Administration sufficiently plan all arrangements before shifting from a function- to a service line-based service delivery model, and address the shortcomings in the Regional Service Centre's service delivery quality.

171. The Department of Field Support commented that it had provided strategic direction to the Regional Service Centre and client missions in the transfer of functions, and engaged the Centre to ensure that its structures were aligned with organizational objectives to achieve maximum efficiency. An implementation plan for the roll-out of the new service delivery model has been developed and is being carried out with the expectation that new service lines will be co-located during the first quarter of 2014. The re-engineering of processes within the service lines is planned to take place between the first and the third quarters of 2014.

# Education grant processing needs further consolidation

172. Education grant processing is currently being performed in two geographical locations, at the Global Service Centre and the Regional Service Centre, which has led to two different processes being followed for African and non-African missions and significant workload variance between the two centres. Currently, the Regional Service Centre processes 6,200 claims per year from 15 African missions (including peacekeeping missions and political missions), or roughly 70 per cent of all claims. The Global Service Centre is responsible for processing about 2,500 claims per year. The Board considers that education grant claims processing is not location-

<sup>&</sup>lt;sup>3</sup> The service line-based service delivery model is more customer-oriented, aimed at grouping into one service line the services which were originally provided by different sections. By moving to the service line-based service delivery model, the Centre intends to break the functional silos (such as human resources, finance), perceived as the root cause of the Centre's unsatisfactory service delivery, by streamlining working procedures, reducing process lead times and establishing clear process ownership and accountability.

dependent and could and should be consolidated so that grant processing can be standardized and further streamlined.

- 173. The Administration agreed with the Board's recommendation that it consolidate education grant processing functions being performed at the Global Service Centre and the Regional Service Centre to facilitate consistent working processes and improved education grant service delivery.
- 174. The Administration stated that its 2014/15 budget proposals provided for the education grant function for field missions to be consolidated at the Regional Service Centre as a pilot initiative. This proposal to establish a global administrative function in the Regional Service Centre presents an opportunity for the Secretariat to test the concept in practice. The launch of Umoja Extension 1 for peacekeeping operations in 2014 is another important driver for this approach.

Civilian pre-deployment training not being performed at the Regional Service Centre

- 175. The Board noted that the civilian pre-deployment training was still performed at UNLB. No plan has been made to transfer the training to the Regional Service Centre, though the transfer was planned in 2009 with envisaged savings of \$3.34 million. While the Regional Service Centre believes that it is sufficiently prepared to take over the function, an evaluation team from the Policy, Evaluation and Training Division of the Department of Peacekeeping Operations, which conducted an evaluation of civilian pre-deployment training from May to July 2013, recommended that the training be subject to a wider review before any such transfer.
- 176. The Board recommends that the Administration conduct a wider review and present a business case on whether the Regional Service Centre is the optimal location to take over civilian pre-deployment training, and develop a comprehensive implementation plan for the transfer if considered viable.
- 177. The Administration is currently preparing the terms of reference of a comprehensive review of pre-deployment training for civilian staff.

# Optimizing the use of air resources

- 178. The Transport and Movement Integrated Control Centre at the Regional Service Centre was established to consolidate and optimize the air resources in the African region. Currently, two aircraft are within the tasking authority of the Control Centre. The utilization of the aircraft was lower than the target. In addition, the Board noted that the Control Centre and MONUSCO could work in a more coordinated manner to improve the utilization of aircraft flying the same routes between Kisangani, Kinshasa and Entebbe.
- 179. The Board recommends that the Administration analyse the performance of aircraft under the tasking authority of the Transport and Movement Integrated Control Centre.
- 180. The Board also recommends that the Transport and Movement Integrated Control Centre review and refine, in collaboration with client missions, its integrated regional flight schedule on a regular basis, aiming for optimized regional air transportation through integrated planning and execution based on aggregated demand.

14-20920 59/248

181. The Administration commented that, while it recognized scope for further optimization of air resources, the analysis of aircraft utilization under the Control Centre had been carried out since 1 July 2013 and reported in the monthly reports of the Regional Service Centre.

# 3. Finance pillar

- 182. The financial pillar of the global field support strategy aims to strengthen the ability of the Organization to deploy rapidly in challenging circumstances by expediting access to funding while improving financial management through greater budgetary discipline, delivering an increased capacity to focus on critical start-up activities and strengthened operational integration and accountability.
- 183. There are two key activities of the financial pillar: (a) the expansion of access to existing financing mechanisms, strategic deployment stocks and the peacekeeping reserve fund; and (b) the standardized funding model to streamline the budget process and enable staff in new missions to focus on operational planning and execution, rather than on detailed funding development, and facilitate a standardized approach and closer alignment between approved funding and actual expenditure.
- 184. We previously noted that the global field support strategy contributed to the ability of UNMISS to quickly access funds and achieve a rapid mission start-up. In May 2012, \$83.7 million was approved for the period from 25 April to 30 June 2013 from the peacekeeping reserve fund for the start-up of MINUSMA. The General Assembly invited the Secretary-General to prepare the budget for MINUSMA for the period from 1 July 2013 to 30 June 2014 on the basis of the revised standardized funding model, taking into account lessons learned at UNMISS, and requested the Secretary-General to present a detailed analysis of the application of the model in the first performance report for the Mission.
- 185. The Board previously noted deficiencies in the budgetary assumptions and methodology applied in the standardized funding model and in the application of the model to the UNMISS 2011/12 start-up. The Department of Field Support revised the model, as requested by the General Assembly, to provide greater flexibility and responsiveness to key resourcing drivers, addressing 11 of the 12 deficiencies raised by the Board. The model now allows for the incorporation of specific mission planning information, such as, but not limited to, the actual number and configuration of mandated uniformed personnel, the availability of assets from other missions that are drawing down, the actual number and configuration of aircraft and mandated programmatic activities such as mine action and disarmament, demobilization and reintegration.
- 186. We noted the revision made in relation to the civilian staffing configuration. The Field Budget and Finance Division of the Department of Field Support confirmed that, since the proposed staffing table needed to be submitted with the budget proposal, the detailed proposed staffing would be entered into the model to ensure that resources requirements were reasonably estimated. This is a positive development towards making the all-important forecast of the first-year deployment as realistic as possible. Despite the revisions to the model, we noted two deficiencies:
- (a) Unrealistic projections of aircraft numbers. The number of aircraft remains at the same scale under all of the profiles in each scenario in the revised

model. The Administration explained that, though the number of aircraft under two scenarios remained the same, the funding in the model for aircraft deployment was determined by field conditions. We consider, however, that the logistical environment of a mission is just one of many factors that will influence actual aircraft requirements and deployment; others include the mission mandate, the numbers of troops and staff, the number of mission locations and the other means of available transportation. For example, for MINUSMA, 27 aircraft for 18,600 hours were approved, while for the initial funding period (2013/14 financial year), 13 aircraft for 9,400 hours were proposed. If scenario II had been applied, it would have led to a difference of 7 aircraft and 9,800 hours, or a budget variance of \$56.3 million between the proposed budget based on the actual fleet configuration and that indicated in the model;

- (b) The resource management steering committee is yet to be established in MINUSMA. This is inconsistent with both the Board's previous recommendation and the lessons learned from the application of the model in UNMISS. Such a committee (or a similar mechanism) needs to be established to improve stewardship over the resources entrusted to the mission and provide greater assurance that they are properly utilized in the identified priority areas within the mandate.
- 187. The Board recommends that the Administration: (a) base funding for staffing costs on the staffing table actually being proposed if available at the time of submitting the standardized funding model budget (as in the case of MINUSMA); and (b) improve the estimation model for aircraft numbers in the first year of operation.
- 188. The Administration agreed with the Board's recommendation that it establish a resource management committee (or similar mechanism) in MINUSMA to improve resource stewardship.

# 4. Modularization

189. Modularization is designed to improve missions' capacity for rapid deployment using a range of individual basic modules (such as security, accommodation or power generation). A combination of the modules, packaged together and delivered by an enabling capacity, results in a service package to establish a mission's infrastructure.<sup>4</sup> At the end of June 2013, the modularization project completed the third year of its five-year implementation. The Administration informed the Board that, to date, designs for 22 modules and five service packages (200-person camp, 1,000-person base, 50-person outpost, logistics base and airbase) had been finished according to schedule.

190. The Administration has also improved the governance of the modularization project, but we continued to note some deficiencies in project management.

14-20920 61/248

<sup>&</sup>lt;sup>4</sup> Modules are pre-kitted assemblies of standardized components designed to provide a functional capability (such as security, accommodation or power generation). A combination of modules packaged together and delivered by an enabling capacity results in a service package (for example, 200-person camp, 1,000-person base or logistics base) which forms a functional element of a mission infrastructure. Enabling capacity is the capacity to plan, transport, construct, install, integrate, commission and maintain either individual modules or complete camps for and on behalf of end users. The enabling capacities can be provided by the United Nations, Member States or contractors.

Insufficient project planning

191. For a significant and complex project such as modularization, we would expect detailed and rigorous planning prior to the project starting, but this has not been the case. For example, according to the project's five-year plan, issued in December 2011, the development of a statement of work for enabling capacity was based on service packages. In November 2012, the statement of work working group developed a draft statement of work for the service package for a standardized 200-person camp with integration of 11 modules. But in August 2013, the Administration decided to revise the strategy for the development of the statement of work, refocusing on modules rather than service packages. This is a major change in methodology and the current draft statement of work will need to be fundamentally modified or discarded. After the Board highlighted this issue in October 2013, the Administration reversed its decision and decided to finalize actions on the former draft statement of work for the standardized 200-person camp and develop a statement of work for each of the remaining seven 5 modules in parallel. These changes in methodology indicate insufficient project planning.

192. Other issues that should have been clarified in the project plan also remain unclear:

- (a) The timeline for statement of work completion, and assigned responsibilities and accountability for developing the statements of work for the other seven modules;
- (b) The procurement strategy and solicitation process for enabling capacity. For example, the financial implications of a possible two-stage solicitation process are unclear, especially when this approach may require vendors to provide "indefinite delivery, indefinite quantity" deliverables at "fixed unit prices".

Significant delays in the development of the statement of work for enabling capacity

193. As at the end of June 2013, the statement of work for enabling capacity was still under development, a delay of 18 months. To date the mission support team remains the only enabling capacity for modularization. Though a plan exists for producing the statement of work for the 200-person camp, it remains unclear whether the statement of work will be appropriate for procurement purposes. Additionally there are insufficient arrangements for developing the statements of work for enabling capacity for the remaining seven modules, and therefore a high risk of further slippage in statement of work development and procurement of enabling capacity, which will delay the delivery of modularization objectives and benefits.

194. The Administration explained that the 18-month delay in the statement of work had been caused by numerous challenges, including an inaccurate estimation of the

<sup>&</sup>lt;sup>5</sup> Effective September 2013, there were 22 modules: security, water supply, wastewater treatment, solid waste treatment, energy supply, laundry/ablutions, catering/kitchen, accommodations, workshop/maintenance, warehouse, medical, infrastructure, information and communications technology, recreation/welfare, fuel, aviation, fire safety equipment, operations centre, vehicles, geographical information systems, public information office and expeditionary module. The Department of Field Support statement of work covers all elements except for solid waste treatment, fire safety equipment, operations centre, vehicles, geographical information systems, public information officer and expeditionary module. Hence, there are seven modules remaining.

duration of statement of work development when the five-year plan was developed; an inability to execute the proposed statement of work with the initial working group; and subsequently a difference in opinion between the Procurement Division and the Department of Field Support regarding the procurement strategy (after the Department of Field Support had developed the statement of work).

195. The Board recommends that the Administration expedite the development of the remaining seven modules and the associated procurement strategy for enabling capacity within the one and a half years left for the global field support strategy to be implemented, so that capability for rapid mission deployment is fully achieved as soon as possible.

196. The Administration advises that sufficient arrangements are in place to ensure the development of the remaining seven modules in accordance with the Board's recommendation. The commercial enabling capacity procurement strategy has been developed to the stage of initial concept.

### 5. Human resources framework

197. The human resources framework of the global field support strategy is intended to improve the predictability and adaptability of human capacities and the timely delivery of human resources services in seven areas: (a) workforce planning and outreach; (b) recruitment (talent management framework and roster management); (c) succession management; (d) conditions of service; (e) business intelligence (analysis and reporting); (f) customer service integration; and (g) governance and organizational performance.

198. In accordance with the Board's previous recommendation, the Administration developed the end-state vision for the human resources framework, which is contained in the fourth global field support strategy progress report (A/68/637). However, the Board noted that key performance indicators had not yet been developed for the seven areas of the new framework. It is therefore not yet possible to assess whether this pillar has achieved the envisaged benefits or not. However, from analysis of the field central review bodies' roster-based staff recruitment, we noted that the framework had contributed to helping missions fill vacancies in a more expeditious manner, while also noting some deficiencies that require actions from the Administration to ensure transparency, competitiveness and fairness, details of which have been reported in section B.2 above.

# 6. Supply chain reform

199. A supply chain is defined as the activities involved in acquisition planning, sourcing a product, moving that product and its ancillaries from the ultimate supplier to the ultimate customer and then disposing of the goods once their useful life has expired. During 2012, the Department of Field Support initiated a reform of supply chain management and planned to establish a new supply chain pillar to address the issues and challenges in the current supply chain, including a lack of a global and integrated approach to acquisition planning, asset management and strategic movement of goods. The intention was to integrate the modularization project into the new supply chain pillar.

200. The supply chain management pillar of the global field support strategy entails changing the focus of the support arrangements from a vertical, function-based

14-20920 **63/248** 

approach to a horizontal, process-based approach that recognizes the interconnected nature of support operations and optimizes the overall supply chain response to the needs of mandate implementation. The proposed supply chain involves many entities, including missions (needs identification, asset management), the Global Service Centre (acquisition planning, sourcing and clearing house), the Procurement Division (procurement), vendors (delivery) and the Logistics Support Division, the Information and Communications Technology Division and the Global Service Centre (contract management). Establishing a supply chain process requires professional project management and well-coordinated efforts by all the parties involved.

- 201. At the time of reporting, the Administration had made the following progress:
  - (a) Developed a draft vision and strategy for supply chain management;
- (b) Made progress on initiatives on global acquisition planning and global asset management;
- (c) Piloted the supply chain management strategy in UNMISS from the beginning of 2013.
- 202. The project is still at the planning stage, so it is too early to arrive at an overall assessment of impact, but we noted scope to improve project management. As at 15 October 2013, the implementation plan, project governance arrangements, costbenefit analysis and project monitoring mechanisms all remained to be developed. In addition, all of the initial implementation activities were delayed or not implemented compared to the milestones established in the supply chain management strategy. Additionally, little account appears to have been taken of the impact of Umoja implementation on supply chain reform.
- 203. The Administration explained that the draft supply chain management strategy document remained the main conceptual document to guide initial implementation. In addition, the Global Service Centre Steering Committee is providing short-term direction to all the key actors in the supply chain and has initiated a "right-sourcing" project that encompasses improvements to acquisition planning and clearing-house improvements for global asset management. The latter is being developed into project documentation to guide ongoing work, led by the Logistics Support Division of the Department of Field Support.
- 204. The Board recommends that the Administration, drawing on lessons from the project management of the global field support strategy, address deficiencies in the management of the supply chain reform. In particular, the Administration should establish effective project governance and a dedicated team and formalize the concept document so that each party can clearly understand the vision, project timeline, roles and responsibilities, and can accept its accountability for delivery.
- 205. The Department of Field Support stated that the initial concept was being developed into a clear project framework, beginning with a project brief for the right-sourcing component that would address key areas of concern identified by the Board.

Deficiencies in global acquisition planning

- 206. We noted the following deficiencies in current global acquisition planning:
- (a) The consolidation and review of acquisition plans from field missions was transferred to the Global Service Centre from 1 July 2012. However, the Centre was insufficiently established at the time of function transfer, limiting actual performance in 2012/13;
- (b) The acquisition plans were not submitted with the budget submissions, negatively impacting the effectiveness of the needs assessment. The acquisition plan was submitted after the missions' budgets had been approved by the General Assembly, constraining the ability of the Department of Field Support and the Procurement Division to perform source planning and consolidate mission needs;
- (c) A lack of clear guidelines for acquisition plan formulation, review and monitoring, resulting in non-standardized (or no) use of commodity codes, different commodity codes being used for the same goods, inconsistent item descriptions, failures to meet minimum information requirements and an inability to track and identify deviations between acquisition plans and submitted requisitions.
- 207. The Administration stated that, for 2013/14, missions would be required to submit their acquisition plans for the following year at the same time as their draft budget submissions; and that the Department of Field Support was already developing standard operating procedures to provide guidance to missions on acquisition planning and review and identification of systems contract requirements.

## Deficiencies in global asset management

- 208. On 11 April 2013, the Under-Secretary-General for Field Support issued to missions a new policy for the centralized management of mission assets. The policy required all missions to seek clearance from the Global Service Centre for the acquisition of non-expendable property prior to any sourcing activity. The enhanced and centralized management of assets should contribute to more efficient and optimal use of United Nations assets and reduce inventory levels and unnecessary procurement. The Board considers that the following issues need to be addressed to realize the benefits of the new approach:
- (a) Owing to posts not being transferred from Headquarters to the Global Service Centre, the latter only handles acquisition clearance for supply, engineering and spare part assets. Other clearances are still handled by various offices at Headquarters;
- (b) The global asset management policy does not adequately specify the standards and procedures for acquisition clearance, resulting in a lack of a systematic approach among offices. There is also a lack of clarity concerning the threshold of asset value requiring central clearance. For example, all missions are required to request clearance from the Global Service Centre for the acquisition of non-expendable property with a value of \$1,500 and above. However, missions continue to consider that they can purchase anything within their procurement authority without Global Service Centre clearance (\$1 million for core requirements and \$0.5 million for special requirements);
- (c) There remain insufficient arrangements to ensure mission buy-in to the concept of global asset management. We have seen no arrangements in place to

14-20920 65/248

secure the necessary coordination between the Global Service Centre, the Department of Field Support and missions to achieve optimal inventory levels. In the meantime, few requisition requests have been sent by missions for Global Service Centre clearance, and the Centre had no idea whether requisitions were being sent to the Procurement Division, or whether the Procurement Division considered Global Service Centre clearance as a requisition prerequisite;

(d) There has been no evaluation of the pilot at UNMISS to assess and implement lessons on restructuring mission support and revising working procedures in line with the supply chain transformation.

# 209. The Board recommends that the Administration address the identified deficiencies in acquisition planning and global asset management.

210. The Administration agreed that project leadership needed to be assigned, although no final determination had yet been made. In addition, the right-sourcing approach would be introduced in the next global field support strategy report and would become a major component of supply chain management pillar implementation in the remainder of 2013 and into 2014, with a view to providing solutions to the deficiencies in the current acquisition planning and global asset management approach. The review of acquisition plans by Headquarters and the Global Service Centre will explore the possibilities for consolidation and standardization of requirements, and development of new systems and services contracts. In its capacity of managing the global asset pool of the Department of Field Support, the Global Service Centre will mainstream acquisition planning into global asset management to ensure that existing United Nations field resources are always considered initially as a means of meeting mission requirements before initiating any new purchases.

# D. Disclosures by management

# 1. Write-off of cash, receivables and property

211. The Administration reported to the Board that property losses of \$38.11 million (\$21.08 million in 2011/12) had been written off during 2012/13. The losses were caused mainly by accidents, malfunctions and other circumstances. In accordance with financial rule 106.8, the Administration also stated that losses amounting to \$12,927,004.31 (\$178,034.41 in 2011/12) had been written off in respect of cash and accounts receivable, because they were considered irrecoverable.

## 2. Ex gratia payments

212. The Administration did not report any significant ex gratia payments in the reporting period.

# 3. Cases of fraud and presumptive fraud

213. The Administration reported to the Board that: (a) eight missions and UNLB confirmed that there were no fraud cases in 2012/13; and (b) seven missions (MINUSTAH, UNAMID, MONUSCO, UNMIL, UNMISS, UNISFA and UNSOA) reported 29 fraud cases during the period under review, involving \$81,646. Details are shown in annex VI to the present report.

214. According to the Administration, the cases reported above did not reflect all fraud and presumptive fraud cases, as some may still be under review by other offices and departments and therefore it would be premature to report them to the Board.

# E. Acknowledgement

215. The Board wishes to express its appreciation for the cooperation and assistance extended to its staff by the Secretary-General, the Under-Secretary-General for Management, the Under-Secretary-General for Peacekeeping Operations, the Under-Secretary-General for the Department of Field Support, the Under-Secretary-General for Internal Oversight Services, the United Nations Controller and members of their staff, as well as the staff at missions.

(Signed) Amyas Morse
Comptroller and Auditor-General of the
United Kingdom of Great Britain and Northern Ireland
(Chair of the United Nations Board of Auditors)

(Signed) **Liu** Jiayi Auditor-General of China (Lead Auditor)

(Signed) Ludovick **Utouh** Controller and Auditor-General of the United Republic of Tanzania

17 January 2014

14-20920 **67/248** 

# Annex I

# Missions audited

# **Active peacekeeping operations**

- 1. United Nations Peacekeeping Force in Cyprus (UNFICYP)
- 2. United Nations Disengagement Observer Force (UNDOF)
- 3. United Nations Interim Force in Lebanon (UNIFIL)
- 4. United Nations Mission for the Referendum in Western Sahara (MINURSO)
- 5. United Nations Interim Administration Mission in Kosovo (UNMIK)
- 6. United Nations Organization Stabilization Mission in the Democratic Republic of the Congo (MONUSCO)
- 7. United Nations Mission in Liberia (UNMIL)
- 8. United Nations Operation in Côte d'Ivoire (UNOCI)
- 9. United Nations Stabilization Mission in Haiti (MINUSTAH)
- 10. United Nations Integrated Mission in Timor-Leste (UNMIT)
- 11. African Union-United Nations Hybrid Operation in Darfur (UNAMID)
- 12. United Nations Mission in South Sudan (UNMISS)
- 13. United Nations Interim Security Force for Abyei (UNISFA)
- 14. United Nations Support Office for the African Union Mission in Somalia (UNSOA)
- 15. United Nations Multidimensional Integrated Stabilization Mission in Mali (MINUSMA)

# **Special-purpose accounts**

- 1. Peacekeeping Reserve Fund
- 2. Support account for peacekeeping operations
- 3. United Nations Logistics Base at Brindisi, Italy (UNLB)
- 4. Peacekeeping after-service health insurance

# Completed peacekeeping operations

- 1. United Nations Operation in Burundi (ONUB)
- 2. United Nations Mission in Sierra Leone (UNAMSIL) and United Nations Observer Mission in Sierra Leone (UNOMSIL)
- 3. United Nations Transitional Administration in East Timor (UNTAET) and United Nations Mission of Support in East Timor (UNMISET)

- 4. United Nations Iraq-Kuwait Observation Mission (UNIKOM)
- 5. United Nations Mission in Bosnia and Herzegovina (UNMIBH)
- 6. United Nations Mission of Observers in Tajikistan (UNMOT)
- 7. United Nations Support Mission in Haiti (UNSMIH), United Nations
  Transition Mission in Haiti (UNTMIH) and United Nations Civilian Police
  Mission in Haiti (MIPONUH)
- 8. United Nations Mission in the Central African Republic (MINURCA)
- 9. United Nations Observer Mission in Angola (MONUA) and United Nations Angola Verification Mission (UNAVEM)
- 10. United Nations Preventive Deployment Force (UNPREDEP)
- 11. United Nations Transitional Administration for Eastern Slovenia, Baranja and Western Sirmium (UNTAES) and Civilian Police Support Group
- 12. United Nations Observer Mission in Liberia (UNOMIL)
- 13. United Nations Peace Forces (UNPF)
- 14. Military Observer Group of the United Nations Verification Mission in Guatemala (MINUGUA)
- 15. United Nations Mission in Haiti (UNMIH)
- 16. United Nations Assistance Mission for Rwanda (UNAMIR) and United Nations Observer Mission Uganda-Rwanda (UNOMUR)
- 17. United Nations Observer Mission in El Salvador (ONUSAL)
- 18. United Nations Operation in Mozambique (ONUMOZ)
- 19. United Nations Operation in Somalia (UNOSOM)
- 20. United Nations Military Liaison Team in Cambodia (UNMLT)
- 21. United Nations Transitional Authority in Cambodia (UNTAC)
- 22. United Nations Transition Assistance Group (UNTAG)
- 23. United Nations Iran-Iraq Military Observer Group (UNIIMOG)
- 24. Special Account for the United Nations Emergency Force (UNEF) 1956
- 25. Ad Hoc Account for the United Nations Operation in the Congo (ONUC)
- 26. United Nations Mission in Ethiopia and Eritrea (UNMEE)
- 27. United Nations Observer Mission in Georgia (UNOMIG)
- 28. United Nations Mission in the Central African Republic and Chad (MINURCAT)
- 29. United Nations Mission in the Sudan (UNMIS)

14-20920 **69/248** 

Annex II

Status of implementation of recommendations for the financial period ended 30 June 2012

Торіс		Period first reported	Reference in A/67/5 (Vol. II), chap. II	Auditor's view after verification				
				Implemented	Under implementation		Overtaken by events	Total
1.	Finance — creation of significant amount of obligations at the end of the financial year	2007/08	para. 16				1	1
2.	After-service health insurance — annual review of the key assumptions — discount rate	2011/12	para. 18	1				1
3.	IPSAS — deficiency in missions' IPSAS implementation progress management	2011/12	para. 22	1				1
4.	IPSAS — lack of clear accountability of senior mission managers for IPSAS implementation	2011/12	para. 25	1				1
5.	Asset management — lack of separate accounts to record the costs of each constructed asset	2011/12	para. 33	1				1
6.	Asset management — insufficient assurance over the value of non-expendable property	2010/11	para. 42 (a)	1				1
7.	Asset management — insufficient assurance over the value of non-expendable property	2010/11	para. 42 (b)	1				1
8.	Asset management — insufficient assurance over the value of non-expendable property	2010/11	para. 42 (c)		1			1
9.	Asset management — insufficient physical verification of expendable property	2010/11	para. 47 (a)	1				1
10.	Asset management — insufficient physical verification of expendable property	2010/11	para. 47 (b)				1	1
11.	Asset management — insufficient physical verification of expendable property	2010/11	para. 47 (c)	1				1
12.	Asset management — high risk of loss or waste of "never-used" non-expendable property	2010/11	para. 52 (a)		1			1
13.	Asset management — high risk of loss or waste of "never-used" non-expendable property	2010/11	para. 52 (b)		1			1
14.	Asset management — high risk of loss or waste of "never-used" non-expendable property	2010/11	para. 53		1			1
15.	Asset management — delayed write-off and disposal	2011/12	para. 58	1				1
16.	Asset management — asset disposal activities at liquidated missions	2011/12	para. 62 (a)	1				1
17.	Asset management — asset disposal activities at liquidated missions	2011/12	para. 62 (b)	1				1

Торіс		Period first reported	Reference in A/67/5 (Vol. II), chap. II	Auditor's view after verification				
				Implemented	Under implementation		Overtaken by events	Total
18.	Asset management — deficiencies in asset transfer procedure between liquidated missions and recipients	2011/12	para. 65	1				1
19.	Asset management — inadequate management of asset disposal at liquidated missions	2011/12	para. 68	1				1
20.	Procurement and contract management — lack of consolidation of requisitions for the same or similar products	2008/09	para. 77		1			1
21.	Procurement and contract management — solicitation process within peacekeeping operations	2011/12	para. 79	1				1
22.	Procurement and contract management — contract amendments and approval of ex post facto case	2011/12	para. 83	1				1
23.	Procurement and contract management — "eight months rule"	2008/09	para. 84	1				1
24.	Procurement and contract management — vendor management — lack of accessible vendor information and unreliable vendor database	2011/12	para. 91		1			1
25.	Procurement and contract management — weakness in the area of vendor performance management	2008/09	para. 93	1				1
26.	Aviation budgets — unrealistic flight hours included in aviation cost estimation	2011/12	para. 102		1			1
27.	Aviation budgets — no consideration of non-operational days in setting the guaranteed fleet cost	2011/12	para. 105			1		1
28.	Aviation budgets — use of an unrealistic standard rate of fuel usage	2011/12	para. 111				1	1
29.	Personnel budget — inadequate consideration of historical delayed deployment factor and of historical trends in contingents' rotation frequency	2011/12	para. 118 (a)		1			1
30.	Personnel budget — inadequate consideration of historical delayed deployment factor and of historical trends in contingents' rotation frequency	2011/12	para. 118 (b)	1				1
31.	Contingent-owned equipment costs	2011/12	para. 121 (a)		1			1
32.	Contingent-owned equipment costs	2011/12	para. 121 (b)		1			1
33.	Vehicle budget — insufficient consideration of the actual light passenger vehicle ratio on the ground in reviewing the vehicle budget at Headquarters	2011/12	para. 125	1				1

14-20920 **71/248** 

		Period first reported	Reference in A/67/5 (Vol. II), chap. II	Auditor's view after verification				
				Implemented	Under Not implementation implemented		Overtaken by events	Total
34.	Construction budgets — lack of clear criteria for estimating construction engineering project costs	2011/12	para. 127 (a)	1				1
35.	Construction budgets — lack of clear criteria for estimating construction engineering project costs	2011/12	para. 127 (b)	1				1
36.	Overall conclusion on budget management	2010/11	para. 135		1			1
37.	Human resources management — inaccurate data in HR Insight	2011/12	para. 138	1				1
38.	Human resources management — high vacancy rate of civilian staff	2011/12	para. 142		1			1
39.	Vehicle fleet management — light passenger vehicles at several missions above the entitlements specified by the Manual	2010/11	para. 146		1			1
40.	Rations management — insufficient control over rations at UNAMID	2011/12	para. 149 (a)	1				1
41.	Rations management — insufficient control over rations at UNAMID	2011/12	para. 149 (b)	1				1
42.	Rations management — insufficient control over rations at UNAMID	2011/12	para. 149 (c)	1				1
43.	Rations management — deficiencies in the management of composite ration packs	2011/12	para. 152		1			1
44.	Travel management — videoconference usage	2011/12	para. 158	1				1
45.	Travel management — non-compliance with the advance purchase policy	2011/12	para. 163 (a)		1			1
46.	Travel management — non-compliance with the advance purchase policy	2011/12	para. 163 (b)	1				1
47.	Global Field Support Strategy — general and cross-pillar observations — lack of a sufficiently detailed implementation plan	2011/12	para. 171	1				1
48.	Global Field Support Strategy — general and cross-pillar observations — weaknesses in project governance	2011/12	para. 177 (a)	1				1
49.	Global Field Support Strategy — general and cross-pillar observations — weaknesses in project governance	2011/12	para. 177 (b)	1				1
50.	Global Field Support Strategy — general and cross-pillar observations — weaknesses in project governance	2011/12	para. 179		1			1
51.	Global Field Support Strategy — weaknesses in risk assessment and management	2011/12	para. 185 (a)	1				1
52.	Global Field Support Strategy — weaknesses in risk assessment and management	2011/12	para. 185 (b)	1				1
53.	Global Field Support Strategy — weaknesses in benefits management	2011/12	para. 188		1			1

		n : 1	n.c. ·	A	uditor's view afte	er verification		
Тор	ic	Period first reported	Reference in A/67/5 (Vol. II), chap. II	Implemented	Under implementation		Overtaken by events	Total
54.	Global Field Support Strategy — weaknesses in benefits management	2011/12	para. 189		1			1
55.	Global Field Support Strategy — weaknesses in benefits management: cost-benefit analysis	2011/12	para. 192		1			1
56.	Global Field Support Strategy — weaknesses in benefits management: deficiencies regarding the claimed Control Centre savings	2011/12	para. 195 (a)	1				1
57.	Global Field Support Strategy — weaknesses in benefits management: deficiencies regarding the claimed Control Centre savings	2011/12	para. 195 (b)		1			1
58.	Global Field Support Strategy — weaknesses in benefits management: deficiencies regarding the claimed Control Centre savings	2011/12	para. 195 (c)	1				1
59.	Global Field Support Strategy — weaknesses in benefits management: deficiencies regarding the claimed Control Centre savings	2011/12	para. 195 (d)	1				1
60.	Global Field Support Strategy — deficiencies in cost management	2011/12	para. 199		1			1
61.	Global Field Support Strategy — service centres	2011/12	para. 202 (a)	1				1
62.	Global Field Support Strategy — service centres	2011/12	para. 202 (b)		1			1
63.	Global Field Support Strategy — service centres	2011/12	para. 202 (c)	1				1
64.	Global Field Support Strategy — finance pillar: lack of flexibility, non-consideration of key factors, lack of justification for some budget assumptions and errors in calculation	2011/12	para. 212		1			1
65.	Global Field Support Strategy — finance pillar: deficiencies in the application of the standardized funding model	2011/12	para. 219 (a)	1				1
66.	Global Field Support Strategy — finance pillar: deficiencies in the application of the standardized funding model	2011/12	para. 219 (b)		1			1
67.	Global Field Support Strategy — modularization	2011/12	para. 224 (a)		1			1
68.	Global Field Support Strategy — modularization	2011/12	para. 224 (b)		1			1
69.	Global Field Support Strategy — modularization	2011/12	para. 224 (c)		1			1
	Total			38	27	1	3	69
	Percentage of total number recommendations			55	40	1	4	100

14-20920 **73/248** 

# **Annex III**

# Observations mission by mission

Observations	Headquarters	UNMISS	UNISFA	MONUSCO	UNAMID	UNOCI	UNMIL	MINURSO	MINUSTAH	UNMIT	UNFICYP	UNMIK	UNDOF	UNIFIL	UNSOA	UNLB/GSC	RSC	MINURCAT	UNMIS
Risk of inappropriate inventory policy applied to peacekeeping operations	X																		
Real estate valuation approach for IPSAS opening balances needs to be validated	X																		
Data need to be further enriched and cleansed to ensure IPSAS compliance	X					X								X					
IPSAS guidance should be tailored to mission's circumstance and requirements	X																		
Long-term never-issued assets	X															X			
Write-off and trans-shipment of assets of liquidated missions																		X	X
Deficiencies in managing sensitive military assets					X		X		X	X		X							
Lack of a comprehensive procurement strategy for consolidation of requirements	X																		
Non-standardized commodity code application	X			X	X	X						X							
Poor acquisition description											X				X				
Lack of close monitoring of the implementation of the acquisition plan	X																		
Deficiencies in vendor invitation	X																		
Deficiencies in management of shipping terms		X																	
Deficiencies in contract and vendor management	X																		
Deficiencies in management of Regional Procurement Office	X																		
Inconsistent budgeting methodology for generator fuel consumption	X	X		X		X	X												
Lack of consideration of "unaccepted factor" in budget estimation of contingent-owned self-sustainment equipment	X	X																	

Observations	Headquarters	UNMISS	UNISFA	MONUSCO	UNAMID	UNOCI	UNMIL	MINURSO	MINUSTAH	UNMIT	UNFICYP	UNMIK	UNDOF	UNIFIL	UNSOA	UNLB/GSC	RSC	MINURCAT	UNMIS
Insufficient consideration of existing or foreseeable																			
factors			X																
Inconsistent application of budget assumptions				X			X												
Inadequate consideration of historical trends					X														
Clarification of roles and responsibilities in the budget review process	X																		
Establishment of a sub-steering committee at mission level	X				X														
Frequent and widespread redeployments	X		X		X								X		X				
Redeployment requested by Headquarters to cover unbudgeted costs					X						X				X	X			
Deployment of civilian staff		X			X		X												
National staff recruitment		X	X																
Evaluation and accountability		X		X		X	X	X					X	X					
Lengthy process of investigation	X																		
Deficiencies in the entitlement and utilization of vehicles	X	X			X	X		X					X						
Insufficient utilization of air resources	X		X		X	X	X		X										
Strategic fuel reserve not established						X							X						
Control over fuel under turnkey contract model			X	X		X													
Weakness in fraud prevention mechanism over fuel management	X		X				X			X									
Deficiencies in construction project management	X	X			X			X											
Deficiencies in management of medical supplies		X	X	X	X							X							
Past-life-expectancy equipment		X																	
End-state vision for each pillar of global field support strategy needs to be clearly defined	X																		
Implementation plan for global field support strategy project needs to be revised and updated	X																		
Need to establish a more systematic approach for missions to draw on when implementing global field support strategy tools and principles	X																		

	Headquarters	UNMISS	UNISFA	MONUSCO	UNAMID	UNOCI	UNMIL	MINURSO	MINUSTAH	UNMIT	UNFICYP	UNMIK	UNDOF	UNIFIL	UNSOA	UNLB/GSC	RSC	MINURCAT	UNMIS
Observations	H	C.	C.	M	U,	C.	C.	M	M	C.	U.	U.	C,	C.	C,	C.	R	M	a.
Governance of the modularization project needs to function more robustly	X															X			
Need to clarify work scope and authorities of strategic flights between the Regional Service Centre and the Global Service Centre	X															X	X		
Regional Service Centre Steering Committee needs to function more robustly																	X		
No clear instructions on communication strategy	X																		
Deficiencies in performance management of global field support strategy	X															X			
Insufficient performance reporting against the established key performance indicators and incomplete reporting of the performance of certain functions																	X		
Deficiencies in benefits management of global field support strategy	X																X		
Deficiencies in cost management of global field support strategy																			
Transfer of functions and posts from client missions to the Regional Service Centre																	X		
Planning and arrangements for transfer of functions	X															X	X		
Service delivery in the Regional Service Centre																	X		
Education grant processing needs further consolidation																X	X		
Envisaged function of civilian predeployment training not being performed at the Regional Service Centre																	X		
Low passenger/cargo load factor of aircraft tasked by the Transport and Movement Integrated Control Centre																	X		
Unrealistic projection of number of the aircraft in revised model	X																		
Resource management steering committee or similar mechanism is yet to be established in MINUSMA, which is not consistent with the suggestion of the Board	X																		
Lack of sufficient planning for the modularization project	X																		

×
68/5
(Vol.
Ξ

	Headquarters	SSL	3FA	MONUSCO	UNAMID	CI	ш	MINURSO	MINUSTAH	IT.	UNFICYP	11K	OF	TI.	OA	UNLB/GSC		MINURCAT	TS.
Observations	Неаа	UNMISS	UNISFA	MON	UNA	UNOCI	UNMIL	MIN	MIN	UNMIT	UNF	UNMIK	UNDOF	UNIFIL	UNSOA	UNL	RSC	MIN	UNMIS
Significant delays in the development of statement of work for enabling capacity	X																		
Deficiencies in supply chain management project management	X															X			
Function of global acquisition planning not sufficiently performed	X															X			
Acquisition plan not being submitted together with budget submissions may negatively impact effectiveness of needs assessment	X																		
Lack of clear guideline for acquisition plan formulation, review and monitoring	X																		
Lack of centralized management of global assets	X																		
Lack of uniform and specific standard for acquisition clearance	X																		
Insufficient arrangements to ensure mission buy-in to concept of global asset management	X															X			
No proper arrangements made to enforce implementation of policy at Headquarters	X															X			

## **Annex IV**

# Five key elements for designing, initiating and managing successful projects

Key element	Criteria
Vision	• Is the end-state vision of each pillar clearly defined in a detailed manner, well communicated to and understood by the parties involved?
	<ul> <li>Does the organization have a detailed and comprehensive implementation plan to realize the end-state vision?</li> </ul>
Governance	• Are effective governance and accountability arrangements in place for the project?
	• Are effective arrangements in place to manage business transformation?
	• Is the project governance well-functioning in discussing and making decisions on significant issues?
	<ul> <li>Are the governance arrangements conducive to transparent and effective decision-making?</li> </ul>
	• Are the decisions of the governing bodies properly followed?
Project management	• Is the organization monitoring and managing project delivery effectively against a clear project timetable and implementation plan?
	<ul> <li>Could the governing bodies and other parties involved buy into the project concept and commit themselves sufficiently to the project delivery?</li> </ul>
	• Are the risks identified in good time and duly addressed in the project implementation?
	• Is there an effective performance management framework in place, stating clearly the means to measure, capture and report the project performance?
Benefits management	• Is there a robust benefits realization strategy, indicating the benefits and sub-benefits to be achieved, the timeline and the person responsible and accountable for delivering the benefits?
	<ul> <li>Could the envisaged benefits be well justified?</li> </ul>
	• Are the costs fully considered in the cost-benefit analysis?
	• Could the reported benefits be duly supported and fully substantiated?
Cost management	• Are the costs of the project duly forecast, duly captured and properly reported?

Annex V

Performance against the key performance indicators of claims processing in the monthly reports of the Regional Service Centre for the 2012/13 financial year

					1	F10 claims pi	rocessing vol	lume					
Payment time	Baseline	July 2012	August 2012	September 2012	October 2012	November 2012	December 2012	January 2013	February 2013	March 2013	April 2013	May 2013	June 2013
Paid in or less than 28 days	546	117	238	283	123	435	448	389	487	383	276	300	428
Paid in 29-40 days	134	3	_	91	283	1	_	1	_	4	_	_	_
Paid in more than 40 days	12	_	1	_	_	_	4	2	2	1	_	_	_
Total	692	120	239	374	406	436	452	392	489	388	276	300	428

## Status of electronic F10 claims pending as at 7 August 2013

	Awaiting Approving Officer	Awaiting Certifying Officer	Awaiting Payment Unit Officer	Returned for clarification by Approving Officer	Returned for clarification by Certifying Officer	Returned for clarification by Payment Unit Officer	Total
BINUCA	1	1	1			4	7
Expenses only (no travel)		1				1	2
Mission travel	1		1				2
PT8						3	3
BNUB	1					1	2
Mission travel	1					1	2
MONUSCO	202	1	1 163	5	2	312	1 685
Expenses only (no travel)	31	1	478	5	2	71	588
Mission travel	165		656			213	1 034
PT8	6		29			28	63
UNAMID	179	52	894	12	1	405	1 543
Expenses only (no travel)	2	41	274	5	1	133	456
Mission travel	162	11	594	7		242	1 016
PT8	15		26			30	71
UNMISS	223	3	582	21	1	284	1 114
Expenses only (no travel)	1		35	3	1	20	60
Mission travel	201	3	511	18		229	962
PT8	21		36			35	92
Total	606	57	2 640	38	4	1 006	4 351

14-20920 **79/248** 

# **Annex VI**

# Summary of reports in peacekeeping missions on cases of fraud and presumptive fraud for the period from 1 July 2012-30 June 2013 $\,$

Mission	Number of cases	Issue	Amount involved (United States dollars)	Action taken	Comments
BINUB	_		_		No response from the mission
MINURSO	_		-		Mission confirmed no cases for 2012/13
MINUSMA	-		-		Mission confirmed no cases for 2012/13
MINUSTAH	1	Submission of fraudulent CVs by individuals during recruitment to the Organization	-	OIOS investigation found that the information presented is accurate and true. The case is closed	
	1	Fraudulent submission of F10 claim by a United Nations Volunteer	4 000.00	Case is pending with United Nations Volunteers in Bonn	
	1	Fraudulent receipt of mission subsistence allowance by third-party contractors, while not on duty	Not applicable	Case was not substantiated	
	1	Theft and extortion by a local staff member	Not applicable	Contract was terminated	
	1	Irregular consumption of fuel by local staff dispatch drivers	Not applicable	Case is pending	
	1	Bribery through acceptance of payment by national staff and individual contractors in return for employment with the mission	Not applicable	Four individual contractors are excluded from recruitment and the mission developed and implemented standard operating procedures for the requirement	\$600-\$845 for individual contractor appointment and \$362 on a monthly basis for the entire contract term. This case falls under the reporting period 1 July 2010-30 June 2011 and was not reported before
	1	Misuse of United Nations property	Not applicable	Case was not substantiated	This case falls under the previous period, 1 July 2011-30 June 2012, and was not reported before
	1	Fraudulent insurance claims by 7 staff members	Not applicable	All 7 staff members were dismissed	This case falls under the previous period, 1 July 2011-30 June 2012, and was not reported before
	1	Fraudulent use of another staff member's phone access code	231.55	Staff member was reprimanded by the Director of Mission Support	

Mission	Number of cases	Issue	Amount involved (United States dollars)	Action taken	Comments
MONUSCO	1	Attempt by an unidentified person to board a MONUSCO flight with a valid United Nations movement of personnel form issued to a member of civil society	Not applicable	Investigation is ongoing to verify whether there is any liability of MONUSCO personnel	
	1	Submission of fraudulent hotel invoices by military contingent	Not applicable	Board of inquiry agreed that actual expenses should be reimbursed. Additional emphasis on inspection of invoices and training	
	1	Submission of fraudulent hotel invoices by military contingent	Not applicable	Under investigation. Additional emphasis on inspection of invoices and training	
	1	Submission of fraudulent hotel invoices by military contingent	Not applicable	Relevant permanent mission was requested to take action. Additional emphasis on inspection of invoices and training	
	1	International call through the mission satellite phones performed by staff members	50 674.71	Recovery action from staff members and issuance of internal control measures	
UNAMID	1	Fraudulent reimbursement claim by police adviser for the security of his private accommodation	Not applicable	Case is under review by the Conduct and Discipline Unit	
	1	Fraudulent reimbursement claim by staff member for the security of his private accommodation	Not applicable	Case is under investigation	
	1	Fraudulent approval by staff member of his own travel requests	Not applicable	Case is under review by the Conduct and Discipline Unit	
	1	Fraudulent submission of mission subsistence allowance claim by a police adviser	Not applicable	Case is under investigation	
	1	Fraudulent dependency claims	1 561.00		Amount is per month. Case for the period 1 July 2010-30 June 2011 and was not reported before
	1	Fraudulent use of another staff member's phone access code by a military contingent member	1 200.00	The relevant troop-contributing country was informed and the mission is waiting to be informed of action taken	Case for the period 1 July 2010- 30 June 2011 and was not reported before
	1	Fraudulent dependency claims	446.00	Case is pending with OIOS	Amount is per month. Case for the period 1 July 2010-30 June 2011 and was not reported before

Mission	Number of cases	Issue	Amount involved (United States dollars)	Action taken	Comments
	1	Fraudulent use of a military contingent phone access code by a police adviser	200.34	The relevant police-contributing country was informed and the mission is waiting to be informed of action taken	Case for the period 1 July 2010- 30 June 2011 and was not reported before
	1	Fraudulent reimbursement claim by a military contingent member	2 700.00	The relevant troop-contributing country was informed and the mission is waiting to be informed of action taken	Amount was recovered in full. Case for the period 1 July 2010- 30 June 2011 and was not reported before
UNDOF	-		-		Mission confirmed no cases for 2012/13
UNFICYP	-		-		Mission confirmed no cases for 2012/13
UNIFIL	_		-		Mission confirmed no cases for 2012/13
UNISFA	1	Pilferage of fuel from a United Nations vehicle	Not applicable		Retrieved and handed back to the UNISFA transportation section. Recommended the case be forwarded to Conduct and Discipline Team for further review and endorsement of administrative sanctions
UNLB (Global Service Centre)	_		-		Mission confirmed no cases for 2012/13
UNOCI	_		-		Mission confirmed no cases for 2012/13
UNMIK	-		-		Mission confirmed no cases for 2012/13
UNMIL	1	Fraudulent reimbursement claim by eight military observers for the security of their private accommodation	20 280.00	The military observers already left and the case was referred to the mission to initiate recovery	
UNMISS	1	Embezzlement of cash from individual contractor's salary by a national staff member	266.00	UNMISS recommended that the amount embezzled be deducted from the staff member's salary and referred the case to the Department of Field Support for review and appropriate action	790 South Sudanese pounds

<b>.</b>
8€
Ŋ
3
2
J

Mission	Number of cases	Issue	Amount involved (United States dollars)	Action taken	Comments
	1	Fraudulent submission of dependency claims by an international staff member	-	The mission will assist new staff members in understanding and complying with the relevant administrative instruction	Case was not substantiated
	1	Fraudulent claim of salary	87.00	Case under investigation	
UNSOA	1	Fraudulent submission of education grant	Not applicable	The case is still under investigation. The amount involved has not yet been established	
Total	29		81 646.60		

## **Chapter III**

### **Certification of the financial statements**

- 1. The financial statements of the United Nations peacekeeping operations for the 12-month period from 1 July 2012 to 30 June 2013 have been prepared in accordance with financial rule 106.1.
- 2. The summary of significant accounting policies applied in the preparation of these statements is included as notes to the financial statements. These notes provide additional information and clarification for the financial activities related to peacekeeping operations undertaken by the Organization during the period covered by these statements for which the Secretary-General has administrative responsibility.
- 3. I certify that the appended financial statements of the United Nations peacekeeping operations, numbered I to LII, are correct.

(Signed) Maria Eugenia **Casar** Assistant Secretary-General, Controller

30 September 2013

## **Chapter IV**

# Financial report on the United Nations peacekeeping operations for the period from 1 July 2012 to 30 June 2013

#### A. Introduction

1. The Secretary-General has the honour to submit his financial report on the accounts of the United Nations peacekeeping operations for the period from 1 July 2012 to 30 June 2013. The present report highlights the financial results for the period ended 30 June 2013.

#### B. Financial overview

2. Table IV.1 provides a financial overview of peacekeeping operations.

Table IV.1

Financial highlights

(Millions of United States dollars)

	2011/12	2012/13	Percentage change increase (decrease)
Total assessments	7 923.2	7 257.9	(8.4)
Unpaid assessments <sup>a</sup>			
Active missions	792.5	822.1	3.7
Closed missions	592.6	544.8	(8.1)
Total unpaid assessments	1 385.1	1 366.9	(1.3)
Total expenditures	7 544.2	7 273.1	(3.6)
Liquidity: available cash less liabilities <sup>a</sup>			
Active missions	(588.2)	(600.4)	(2.1)
Closed missions	(114.2)	(85.2)	25.4

<sup>&</sup>lt;sup>a</sup> 2011/12 is restated to reclassify UNMIS as a closed mission.

3. Assessments for fiscal year 2012/13 decreased by 8.4 per cent and expenditures decreased by 3.6 per cent. With respect to active missions, unpaid assessments increased by 3.7 per cent and liquidity decreased by 2.1 per cent. With respect to closed missions, unpaid assessments decreased by 8.1 per cent and liquidity increased by 25.4 per cent.

### C. Assessments

4. Total assessments decreased by 8.4 per cent, or \$665.3 million, from \$7,923.2 million in the prior year to \$7,257.9 million. The decrease was attributable to the overall decrease in the peacekeeping budget for 2012/13. The decrease in assessments for 2012/13 was partially offset by increases in UNSOA, UNISFA, UNMISS and the new mission, MINUSMA (see table IV.2).

14-20920 85/248

Table IV.2 **Unpaid assessed contributions**(Millions of United States dollars)

MINUSMA

Total

Mission	2011/12	2012/13	Percentage change increase (decrease)
UNFICYP	34.5	32.3	(6.4)
UNDOF	53.8	55.5	3.2
UNIFIL	580.3	546.9	(5.8)
MINURSO	65.4	60.8	(7.0)
UNMIK	47.8	50.7	6.1
MONUSCO	1 577.1	1 402.3	(11.1)
UNMIL	559.1	518.1	(7.3)
UNOCI	743.5	600.1	(19.3)
MINUSTAH	844.3	676.7	(19.9)
UNMIS	168.4	_	(100.0)
UNMIT	208.6	108.4	(48.0)
UNAMID	1 797.3	1 511.9	(15.9)
UNSOA	345.5	456.0	32.0
UNISFA	175.5	269.2	53.4
UNMISS	722.1	876.1	21.3
UNSMIS	_	17.6	Not meaningful

5. Figure IV.1 illustrates the trend in the assessments for peacekeeping operations for 2012/13 and four preceding periods.

7 923.2

75.3

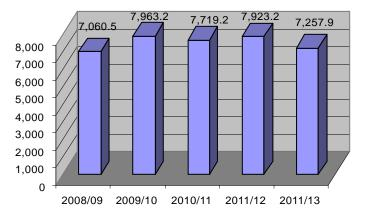
7 257.9

Not meaningful

(8.4)

Figure IV.1

United Nations peacekeeping operations assessments
(Millions of United States dollars)



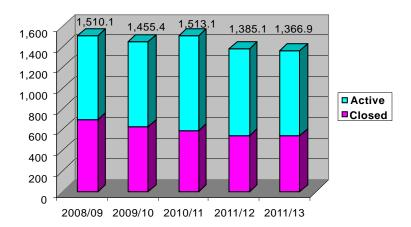
## D. Status of unpaid assessments

- 6. Unpaid assessments pertaining to active peacekeeping missions increased by 3.7 per cent, from \$792.5 million at the end of fiscal year 2011/12 to \$822.1 million at the end of fiscal year 2012/13. Unpaid assessments pertaining to closed missions, with UNMIS reclassified to this group, decreased by 8.1 per cent, from \$592.6 million to \$544.8 million for the same period. The overall level of unpaid assessments decreased by 1.3 per cent, from \$1,385.1 million to \$1,366.9 million.
- 7. Figure IV.2 illustrates the trend in the unpaid assessments for peacekeeping operations for fiscal year 2012/13 and four preceding periods.

Figure IV.2

United Nations peacekeeping operations unpaid assessments

(Millions of United States dollars)



8. Table IV.3 provides the status of unpaid assessed contributions for each peacekeeping mission at the end of the current fiscal year and the four preceding years.

Table IV.3

Unpaid assessed contributions
(Millions of United States dollars)

Mission	30 June 2009	30 June 2010	30 June 2011	30 June 2012	30 June 2013
Active missions <sup>a</sup>					
UNFICYP	15.6	13.2	15.7	14.6	15.8
UNDOF	14.5	11.4	13.9	14.0	23.6
UNIFIL	33.1	28.0	35.7	39.4	33.6
MINURSO	48.2	48.9	49.5	50.8	46.8
UNMIK	53.2	44.1	36.1	36.6	34.1
MONUSCO	165.3	177.5	188.1	156.4	81.2
UNMIL	50.8	32.5	51.9	41.2	29.9
UNOCI	34.6	46.9	48.9	130.3	38.7
MINUSTAH	100.4	157.7	84.6	74.9	107.8

14-20920 **87/248** 

Mission	30 June 2009	30 June 2010	30 June 2011	30 June 2012	30 June 2013
UNMIT	11.3	12.1	29.5	15.5	10.7
UNAMID	126.1	120.6	161.5	92.7	91.2
UNSOA	57.4	18.4	22.1	52.3	116.5
UNISFA	_	_	_	29.1	51.4
UNMISS	_	_	_	44.7	48.4
UNSMIS	_	_	_	_	17.6
MINUSMA	_	_	_	_	74.8
UNLB — SDS	13.6	13.6	_	-	_
Subtotal	724.1	724.9	737.5	792.5	822.1
Closed missions <sup>a</sup>					
UNMIS	85.8	102.8	183.0	49.9	10.8
MINURCAT	136.1	79.4	45.3	4.0	2.9
UNOMIG	8.0	5.1	4.9	4.4	3.8
UNMEE	13.5	2.6	2.0	0.2	0.1
ONUB	1.0	0.9	0.8	0.8	0.1
UNAMSIL/UNOMSIL	2.1	0.8	0.8	0.7	0.7
UNMISET	29.1	28.9	28.8	27.4	27.3
UNIKOM	0.5	0.5	0.5	0.5	0.5
UNMIBH	34.1	34.1	34.0	34.0	34.0
UNSMIH/UNTMIH/MIPONUH	19.4	19.4	19.4	19.4	19.4
MINURCA	35.6	35.6	35.6	35.5	35.5
MONUA/UNAVEM	35.0	34.9	34.9	34.9	34.9
UNPREDEP	1.3	1.2	1.3	1.2	1.2
UNTAES	8.8	8.8	8.7	8.7	8.7
UNOMIL	_	_	_	_	_
UNPF	142.4	142.2	142.2	137.8	131.7
MINUGUA	0.1	0.1	0.1	0.1	0.1
UNMIH	_	_	_	_	_
UNAMIR/UNOMUR	1.3	1.3	1.4	1.3	1.3
ONUSAL	0.3	0.3	0.3	0.3	0.3
ONUMOZ	16.7	16.7	16.7	16.7	16.7
UNOSOM	57.9	57.9	57.9	57.8	57.8
UNTAC	40.5	40.5	40.5	40.5	40.4
UNEF (1956)	42.6	42.6	42.6	42.6	42.7
ONUC	73.9	73.9	73.9	73.9	73.9
Subtotal	786.0	730.5	775.6	592.6	544.8
Total	1 510.1	1 455.4	1 513.1	1 385.1	1 366.9

<sup>&</sup>lt;sup>a</sup> Classification of active and closed missions is as at 30 June 2013; prior years have been reclassified accordingly.

9. Table IV.4 shows the ageing of unpaid assessments. Compared with the previous year, there was an improvement in long-outstanding assessments. Assessments unpaid for more than one year and more than two years decreased, respectively, by 38.7 per cent and 2.7 per cent.

Table IV.4 **Ageing of unpaid assessments**(Millions of United States dollars)

Time outstanding	30 June 2012	30 June 2013	Percentage change increase (decrease)
Less than one year	603.8	666.9	10.5
One to two years	167.1	102.4	(38.7)
Over two years	614.2	597.6	(2.7)
Total	1 385.1	1 366.9	(1.3)

## E. Expenditures

10. Total expenditures for the current year decreased by 3.6 per cent, from \$7,544.2 million to \$7,273.1 million, in line with the declining trend in peacekeeping budget and assessments. Increases in UNDOF, UNSOA, UNISFA, UNMISS, MINUSMA and UNLB were offset by decreases in all other missions.

Table IV.5 **Expenditures**(Millions of United States dollars)

Mission	2011/12	2012/13	Percentage change increase (decrease)
UNFICYP	57.6	55.1	(4.3)
UNDOF	48.2	53.5	110.0
UNIFIL	545.3	524.0	(3.9)
MINURSO	62.1	59.0	(5.0)
UNMIK	46.6	44.7	(4.1)
MONUSCO	1 382.3	1 344.8	(2.7)
UNMIL	523.0	496.5	(5.1)
UNOCI	625.1	573.4	(8.3)
MINUSTAH	739.8	629.2	(14.9)
UNMIS	134.0	_	(100.0)
UNMIT	192.3	101.6	(47.2)
UNAMID	1 615.8	1 415.7	(12.4)
UNSOA	287.7	412.6	43.4
UNISFA	161.1	257.8	60.0
UNMISS	721.1	838.4	16.3
UNSMIS	17.6	6.5	(63.1)

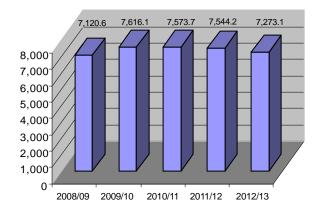
14-20920 **89/248** 

Mission	2011/12	2012/13	Percentage change increase (decrease)
MINUSMA	-	82.0	Not meaningful
UNLB — SDS	22.8	24.5	7.5
UNLB — other activities	64.3	68.6	6.7
Support account	344.8	329.7	(4.4)
Subtotal	7 591.5	7 317.6	(3.6)
Intermission elimination <sup>a</sup>	(47.3)	(44.5)	(5.9)
Total	7 544.2	7 273.1	(3.6)

<sup>&</sup>lt;sup>a</sup> Represents SDS replenishment recorded in peacekeeping missions and UNLB.

11. Figure IV.3 illustrates the trend in total expenditures for all peacekeeping operations for 2012/13 and the four preceding periods.

Figure IV.3 **United Nations peacekeeping operations expenditures**(Millions of United States dollars)



### F. Liquidity: available cash versus liabilities

#### 1. Active missions

12. Table IV.6 summarizes the available cash and liabilities at 30 June 2013 for each active peacekeeping mission as a measure of liquidity and provides a comparison with 30 June 2012.

Table IV.6 **Available cash versus liabilities as at 30 June 2013: active missions**(Millions of United States dollars)

Total	1 397.5	1 997.9	(600.4)	(588.2)
MINUSMA	_	82.2	(82.2)	-
UNSMIS	0.1	24.2	(24.1)	(18.9)
UNMISS	142.4	194.8	(52.4)	(93.9)
UNISFA	44.9	90.2	(45.3)	(18.1)
UNSOA	69.7	172.1	(102.4)	(44.7)
UNAMID	331.7	378.8	(47.1)	(2.3)
UNMIT	5.0	6.4	(1.4)	(25.7)
MINUSTAH	90.8	174.5	(83.7)	(41.0)
UNOCI	89.9	126.3	(36.4)	(126.8)
UNMIL	53.0	80.9	(27.9)	(57.3)
MONUSCO	302.5	377.5	(75.0)	(97.2)
UNMIK	5.3	33.0	(27.7)	(40.8)
MINURSO	3.9	22.3	(18.4)	(27.7)
UNIFIL	226.7	195.9	30.8	7.2
UNDOF	13.3	16.7	(3.4)	5.4
UNFICYP	18.3	22.1	(3.8)	(6.4)
Mission	(1)	(2)	(1)-(2)	30 June 2012
	Available cash <sup>a</sup>	Liabilities <sup>b</sup>	Excess/(shortfall) 30 June 2013	Excess/(shortfall)

<sup>&</sup>lt;sup>a</sup> Sum of cash and term deposits and cash pool.

13. Table IV.6 shows higher cash deficit in total for active peacekeeping missions at 30 June 2013 in comparison with the previous period. This is mainly due to a decreased receipt of assessments and the start-up of MINUSMA under commitment authority. Three active missions, MINURSO, UNMIK and UNSMIS, required borrowings from closed missions during 2012/13 in order to meet their immediate operational requirements (see table IV.9).

14. Table IV.7 indicates the claim period for which payments for troops, formed police units and contingent-owned equipment had been made by 30 June 2013. Payments for troops and formed police units were current for three missions (up to May or June 2013). The comparable number of missions in the prior year was nine. The deteriorated liquidity mentioned in the preceding paragraph led to a slowdown in payments for troops and formed police units. Payments for contingent-owned equipment were current for 10 missions (up to March 2013).

14-20920 **91/248** 

<sup>&</sup>lt;sup>b</sup> Represents total liabilities and does not include end-of-service liabilities.

Table IV.7
Status of payments for troops, formed police units and contingent-owned equipment as at 30 June 2013

Mission	Troops and formed police units paid up to	Contingent-owned equipment paid up to
UNFICYP	June 2012	June 2010
UNDOF	May 2013	March 2013
UNIFIL	May 2013	March 2013
MINURSO	February 2011	December 2010
UNMIK	Not applicable	Not applicable
MONUSCO	June 2013	March 2013
UNMIL	April 2013	March 2013
UNOCI	April 2013	March 2013
MINUSTAH	April 2013	March 2013
UNAMID	April 2013	March 2013
UNSOA	Not applicable	March 2013
UNISFA	April 2013	March 2013
UNMISS	February 2013	March 2013
UNSMIS	Not applicable	Not applicable
MINUSMA	Not applicable	Not applicable

#### 2. Closed missions

15. Table IV.8 summarizes cash available and total liabilities for closed missions with cash surpluses and those with cash deficits. As at 30 June 2013, cash surpluses totalled \$92.7 million and cash deficits totalled \$177.9 million. The increase in liquidity of closed missions with cash surpluses from 30 June 2012 to 30 June 2013 was due to the inclusion of UNMIS in this group and the repayment of loans by active missions.

Table IV.8 **Available cash versus liabilities as at 30 June 2013: closed missions**(Millions of United States dollars)

	Available cash <sup>a</sup>	$Liabilities^b$	Excess (shortfall) 30 June 2013	Evenes (aboutfull)	
Mission	(1)	(2)	(1)-(2)	Excess (shortfall) 30 June 2012	
Mission with cash surpluses:					
$UNMIS^c$	56.4	43.1	13.3	4.0	
MINURCAT	108.0	75.8	32.2	29.5	
UNOMIG	2.2	1.7	0.5	1.4	
UNMEE	3.6	1.7	1.9	1.9	
ONUB	2.6	1.3	1.3	0.6	
UNAMSIL/UNOMSIL	10.1	9.3	0.8	0.7	
UNMISET	3.9	2.2	1.7	1.6	
UNIKOM	1.3	1.2	0.1	0.1	
UNMIBH	5.2	4.6	0.6	0.5	
UNMOT	1.1	1.0	0.1	0.1	
MONUA/UNAVEM	15.0	5.5	9.5	6.4	
UNPREDEP	6.6	6.2	0.4	0.3	
UNTAES	5.4	5.0	0.4	0.4	
UNOMIL	1.9	1.7	0.2	0.2	
UNPF	55.3	$47.4^{d}$	7.9	8.8	
UNMIH	42.8	32.2	10.6	1.8	
UNAMIR/UNOMIR	16.3	5.9	10.4	4.1	
ONUSAL	1.5	1.3	0.2	0.2	
ONUMOZ	0.4	0.3	0.1	0.1	
UNMLT	_	_	_	_	
UNTAG	2.4	2.1	0.3	0.3	
UNIIMOG	1.9	1.7	0.2	0.1	
Subtotal	343.9	251.2	92.7	63.1	
Mission with cash deficits:					
UNSMIH/UNTMIH/MIPONUH	0.2	7.5	(7.3)	(7.3)	
MINURCA	0.1	23.9	(23.8)	(23.8)	
MINUGUA	_	0.1	(0.1)	(0.1)	
UNOSOM	0.1	15.6	(15.5)	(15.5)	
UNTAC	_	40.1	(40.1)	(40.1)	

14-20920 **93/248** 

Total	344.3	429.5	(85.2)	(114.2)
Subtotal	0.4	178.3	(177.9)	(177.3)
ONUC	_	46.9	(46.9)	(46.8)
UNEF (1956)	_	44.2	(44.2)	(43.7)
Mission	(1)	(2)	(1)-(2)	30 June 2012
	Available cash <sup>a</sup>	Liabilities <sup>b</sup>	Excess (shortfall) 30 June 2013	Excess (shortfall)

<sup>&</sup>lt;sup>a</sup> Sum of cash and term deposits and the cash pool.

16. Closed missions with cash surpluses continued to be the source of lending to active peacekeeping missions. During the current year, \$34 million were lent from two closed missions, UNPF (\$31 million) and MONUA (\$3 million), to three active missions, MINURSO (\$18 million), UNMIK (\$13 million) and UNSMIS (\$3 million). The outstanding loan balance as at 30 June 2013 amounted to \$51.8 million. The comparable amount as at 30 June 2012 was \$61.8 million. Details of these loans and repayments are shown in Table IV.9.

Table IV.9 **Loans from closed missions**(Millions of United States dollars)

То	From	Opening balance, 1 July 2012	Loan amount	Amount repaid	Closing balance, 30 June 2013	Month loaned	Month repaid
MINURCA	UNMIH	3.2	-	-	3.2	August 1999	
MINURCA	UNPF	0.3	_	_	0.3	August 1999	
UNSMIH	UNMIH	7.4	_	_	7.4	August 1999	
MINURSO	UNPF	4.0	_	4.0	_	November 2011	August 2012
MINURSO	UNPF	6.5	_	6.5	_	February 2012	August/October 2012
MINURSO	UNAMIR	6.0	_	6.0	_	June 2012	October 2012
MINURSO	UNPF		3.5	3.5	_	July 2012	January 2013
MINURSO	UNPF		5.5	1.5	4.0	December 2012	January 2013
MINURSO	UNPF		9.0		9.0	January 2013	
UNMIK	UNPF	0.5	_	0.5	_	April 2011	August 2012
UNMIK	UNPF	7.5	_	7.5	_	June 2011	August/October 2012
UNMIK	UNMIH	8.5	_	8.5	_	July 2011	October 2012
UNMIK	UNPF	6.0	_	_	6.0	November 2011	
UNMIK	UNPF	9.0	_	_	9.0	April 2012	
UNMIK	UNPF	_	4.5	_	4.5	July 2012	
UNMIK	UNPF	_	8.5	_	8.5	December 2012	

<sup>&</sup>lt;sup>b</sup> Represents total liabilities and does not include end-of-service liabilities.

<sup>&</sup>lt;sup>c</sup> Reclassified as a closed mission in 2012/13.

<sup>&</sup>lt;sup>d</sup> Excludes deferred credits of \$127.4 million, being expenditures reimbursable by Member States.

То	From	Opening balance, 1 July 2012	Loan amount	Amount repaid	Closing balance, 30 June 2013	Month loaned	Month repaid
UNSMIS	MONUA	3.0	-	3.0	_	June 2012	September 2012
UNSMIS	MONUA	_	3.0	3.0	_	July 2012	September 2012
Total		61.8	34.0	44.0	51.8		

### G. Peacekeeping Reserve Fund

- 17. During 2012/13 the Peacekeeping Reserve Fund provided \$13.5 million to UNSMIS, which was still outstanding at 30 June 2013.
- 18. As at 30 June 2013, the Fund had working capital funds of \$150.0 million and a cumulative surplus of \$2,083,500. In accordance with General Assembly resolution 67/287, \$1,245,800 of the cumulative surplus, representing the excess balance for the period ended 30 June 2012, will be applied to meet the requirements of the support account for peacekeeping operations for 2013/2014. The remaining surplus balance of \$837,700, representing the excess balance for the period ended 30 June 2013, is available for future utilization, as directed by the Assembly.

#### H. Support account for peacekeeping operations

19. Total expenditures amounted to \$329.7 million in 2012/13, a decrease of \$15.1 million or 4.4 per cent in comparison with 2011/12. The decrease was mostly due to the reduced funding for the Umoja system, which was \$9.9 million less than the previous year.

#### I. United Nations Logistics Base at Brindisi, Italy

- 20. Total expenditures of UNLB for the support of peacekeeping missions amounted to \$68.6 million, which was 6.8 per cent more than the previous year. UNLB also manages strategic deployment stocks. During 2012/13, \$50.0 million in the cumulative surplus of strategic deployment stocks was applied to the requirements of UNLB in accordance with General Assembly resolution 66/266, and stocks with an estimated replacement value of \$46.3 million were deployed to various peacekeeping and political missions.
- 21. The value of strategic deployment stocks as at 30 June 2013 was \$91.4 million, including \$2.6 million of stocks which were shipped but not yet received by the missions, \$3.2 million of stocks which were committed for shipment to missions and 0.6 million in the receipt and inspection process. Therefore, the value of strategic deployment stocks available for immediate deployment as at 30 June 2013 was \$85 million.

14-20920 **95/248** 

### J. Liabilities for end-of-service and post-retirement benefits

- 22. The total accrued liabilities for peacekeeping operations for the end-of-service and post retirement benefits totalled \$1,183.1 million, comprising \$114.7 million for unused vacation days, \$171.4 million for repatriation benefits and \$897.0 million for after-service health insurance benefits. The liabilities for unused vacation days and repatriation benefits are shown in individual financial statements, whereas the liabilities for after-service health insurance are shown in statement XXIII.
- 23. The overall United Nations liabilities for after-service health insurance as at 31 December 2011 were determined through an actuarial valuation. The amount pertaining to peacekeeping operations was \$768.6 million. This amount was rolled forward to 30 June 2013, to \$896.9 million. The comparable amount as at 30 June 2012 was \$827.4 million. The increase was mainly attributable to the service cost increase.

#### Annex

## **Supplementary information**

1. The present annex provides supplementary information that the Secretary-General is required to report.

#### Write-off of losses of cash and receivables

2. In accordance with financial rule 106.8, losses of cash and receivables amounting to \$12,927,995 were written off during the current period. A summary statement of losses was provided to the Board of Auditors in accordance with financial regulation 6.5.

#### Write-off of losses of property

3. In accordance with financial rule 106.9, property with an original cost of \$38,109,178 was written off during the current period. The breakdown was as follows:

(United	States	dollars	)
---------	--------	---------	---

	Original cost
Damages/accidents	6 916 243
Losses/thefts	10 629 510
Malfunctions	7 545 424
Inventory discrepancies and other	13 018 001
Total	38 109 178

- 4. The write-offs bring the recorded balances of properties to the same levels as those shown in the property records for the actual quantities on hand.
- 5. The original cost of all non-expendable property on hand as at 30 June 2013 was \$2,280,347,148, as also reported in note 13 to the financial statements. A summary statement showing the original cost of property write-offs was provided to the Board of Auditors in accordance with financial regulation 6.5.

14-20920 **97/248** 

# **Chapter V**

Financial statements for the 12-month period from 1 July 2012 to 30 June 2013

#### Statement I

# Summary of United Nations peacekeeping operations<sup>a</sup>

Statement of income and expenditure and changes in reserves and fund balances for the period from 1 July 2012 to 30 June 2013 as at 30 June 2013

(Thousands of United States dollars)

		Peacekeeping Reserve Fund,			Total for t	the period	
	Total active operations	programme support, UNLB, after-service health insurance	Total completed operations	All peacekeeping funds eliminations	1 July 2012 to 30 June 2013	1 July 2011 to 30 June 2012	
Income							
Assessed contributions	7 257 894	_	_	_	7 257 894	7 923 213	
Voluntary contributions	30 274	-	-	_	30 274	32 351	
Allocation from other funds	_	351 551	-	(349 811)	1 740	9 025	
Interest income	12 203	1 846	2 501	_	16 550	27 367	
Other/miscellaneous income	27 042	494	1 219	_	28 755	31 501	
Total income	7 327 413	353 891	3 720	(349 811)	7 335 213	8 023 457	
Total expenditure <sup>b</sup>	7 197 661	422 823	_	(347 337)	7 273 147	7 544 235	
Excess (shortfall) of income over expenditure	129 752	(68 932)	3 720	(2 474)	62 066	479 222	
Non-budgeted accrued expenses for end-of-service and post-retirement liabilities <sup>c</sup>	26 936	(67 432)	517	_	(39 979)	(433 369)	
Prior-period adjustments	(3 332)	(2)	(13 045)	_	(16 379)	(978)	
Net excess (shortfall) of income over expenditure	153 356	(136 366)	(8 808)	(2 474)	5 708	44 875	
Cancellation of prior-period obligations	94 031	2 430	1 647	-	98 108	148 585	
Credits returned to Member States	(437 782)	_	(40 025)	_	(477 807)	(678 316)	
Transfer to other funds	_	(2 474)	_	2 474	_	-	
Reserves and fund balances, beginning of period	352 027 <sup>d</sup>	(583 885)	<b>579 253</b> <sup>d</sup>	-	347 395	832 251	
Reserves and fund balances, end of period	161 632	(720 295)	532 067		(26 596)	347 395	

<sup>&</sup>lt;sup>a</sup> See note 4.

The accompanying notes are an integral part of the financial statements.

14-20920 **99/248** 

<sup>&</sup>lt;sup>b</sup> Schedule 1.

<sup>&</sup>lt;sup>c</sup> Represents net increase in accrued end-of-service and post-retirement liabilities during the current period.

<sup>&</sup>lt;sup>d</sup> Restated to reflect the transfer of UNMIS from active operations to completed operations in the current period. Accordingly, its reserves and fund balances of \$65,363,605 as of 1 July 2012 have been transferred from the "Total active operations" column to the "Total completed operations" column.

Statement II

Summary of United Nations peacekeeping operations<sup>a</sup>

Statement of assets, liabilities and reserves and fund balances as at 30 June 2013

(Thousands of United States dollars)

		Peacekeeping Reserve Fund,			Tot	al
	Total active operations	programme support, UNLB, after-service health insurance	Total completed operations	All peacekeeping funds eliminations	2013	2012
Assets						
Cash and term deposits	52 826	1 139	1 801	_	55 766	46 695
Cash pool <sup>b</sup>	1 344 642	221 211	342 468	_	1 908 321	2 331 953
Assessed contributions receivable from Member States <sup>c</sup>	822 132	4	544 840	_	1 366 976	1 385 130
Special accounts for unpaid assessed contributions	55 552	_	11 962	_	67 514	67 514
Voluntary contributions receivable	8 890	_	_	_	8 890	8 853
Accounts receivable from Member States	5 733	540	$127  646^d$	_	133 919	142 747
Other accounts receivable	80 282	3 829	3 451	(19 823)	67 739	64 936
Inter-fund balances receivable	19 969	45 986	2 353	(68 308)	_	-
Due from other peacekeeping funds	_	26 320	51 816	(78 136)	_	-
Deferred charges	6 443	2 398	2	_	8 843	9 179
Other assets	817	-	2 849	_	3 666	3 002
Total assets	2 397 286	301 427	1 089 188	(166 267)	3 621 634	4 060 009
Liabilities						
Contributions or payments received in advance	10 410	_	15 625	_	26 035	15 239
Unliquidated obligations	793 089	28 140	6 396	_	827 625	1 017 470
Accounts payable to Member States	752 722	_	320 214	_	1 072 936	1 114 371
Other accounts payable	270 915	17 929	1 796	(19 823)	270 817	209 639
Inter-fund balances payable	108 463	30 420	601	(68 308)	71 176	16 043
Due to other peacekeeping funds	54 500	_	23 636	(78 136)	_	-
Voluntary contributions held in suspense	7 711	_	_	_	7 711	7 711
Deferred credits	28	_	$127 \; 380^d$	_	127 408	127 691
Due to United Nations Special Account	-	_	3 329	_	3 329	3 329
Due to United Nations Bond Account	_	_	44 048	_	44 048	44 048
Other liabilities	103	_	13 909	_	14 012	13 919
End-of-service and post-retirement liabilities <sup>e</sup>	237 713	945 233	187	_	1 183 133	1 143 154
Total liabilities	2 235 654	1 021 722	557 121	(166 267)	3 648 230	3 712 614

		Peacekeeping Reserve Fund.		Total		
	Total active operations	programme support, UNLB, after-service health insurance	Total completed operations	All peacekeeping funds eliminations	2013	2012
Reserves and fund balances						
Working capital funds	_	150 000	_	_	150 000	150 000
Authorized retained surplus	55 552	-	55 821	_	111 373	111 373
Cumulative surplus — strategic deployment stock activities	_	72 341	_	_	72 341	99 148
Cumulative surplus	343 793	2 597	476 433	_	822 823	1 130 028
Deficit — end-of-service and post-retirement liabilities	(237 713)	(945 233)	(187)	_	(1 183 133)	(1 143 154)
Total reserves and fund balances	161 632	(720 295)	532 067	_	(26 596)	347 395
Total liabilities and reserves and fund balances	2 397 286	301 427	1 089 188	(166 267)	3 621 634	4 060 009

<sup>&</sup>lt;sup>a</sup> See note 4.

The accompanying notes are an integral part of the financial statements.

14-20920 **101/248** 

<sup>&</sup>lt;sup>b</sup> See note 2 (k) (ii) and note 10.

<sup>&</sup>lt;sup>c</sup> Includes assessed contributions unpaid irrespective of collectability.

<sup>&</sup>lt;sup>d</sup> In accordance with General Assembly resolution 51/12 A, includes expenditures totalling \$127,379,954, which are reimbursable by Member States as detailed in the report of the Secretary-General (A/54/803). The equivalent amount is also included in deferred credits. See statement XL.

<sup>&</sup>lt;sup>e</sup> Represents accrued liabilities for unused vacation days of \$114,692,257, for repatriation benefits of \$171,450,076 and for after-service health insurance of \$896,991,000. See note 15.

#### **Statement III**

# Summary of United Nations peacekeeping operations<sup>a</sup>

Statement of cash flows for the period from 1 July 2012 to 30 June 2013 as at 30 June 2013

(Thousands of United States dollars)

	Period	
	1 July 2012 to 30 June 2013	1 July 2011 to 30 June 2012
Cash flows from operating activities		
Net excess (shortfall) of income over expenditure (Statement I)	5 708	44 875
(Increase) decrease in assessed contributions receivable	18 154	127 979
(Increase) decrease in voluntary contributions receivable	(37)	325
(Increase) decrease in accounts receivable from Member States	8 828	(136)
(Increase) decrease in other accounts receivable	(2 803)	(19 082)
(Increase) decrease in deferred charges	336	859
(Increase) decrease in other assets	(664)	(58)
Increase (decrease) in contributions or payments received in advance	10 796	(103 569)
Increase (decrease) in unliquidated obligations	(189 845)	(134 164)
Increase (decrease) in accounts payable to Member States	(41 435)	91 965
Increase (decrease) in other accounts payable	61 178	27 076
Increase (decrease) in inter-fund balances payable	55 133	(19 897)
Increase (decrease) in deferred credits	(283)	216
Increase (decrease) in other liabilities	93	(4 274)
Increase (decrease) in end-of-service and post-retirement liabilities	39 979	433 369
Less: Interest income	(16 549)	(27 367)
Net cash flows from operating activities	(51 411)	418 117
Cash flows from investing activities		
Interest income	16 549	27 367
Net cash flows from investing activities	16 549	27 367
Cash flows from financing activities		
Cancellation of prior-period obligations	98 108	148 585
Credits to Member States	(477 807)	(678 316)
Net cash flows from financing activities	(379 699)	(529 731)
Net increase (decrease) in cash and term deposits and cash pool	(414 561)	(84 247)
Cash and term deposits and cash pool, beginning of period	2 378 648	2 462 895
Cash and term deposits and cash pool, end of period	1 964 087	2 378 648

<sup>&</sup>lt;sup>a</sup> See note 4.

The accompanying notes are an integral part of the financial statements.

#### **Statement IV**

# United Nations Peacekeeping Force in Cyprus (UNFICYP)<sup>a</sup>

Statement of income and expenditure and changes in reserves and fund balances for the period from 1 July 2012 to 30 June 2013 as at 30 June 2013

(Thousands of United States dollars)

	Period		
	1 July 2012- 30 June 2013	1 July 2011- 30 June 2012	
Income			
Assessed contributions <sup>b</sup>	32 252	34 507	
Voluntary contributions <sup>c</sup>	25 716	26 891	
Interest income	52	68	
Other/miscellaneous income <sup>d</sup>	398	(230)	
Total income	58 418	61 236	
Total expenditure (schedule 2)	57 485	61 209	
Excess (shortfall) of income over expenditure	933	27	
Non-budgeted accrued expenses for end-of-service liabilities <sup>e</sup>	49	189	
Net excess (shortfall) of income over expenditure	982	216	
Cancellation of prior-period obligations	232	294	
Credits returned to Member States <sup>f</sup>	(250)	(1 805)	
Reserves and fund balances, beginning of period	17 507	18 802	
Reserves and fund balances, end of period <sup>g</sup>	18 471	17 507	

14-20920 **103/248** 

## **Statement IV (concluded)**

# **United Nations Peacekeeping Force in Cyprus (UNFICYP)**

Statement of assets, liabilities and reserves and fund balances as at 30 June 2013 (Thousands of United States dollars)

	2013	2012
Assets		
Cash and term deposits	1 817	1 074
Cash pool <sup>h</sup>	16 445	8 663
Assessed contributions receivable from Member States <sup>b</sup>	15 835	14 608
Voluntary contributions receivable from Member States <sup>i</sup>	8 890	8 853
Accounts receivable from Member States	34	69
Other accounts receivable	327	190
Deferred charges	125	114
Total assets	43 473	33 571
Liabilities		
Contributions or payments received in advance	73	_
Unliquidated obligations — current period	3 598	4 564
Unliquidated obligations — prior periods	406	409
Accounts payable to Member States	17 149	7 601
Other accounts payable	181	136
Inter-fund balances payable	739	449
End-of-service liabilities <sup>j</sup>	2 856	2 905
Total liabilities	25 002	16 064
Reserves and fund balances		
Cumulative surplus	21 327	20 412
Deficit — end-of-service liabilities	(2 856)	(2 905)
Total reserves and fund balances	18 471	17 507
Total liabilities and reserves and fund balances	43 473	33 571

(Footnotes on following page)

#### (Footnotes to Statement IV)

- <sup>e</sup> Represents net decrease in accrued end-of-service liabilities during the current period.
- f Under the terms of General Assembly resolution 67/272, the total credits returned to Member States were \$250,100 for the period ended 30 June 2012. Of the total, \$138,222 was returned to Member States in respect of their assessments, and amounts of \$83,367 and \$28,511 were returned to Cyprus and Greece, respectively, with regard to their voluntary contributions in cash.
- Sunder the terms of General Assembly resolution 47/236 and as reconfirmed in General Assembly resolution 61/233B, obligations recorded for the period from 27 March 1964 to 15 June 1993 in the UNFICYP account are limited to the availability of funds in the special account through voluntary contributions. From the inception of the mission to 15 June 1993, the cumulative obligations to be financed from such voluntary contributions as at 30 June 2013 totalled \$211,793,102. The change from the comparable figure as at 30 June 2012 is due to exchange rate movements. See note 5.
- h Represents share of the cash pool and comprises cash and term deposits of \$2,211,891, short-term investments of \$5,456,980 (fair value \$5,460,332), long-term investments of \$8,737,637 (fair value \$8,733,205) and accrued interest receivable of \$38,079. See note 10.
- Represents voluntary contributions receivable in cash in respect of the period ended 30 June 2013 of \$3,221,489 from Greece, and voluntary contributions receivable in respect of the period prior to 15 June 1993 of \$2,707,500 and DKr 16,930,100 (equivalent \$2,960,843) from Austria and Denmark, respectively.
- J Represents accrued liabilities for unused vacation days of \$1,352,155 and for repatriation benefits of \$1,503,898. See note 15.

The accompanying notes are an integral part of the financial statements.

14-20920 105/248

<sup>&</sup>lt;sup>a</sup> See note 2.

<sup>&</sup>lt;sup>b</sup> Includes unpaid assessed contributions irrespective of collectability.

<sup>&</sup>lt;sup>c</sup> Includes voluntary contributions in cash of \$18,216,333 from Cyprus and \$6,500,000 from Greece, for which budgetary provisions were made. In addition, voluntary contributions in kind amounting to \$999,194 were received from Cyprus for maintenance personnel, materials and rations, for which budgetary provisions were made.

d Includes exchange gain of \$215,449 resulting from currency exchange adjustment for voluntary contribution receivable denominated in Danish krone in respect of the period prior to 15 June 1993.

## Statement V

# **United Nations Emergency Force (UNEF) 1973 and United Nations Disengagement Observer Force (UNDOF)**<sup>a</sup>

Statement of income and expenditure and changes in reserves and fund balances for the period from 1 July 2012 to 30 June 2013 as at 30 June 2013

(Thousands of United States dollars)

	Period	1
	1 July 2012- 30 June 2013	1 July 2011- 30 June 2012
Income		
Assessed contributions <sup>b</sup>	55 494	53 753
Interest income	104	130
Other/miscellaneous income	88	118
Total income	55 686	54 001
Total expenditure (schedule 3)	55 489	51 470
Excess (shortfall) of income over expenditure	197	2 531
Non-budgeted accrued expenses for end-of-service liabilities <sup>c</sup>	(284)	(28)
${\bf Prior-period\ adjustments}^d$	(193)	-
Net excess (shortfall) of income over expenditure	(280)	2 503
Cancellation of prior-period obligations	664	338
Credits returned to Member States <sup>e</sup>	(2 869)	(1 216)
Reserves and fund balances, beginning of period	57 173	55 548
Reserves and fund balances, end of period	54 688	57 173

## Statement V (concluded)

# **United Nations Emergency Force (UNEF) 1973 and United Nations Disengagement Observer Force (UNDOF)**

Statement of assets, liabilities and reserves and fund balances as at 30 June 2013 (Thousands of United States dollars)

	2013	2012
Assets		
Cash and term deposits <sup>f</sup>	1 260	1 525
Cash pool <sup>g</sup>	12 049	15 059
Assessed contributions receivable from Member States <sup>b</sup>	23 559	14 059
Special account for unpaid assessed contributions pursuant to General Assembly resolution 36/116 A <sup>h</sup>	35 987	35 987
Accounts receivable from Member States	41	252
Other accounts receivable	819	509
Inter-fund balances receivable	_	765
Deferred charges	176	213
Total assets	73 891	68 369
Liabilities		
Contributions or payments received in advance	47	2
Unliquidated obligations — current period	10 396	6 495
Accounts payable to Member States	2 805	1 875
Other accounts payable	3 188	582
Inter-fund balances payable	241	-
End-of-service liabilities <sup>i</sup>	2 526	2 242
Total liabilities	19 203	11 196
Reserves and fund balances		
Authorized retained surplus <sup>j</sup>	35 987	35 987
Cumulative surplus	21 227	23 428
Deficit — end-of-service liabilities	(2 526)	(2 242)
Total reserves and fund balances	54 688	57 173
Total liabilities and reserves and fund balances	73 891	68 369

(Footnotes on following page)

14-20920 **107/248** 

#### (Footnotes to Statement V)

The accompanying notes are an integral part of the financial statements.

<sup>&</sup>lt;sup>a</sup> See notes 2 and 3.

<sup>&</sup>lt;sup>b</sup> Includes unpaid assessed contributions irrespective of collectability.

<sup>&</sup>lt;sup>c</sup> Represents net increase in accrued end-of-service liabilities during the current period.

<sup>&</sup>lt;sup>d</sup> Represents write-off of accounts receivable from Member States of \$184,699 for unreimbursed taxes and other accounts receivable of \$7,902.

<sup>&</sup>lt;sup>e</sup> Under the terms of General Assembly resolution 67/278, the total assessment on Member States was reduced by \$2,869,300, comprising unencumbered balance and other income for the period ended 30 June 2012.

f Includes non-convertible Syrian pounds equivalent to \$199,101.

<sup>&</sup>lt;sup>g</sup> Represents share of the cash pool and comprises cash and term deposits of \$1,620,608, short-term investments of \$3,998,219 (fair value \$4,000,674), long-term investments of \$6,401,889 (fair value \$6,398,642) and accrued interest receivable of \$27,899. See note 10.

<sup>&</sup>lt;sup>h</sup> See note 3 (b).

<sup>&</sup>lt;sup>i</sup> Represents accrued liabilities for unused vacation days of \$1,058,402 and for repatriation benefits of \$1,467,201. See note 15.

<sup>&</sup>lt;sup>j</sup> See note 6.

#### **Statement VI**

## United Nations Interim Force in Lebanon (UNIFIL)<sup>a</sup>

Statement of income and expenditure and changes in reserves and fund balances for the period from 1 July 2012 to 30 June 2013 as at 30 June 2013

(Thousands of United States dollars)

	Period	l
	1 July 2012- 30 June 2013	1 July 2011- 30 June 2012
Income		
Assessed contributions <sup>b</sup>	546 903	580 332
Interest income	1 773	3 000
Other/miscellaneous income	782	936
Total income	549 458	584 268
Total expenditure (schedule 4)	546 895	580 164
Excess (shortfall) of income over expenditure	2 563	4 104
Non-budgeted accrued expenses for end-of-service liabilities <sup>c</sup>	689	(2 231)
Prior-period adjustments	(8)	(1)
Net excess (shortfall) of income over expenditure	3 244	1 872
Cancellation of prior-period obligations	4 449	2 569
Credits returned to Member States <sup>d</sup>	(6 672)	(28 875)
Reserves and fund balances, beginning of period	72 085	96 519
Reserves and fund balances, end of period	73 106	72 085

14-20920 **109/248** 

## Statement VI (concluded)

# **United Nations Interim Force in Lebanon (UNIFIL)**

Statement of assets, liabilities and reserves and fund balances as at 30 June 2013 (Thousands of United States dollars)

	2013	2012
Assets		
Cash and term deposits	4 998	1 701
Cash pool <sup>e</sup>	221 721	228 259
Assessed contributions receivable from Member States <sup>b</sup>	33 564	39 443
Special account for unpaid assessed contributions pursuant to General Assembly resolution $36/116 \text{ A}^f$	19 565	19 565
Accounts receivable from Member States	3 453	3 321
Other accounts receivable	2 144	1 990
Inter-fund balances receivable	1 927	-
Deferred charges	1 062	641
Other assets	21	-
Total assets	288 455	294 920
Liabilities		
Contributions or payments received in advance	576	148
Unliquidated obligations — current period	30 233	75 900
Unliquidated obligations — prior periods	5 239	62 918
Accounts payable to Member States	143 067	45 946
Other accounts payable	9 162	9 306
Inter-fund balances payable	_	865
Voluntary contributions held in suspense <sup>g</sup>	7 711	7 711
Other liabilities	9	_
End-of-service liabilities <sup>h</sup>	19 352	20 041
Total liabilities	215 349	222 835
Reserves and fund balances		
Authorized retained surplus <sup>i</sup>	19 565	19 565
Cumulative surplus	72 893	72 561
Deficit — end-of-service liabilities	(19 352)	(20 041)
Total reserves and fund balances	73 106	72 085
Total liabilities and reserves and fund balances	288 455	294 920

(Footnotes on following page)

#### (Footnotes to Statement VI)

The accompanying notes are an integral part of the financial statements.

14-20920 111/248

<sup>&</sup>lt;sup>a</sup> See notes 2 and 3.

b Includes unpaid assessed contributions irrespective of collectability.

<sup>&</sup>lt;sup>c</sup> Represents net decrease in accrued end-of-service liabilities during the current period.

<sup>&</sup>lt;sup>d</sup> Under the terms of General Assembly resolution 67/279, the total assessment on Member States was reduced by \$6,672,000 comprising unencumbered balance and other income for the period ended 30 June 2012.

<sup>&</sup>lt;sup>e</sup> Represents share of the cash pool and comprises cash and term deposits of \$29,822,781, short-term investments of \$73,576,107 (fair value \$73,621,300), long-term investments of \$117,808,989 (fair value \$117,749,239) and accrued interest receivable of \$513,412. See note 10.

f See note 3 (c).

Received from Luxembourg and Switzerland.

Represents accrued end-of-service liabilities for unused vacation days of \$8,988,515 and for repatriation benefits of \$10,363,804. See note 15.

<sup>&</sup>lt;sup>i</sup> See note 7.

#### **Statement VII**

# United Nations Mission for the Referendum in Western Sahara (MINURSO) $^a$

Statement of income and expenditure and changes in reserves and fund balances for the period from 1 July 2012 to 30 June 2013 as at 30 June 2013

(Thousands of United States dollars)

	Period	
	1 July 2012- 30 June 2013	1 July 2011- 30 June 2012
Income		
Assessed contributions <sup>b</sup>	60 797	65 398
Voluntary contributions <sup>c</sup>	2 461	2 072
Interest income	43	56
Other/miscellaneous income	374	113
Total income	63 675	67 639
Total expenditure (schedule 5)	61 486	66 020
Excess (shortfall) of income over expenditure	2 189	1 619
Non-budgeted accrued expenses for end-of-service liabilities <sup>d</sup>	(4)	(816)
Prior-period adjustments	(14)	-
Net excess (shortfall) of income over expenditure	2 171	803
Cancellation of prior-period obligations	611	383
Credits returned to Member States <sup>e</sup>	(2 002)	(1 138)
Reserves and fund balances, beginning of period	23 818	23 770
Reserves and fund balances, end of period	24 598	23 818

# Statement VII (concluded)

# **United Nations Mission for the Referendum in Western Sahara (MINURSO)**

Statement of assets, liabilities and reserves and fund balances as at 30 June 2013 (Thousands of United States dollars)

	2013	2012
Assets		
Cash and term deposits	461	412
Cash pool <sup>f</sup>	3 481	1 462
Assessed contributions receivable from Member States <sup>b</sup>	46 837	50 800
Accounts receivable from Member States	329	312
Other accounts receivable	275	317
Deferred charges	68	60
Total assets	51 451	53 363
Liabilities		
Contributions or payments received in advance	60	1
Unliquidated obligations — current period	3 240	5 459
Accounts payable to Member States	1 883	1 207
Other accounts payable	2 421	1 660
Inter-fund balances payable	1 685	158
Due to United Nations Peace Forces	13 000	10 500
End-of-service liabilities <sup>g</sup>	4 564	4 560
Total liabilities	26 853	23 545
Reserves and fund balances		
Cumulative surplus	29 162	34 378
Deficit — end-of-service liabilities	(4 564)	(4 560)
Total reserves and fund balances	24 598	29 818
Total liabilities and reserves and fund balances	51 451	53 363

(Footnotes on following page)

14-20920 113/248

#### (Footnotes to Statement VII)

The accompanying notes are an integral part of the financial statements.

<sup>&</sup>lt;sup>a</sup> See note 2.

b Includes unpaid assessed contributions irrespective of collectability.

<sup>&</sup>lt;sup>c</sup> Represents voluntary contributions in kind from Morocco and Algeria amounting to \$2,069,798 and \$391,534, respectively, for meals, fuel and other miscellaneous services, for which budgetary provisions have been made.

Represents net increase in accrued end-of-service liabilities during the current period.

<sup>&</sup>lt;sup>e</sup> Under the terms of General Assembly resolution 67/283, the total assessment on Member States was reduced by \$2,001,900, comprising unencumbered balance and other income for the period ended 30 June 2012.

FRepresents share of the cash pool and comprises cash and term deposits of \$468,269, short-term investments of \$1,155,271 (fair value \$1,155,980), long-term investments of \$1,849,803 (fair value \$1,848,864) and accrued interest receivable of \$8,061. See note 10.

Represents accrued liabilities for unused vacation days of \$1,351,885 and for repatriation benefits of \$3,212,389. See note 15.

#### **Statement VIII**

## United Nations Interim Administration Mission in Kosovo (UNMIK)<sup>a</sup>

Statement of income and expenditure and changes in reserves and fund balances for the period from 1 July 2012 to 30 June 2013 as at 30 June 2013

(Thousands of United States dollars)

	Period	d
	1 July 2012- 30 June 2013	1 July 2011- 30 June 2012
Income		
Assessed contributions <sup>b,c</sup>	50 695	47 802
Interest income	54	65
Other/miscellaneous income	1 027	483
Total income	51 776	48 350
Total expenditure (schedule 6)	46 769	49 475
Excess (shortfall) of income over expenditure	5 007	(1 125)
Non-budgeted accrued expenses for end-of-service liabilities <sup>d</sup>	926	(989)
Prior-period adjustments <sup>e</sup>	(74)	-
Net excess (shortfall) of income over expenditure	5 859	(2 114)
Cancellation of prior-period obligations	68	358
Credits returned to Member States <sup>f</sup>	(906)	(1 509)
Reserves and fund balances, beginning of period	(3 926)	(661)
Reserves and fund balances, end of period	1 095	(3 926)

14-20920 115/248

#### **Statement VIII (concluded)**

#### **United Nations Interim Administration Mission in Kosovo (UNMIK)**

Statement of assets, liabilities and reserves and fund balances as at 30 June 2013 (Thousands of United States dollars)

	2013	2012
Assets		
Cash and term deposits	993	282
Cash pool <sup>g</sup>	4 325	2 726
Assessed contributions receivable from Member States <sup>b</sup>	34 150	36 565
Accounts receivable from Member States	1	25
Other accounts receivable	298	215
Deferred charges	83	55
Total assets	39 850	39 868
Liabilities		
Contributions or payments received in advance	45	23
Unliquidated obligations — current period	2 358	954
Unliquidated obligations — prior periods	185	185
Accounts payable to Member States	775	1 194
Other accounts payable	622	2 818
Due to United Nations Peace Forces	28 000	23 000
Due to United Nations Mission in Haiti	-	8 500
Inter-fund balances payable	956	380
End-of-service liabilities <sup>h</sup>	5 814	6 740
Total liabilities	38 755	43 794
Reserves and fund balances		
Cumulative surplus	6 909	2 814
Deficit — end-of-service liabilities	(5 814)	(6 740)
Total reserves and fund balances	1 095	(3 926)
Total liabilities, reserves and fund balances	39 850	39 868

a See note 2

The accompanying notes are an integral part of the financial statements.

<sup>&</sup>lt;sup>b</sup> Includes unpaid assessed contributions irrespective of collectability.

<sup>&</sup>lt;sup>c</sup> Comprises \$49,022,100 for the period from 1 July 2012 to 30 June 2013 in accordance with General Assembly resolution 66/274 and \$1,673,100 for the period from 1 July 2011 to 30 June 2012 in accordance with General Assembly resolution 67/276.

Represents net decrease in accrued end-of-service liabilities during the current period.

<sup>&</sup>lt;sup>e</sup> Represents write-off of accounts receivable from staff and military personnel of \$54,721 and uncollectable fees of \$18,870 from Kosovo Property Agency.

<sup>&</sup>lt;sup>f</sup> Under the terms of General Assembly resolution 67/276, the total assessment on Member States was decreased by \$905,900 representing other income for the period ended 30 June 2012.

<sup>&</sup>lt;sup>g</sup> Represents share of the cash pool and comprises cash and term deposits of \$581,732, short-term investment of \$1,435,197 (fair value \$1,436,197), long-term investments of \$2,298,016 (fair value \$2,296,851) and accrued interest receivable of \$10,015. See note 10.

<sup>&</sup>lt;sup>h</sup> Represents accrued end-of-service liabilities for unused vacation days of \$1,815,836 and for repatriation benefits of \$3,997,887. See note 15.

#### **Statement IX**

# United Nations Organization Stabilization Mission in the Democratic Republic of the Congo $(MONUSCO)^a$

Statement of income and expenditure and changes in reserves and fund balances for the period from 1 July 2012 to 30 June 2013 as at 30 June 2013

(Thousands of United States dollars)

	Period	d
	1 July 2012- 30 June 2013	1 July 2011- 30 June 2012
Income		
Assessed contributions <sup>b</sup>	1 402 278	1 577 099
Voluntary contributions <sup>c</sup>	2 044	3 335
Interest income	2 443	3 531
Other/miscellaneous income	5 004	3 186
Total income	1 411 769	1 587 151
Total expenditure (schedule 7)	1 403 517	1 472 896
Excess (shortfall) of income over expenditure	8 252	114 255
Non-budgeted accrued expenses for end-of-service liabilities <sup>d</sup>	2 317	(6 562)
Prior-period adjustments <sup>e</sup>	(646)	(6)
Net excess (shortfall) of income over expenditure	9 923	107 687
Cancellation of prior-period obligations	15 798	12 863
Credits returned to Member States <sup>f</sup>	(127 112)	(34 762)
Reserves and fund balances, beginning of period	77 356	8 432
Reserves and fund balances, end of period	(24 035)	77 356

14-20920 117/248

## **Statement IX (concluded)**

# **United Nations Organization Stabilization Mission in the Democratic Republic of the Congo (MONUSCO)**

Statement of assets, liabilities and reserves and fund balances as at 30 June 2013 (Thousands of United States dollars)

	2013	2012
Assets		
Cash and term deposits	8 372	18 356
Cash pool <sup>g</sup>	294 108	193 027
Assessed contributions receivable from Member States <sup>b</sup>	81 189	156 357
Accounts receivable from Member States	230	253
Other accounts receivable	15 630	16 779
Deferred charges	1 019	1 129
Other assets	468	81
Total assets	401 016	385 982
Liabilities		
Contributions or payments received in advance	1 376	83
Unliquidated obligations — current period	127 055	144 336
Unliquidated obligations — prior periods	22 806	21 162
Accounts payable to Member States	165 362	60 582
Other accounts payable	48 869	24 877
Inter-fund balances payable	11 923	7 527
Deferred credits	28	110
Other liabilities	10	10
End-of-service liabilities <sup>h</sup>	47 622	49 939
Total liabilities	425 051	308 626
Reserves and fund balances		
Cumulative surplus	23 587	127 295
Deficit — end-of-service liabilities	(47 622)	(49 939)
Total reserves and fund balances	(24 035)	77 356
Total liabilities and reserves and fund balances	401 016	385 982

(Footnotes on following page)

#### (Footnotes to Statement IX)

- <sup>g</sup> Represents share of the cash pool and comprises cash and term deposits of \$39,559,232, short-term investments of \$97,597,009 (fair value \$97,656,955), long-term investments of \$156,270,906 (fair value \$158,191,650) and accrued interest receivable of \$681,030. See note 10.
- <sup>h</sup> Represents accrued liabilities for unused vacation days of \$19,475,694 and for repatriation benefits of \$28,146,316. See note 15.

The accompanying notes are an integral part of the financial statements.

14-20920 **119/248** 

<sup>&</sup>lt;sup>a</sup> See note 2.

b Includes unpaid assessed contributions irrespective of collectability.

<sup>&</sup>lt;sup>c</sup> Represents voluntary contributions in kind received from Foundation Hirondelle for the operation of Radio Okapi, for which budgetary provisions were made.

d Represents net decrease in accrued end-of-service liabilities during the current period.

<sup>&</sup>lt;sup>e</sup> Represents write-off of accounts receivable from vendors of \$426,535, from staff and military personnel of \$127,197 and advances for quick-impact projects of \$50,749, and prior period expenditures for staff costs of \$41,065.

Junder the terms of General Assembly resolution 67/273, the total assessment on Member States was reduced by \$127,111,800, comprising unencumbered balance and other income in respect of the period ended 30 June 2012.

#### **Statement X**

# United Nations Mission in Liberia (UNMIL)<sup>a</sup>

Statement of income and expenditure and changes in reserves and fund balances for the period from 1 July 2012 to 30 June 2013 as at 30 June 2013

(Thousands of United States dollars)

	Period	d
	1 July 2012- 30 June 2013	1 July 2011- 30 June 2012
Income		
Assessed contributions <sup>b</sup>	518 087	559 147
Voluntary contributions <sup>c</sup>	53	53
Interest income	537	854
Other/miscellaneous income	2 974	4 345
Total income	521 651	564 399
Total expenditure (schedule 8)	518 135	556 557
Excess (shortfall) of income over expenditure	3 516	7 842
Non-budgeted accrued expenses for end-of-service liabilities <sup>d</sup>	2 735	(6 577)
Prior-period adjustments <sup>e</sup>	(188)	(13)
Net excess (shortfall) of income over expenditure	6 063	1 252
Cancellation of prior-period obligations	3 421	3 633
Credits returned to Member States <sup>f</sup>	(11 462)	(22 310)
Reserves and fund balances, beginning of period	(11 478)	5 947
Reserves and fund balances, end of period	(13 456)	(11 478)

### Statement X (concluded)

#### **United Nations Mission in Liberia (UNMIL)**

Statement of assets, liabilities and reserves and fund balances as at 30 June 2013 (Thousands of United States dollars)

	2013	2012
Assets		
Cash and term deposits	552	2 419
Cash pool <sup>g</sup>	52 398	56 745
Assessed contributions receivable from Member States <sup>b</sup>	29 934	41 197
Other accounts receivable	4 250	4 027
Deferred charges	464	652
Other assets	3	5
Total assets	87 601	105 045
Liabilities		
Contributions or payments received in advance	542	32
Unliquidated obligations — current period	33 762	46 087
Unliquidated obligations — prior period	395	247
Accounts payable to Member States	32 329	38 896
Other accounts payable	11 933	7 010
Inter-fund balances payable	1 880	1 122
Deferred credits	_	178
End-of-service liabilities <sup>h</sup>	20 216	22 951
Total liabilities	101 057	116 523
Reserves and fund balances		
Cumulative surplus	6 760	11 473
Deficit — end-of-service liabilities	(20 216)	(22 951)
Total reserves and fund balances	(13 456)	(11 478)
Total liabilities and reserves and fund balances	87 601	105 045

<sup>&</sup>lt;sup>a</sup> See note 2.

The accompanying notes are an integral part of the financial statements.

14-20920 121/248

<sup>&</sup>lt;sup>b</sup> Includes unpaid assessed contributions irrespective of collectability.

<sup>&</sup>lt;sup>c</sup> Represents voluntary contribution in kind from Germany for premises, for which budgetary provisions were made.

Represents net decrease in accrued end-of-service liabilities during the current period.

<sup>&</sup>lt;sup>e</sup> Represents write-off of advances for quick-impact projects of \$173,496 and accounts receivable from staff of \$14,466.

f Under the terms of General Assembly resolution 67/277, the total assessment to Member States was reduced by \$11,462,430, comprising unencumbered balance and other income for the period ended 30 June 2012.

<sup>&</sup>lt;sup>g</sup> Represents share of the cash pool and comprises cash and term deposits of \$7,047,844, short-term investments of \$17,387,813 (fair value \$17,398,493), long-term investments of \$27,841,113 (fair value of \$27,826,993) and accrued interest receivable of \$121,332.

<sup>&</sup>lt;sup>h</sup> Represents accrued liabilities for unused vacation days of \$7,732,826 and for repatriation benefits of \$12,483,750.

#### **Statement XI**

# United Nations Operation in Côte d'Ivoire (UNOCI)<sup>a</sup>

Statement of income and expenditure and changes in reserves and fund balances for the period from 1 July 2012 to 30 June 2013 as at 30 June 2013

(Thousands of United States dollars)

	Period	!
	1 July 2012- 30 June 2013	1 July 2011- 30 June 2012
Income		
Assessed contributions <sup>b</sup>	600 151	743 490
Interest income	843	781
Other/miscellaneous income	1 809	1 782
Total income	602 803	746 053
Total expenditure (schedule 9)	598 516	656 235
Excess (shortfall) of income over expenditure	4 287	89 818
Non-budgeted accrued expenses for end-of-service liabilities <sup>c</sup>	(2 094)	(403)
Prior-period adjustments <sup>d</sup>	(1 536)	(6)
Net excess (shortfall) of income over expenditure	657	89 409
Cancellation of prior-period obligations	4 316	5 122
Credits returned to Member States <sup>e</sup>	(28 530)	(7 632)
Reserves and fund balances, beginning of period	9 252	(77 647)
Reserves and fund balances, end of period	(14 305)	9 252

### Statement XI (concluded)

#### **United Nations Operation in Côte d'Ivoire (UNOCI)**

Statement of assets, liabilities and reserves and fund balances as at 30 June 2013 (Thousands of United States dollars)

Total liabilities and reserves and fund balances	133 378	210 307
Total reserves and fund balances	(14 305)	9 252
Deficit — end-of-service liabilities	(21 378)	(19 284)
Cumulative surplus (deficit)	7 073	28 536
Reserves and fund balances		
Total liabilities	147 683	201 055
End-of-service liabilities <sup>g</sup>	21 378	19 284
Deferred credits	_	1
Inter-fund balances payable	1 277	5 721
Other accounts payable	19 036	8 400
Accounts payable to Member States	49 237	79 283
Unliquidated obligations — prior periods	6 363	1 722
Unliquidated obligations — current period	50 388	86 642
Contributions or payments received in advance	4	2
Liabilities		
Total assets	133 378	210 307
Other assets	106	_
Deferred charges	4	351
Other accounts receivable	4 661	5 123
Accounts receivable from Member States	_	182
Assessed contributions receivable from Member States <sup>b</sup>	38 714	130 320
Cash pool <sup>f</sup>	85 363	72 440
Cash and term deposits	4 530	1 891
Assets		
	2013	2012

<sup>&</sup>lt;sup>a</sup> See note 2.

The accompanying notes are an integral part of the financial statements.

14-20920 123/248

<sup>&</sup>lt;sup>b</sup> Includes unpaid assessed contributions irrespective of collectability.

<sup>&</sup>lt;sup>c</sup> Represents net increase in accrued end-of-service liabilities during the current period.

<sup>&</sup>lt;sup>d</sup> Represents write-off of accounts receivable from Member States of \$1,216,459 for unreimbursed airport fees and \$182,251 for unreimbursed taxes, from vendors of \$112,184, and from staff and other personnel of \$25,378.

<sup>&</sup>lt;sup>e</sup> Under the terms of General Assembly resolution 67/271, the total assessment on Member States was reduced by \$28,530,000, comprising unencumbered balance and other income for the period ended 30 June 2012.

f Represents share of the cash pool and comprises cash and term deposits of \$11,481,778, short-term investments of \$28,326,818 (fair value \$28,344,217), long-term investments of \$45,356,488 (fair value \$45,333,484) and accrued interest receivable of \$197,664.

Represents accrued liabilities for unused vacation days of \$9,697,662 and repatriation benefits of \$11,680,106.

#### **Statement XII**

# United Nations Stabilization Mission in Haiti (MINUSTAH)<sup>a</sup>

Statement of income and expenditure and changes in reserves and fund balances for the period from 1 July 2012 to 30 June 2013 as at 30 June 2013

(Thousands of United States dollars)

	Period	
	1 July 2012- 30 June 2013	1 July 2011- 30 June 2012
Income		
Assessed contributions <sup>b</sup>	676 707	844 259
Interest income	829	2 003
Other/miscellaneous income	1 748	2 715
Total income	679 284	848 977
Total expenditure (schedule 10)	657 560	790 510
Excess (shortfall) of income over expenditure	21 724	58 467
Non-budgeted accrued expenses for end-of-service liabilities <sup>c</sup>	3 415	(5 424)
Prior-period adjustments <sup>d</sup>	(149)	(2)
Net excess (shortfall) of income over expenditure	24 990	53 041
Cancellation of prior-period obligations	14 898	13 478
Credits returned to Member States <sup>e</sup>	(71 493)	(73 289)
Reserves and fund balances, beginning of period	46 387	53 157
Reserves and fund balances, end of period	14 332	46 387

## Statement XII (concluded)

# **United Nations Stabilization Mission in Haiti (MINUSTAH)**

Statement of assets, liabilities and reserves and fund balances as at 30 June 2013 (Thousands of United States dollars)

	2013	2012
Assets		
Cash and term deposits	3 002	2 488
Cash pool <sup>f</sup>	87 813	171 300
Assessed contributions receivable from Member States <sup>b</sup>	107 828	74 879
Accounts receivable from Member States	294	219
Other accounts receivable	11 657	12 086
Deferred charges	426	248
Other assets	-	5
Total assets	211 020	261 225
Liabilities		
Contribution or payments received in advance	669	1
Unliquidated obligations — current period	66 277	92 264
Unliquidated obligations — prior periods	8 996	5 892
Accounts payable to Member States	87 487	77 714
Other accounts payable	6 592	10 447
Inter-fund balances payable	4 464	2 950
Deferred credits	-	4
Other liabilities	52	_
End-of-service liabilities <sup>g</sup>	22 151	25 566
Total liabilities	196 688	214 838
Reserves and fund balances		
Cumulative surplus	36 483	71 953
Deficit — end-of-service liabilities	(22 151)	(25 566)
Total reserves and fund balances	14 332	46 387
Total liabilities and reserves and fund balances	211 020	261 225

(Footnotes on following page)

14-20920 **125/248** 

#### (Footnotes to Statement XII)

The accompanying notes are an integral part of the financial statements.

<sup>&</sup>lt;sup>a</sup> See note 2.

b Includes unpaid assessed contributions irrespective of collectability.

<sup>&</sup>lt;sup>c</sup> Represents net decrease in accrued end-of-service liabilities during the current period.

<sup>&</sup>lt;sup>d</sup> Represents write-off of advances for quick-impact projects of \$77,179 and accounts receivable from staff and military personnel of \$61,968 and from vendors of \$10,347.

<sup>&</sup>lt;sup>e</sup> Under the terms of General Assembly resolution 67/275, the total assessment on Member States was reduced by \$71,943,500, comprising unencumbered balance and other income for the period ended 30 June 2012.

<sup>&</sup>lt;sup>f</sup> Represents share of the cash pool and comprises cash and term deposits of \$11,811,352, short-term investments of \$29,139,914 (fair value \$29,157,813), long-term investments of \$46,658,406 (fair value \$46,634,742) and accrued interest receivable of \$203,338. See note 10.

Represents accrued liabilities for unused vacation days of \$9,814,586 and for repatriation benefits of \$12,336,186. See note 15.

#### **Statement XIII**

# United Nations Integrated Mission in Timor-Leste $(UNMIT)^a$

Statement of income and expenditure and changes in reserves and fund balances for the period from 1 July 2012 to 31 December 2012 as at 30 June 2013

(Thousands of United States dollars)

	Period	
	1 July 2012- 30 June 2013	1 July 2011- 30 June 2012
Income		
Assessed contributions <sup>b</sup>	108 388	208 604
Interest income	95	252
Other/miscellaneous income	4 646	192
Total income	113 129	209 048
Total expenditure (schedule 11)	108 386	204 846
Excess (shortfall) of income over expenditure	4 743	4 202
Non-budgeted accrued expenses for end-of-service liabilities <sup>c</sup>	12 478	(2 552)
Prior-period adjustments	(10)	-
Net excess (shortfall) of income over expenditure	17 211	1 650
Cancellation of prior-period obligations	1 422	1 625
Credits returned to Member States	_	(19 535)
Reserves and fund balances, beginning of period	(8 669)	7 591
Reserves and fund balances, end of period	9 964	(8 669)

14-20920 127/248

### **Statement XIII (concluded)**

### **United Nations Integrated Mission in Timor-Leste (UNMIT)**

Statement of assets, liabilities and reserves and fund balances as at 30 June 2013 (Thousands of United States dollars)

	2013	2012
Assets		
Cash and term deposits	1 541	1 168
Cash pool <sup>d</sup>	3 435	25 800
Assessed contributions receivable from Member States <sup>b</sup>	10 691	15 487
Accounts receivable from Member States	51	55
Other accounts receivable	2 624	1 270
Deferred charges	33	239
Total assets	18 375	44 019
Liabilities		
Contributions or payments received in advance	1 526	_
Unliquidated obligations — current period	2 161	7 571
Unliquidated obligations — prior periods	6	48
Accounts payable to Member States	_	27 504
Other accounts payable	1 142	2 617
Inter-fund balances payable	1 559	453
End-of-service liabilities <sup>e</sup>	2 017	14 495
Total liabilities	8 411	52 688
Reserves and fund balances		
Cumulative surplus	11 981	5 826
Deficit — end-of-service liabilities	(2 017)	(14 495)
Total reserves and fund balances	9 964	(8 669)
Total liabilities and reserves and fund balances	18 375	44 019

<sup>&</sup>lt;sup>a</sup> See note 2.

The accompanying notes are an integral part of the financial statements.

 $<sup>^{\</sup>it b}$  Includes unpaid assessed contributions irrespective of collectability.

<sup>&</sup>lt;sup>c</sup> Represents net decrease in accrued end-of-service liabilities during the current period.

<sup>&</sup>lt;sup>d</sup> Represents share of the cash pool and comprises cash and term deposits of \$462,017, short-term investments of \$1,139,847 (fair value \$1,140,548), long-term investments of \$1,825,107 (fair value \$1,824,181) and accrued interest receivable of \$7,954. See note 10.

<sup>&</sup>lt;sup>e</sup> Represents accrued liabilities for unused vacation days of \$294,668 and for repatriation benefits of \$1,722,567. See note 15.

#### **Statement XIV**

# African Union-United Nations Hybrid Operation in Darfur $(UNAMID)^a$

Statement of income and expenditure and reserves and fund balances for the period from 1 July 2012 to 30 June 2013 as at 30 June 2013 (Thousands of United States dollars)

	Period	
	1 July 2012 to 30 June 2013	1 July 2011 to 30 June 2012
Income		
Assessed contributions <sup>b</sup>	1 511 892	1 797 328
Interest income	3 483	8 031
Other/miscellaneous income	3 342	6 079
Total income	1 518 717	1 811 438
Total expenditure (schedule 12)	1 479 040	1 723 862
Excess (shortfall) of income over expenditure	39 677	87 576
Non-budgeted accrued expenses for end-of-service liabilities <sup>c</sup>	4 800	(7 554)
Prior-period adjustments <sup>d</sup>	(497)	(2)
Net excess (shortfall) of income over expenditure	43 980	80 020
Cancellation of prior-period obligations	20 535	62 863
Credits returned to Member States <sup>e</sup>	(150 438)	(335 513)
Reserves and fund balances, beginning of period	102 790	295 420
Reserves and fund balances, end of period	16 867	102 790

14-20920 **129/248** 

## Statement XIV (concluded)

# African Union-United Nations Hybrid Operation in Darfur (UNAMID)

Statement of assets, liabilities and reserves and fund balances as at 30 June 2013 (Thousands of United States dollars)

	2013	2012
Assets		
Cash and term deposits	4 399	3 663
Cash pool <sup>f</sup>	327 333	623 993
Assessed contributions receivable from Member States <sup>b</sup>	91 205	92 715
Accounts receivable from Member States	8	8
Other accounts receivable	14 546	11 197
Deferred charges	988	1 163
Other assets	23	31
Total assets	438 502	732 770
Liabilities		
Contributions or payments received in advance	3 815	156
Unliquidated obligations — current period	120 916	169 561
Unliquidated obligations — prior period	9 828	9 049
Accounts payable to Member States	173 235	330 931
Other accounts payable	64 806	66 063
Inter-fund balances payable	6 187	6 572
End-of-service liabilities <sup>g</sup>	42 848	47 648
Total liabilities	421 635	629 980
Reserves and fund balances		
Cumulative surplus (deficit)	59 715	150 438
Deficit — end-of-service liabilities	(42 848)	(47 648)
Total reserves and fund balances	16 867	102 790
Total liabilities and reserves and fund balances	438 502	732 770

(Footnotes on following page)

#### (Footnotes to Statement XIV)

The accompanying notes are an integral part of the financial statements.

14-20920 131/248

<sup>&</sup>lt;sup>a</sup> See note 2.

b Includes unpaid assessed contributions irrespective of collectability.

<sup>&</sup>lt;sup>c</sup> Represents net decrease in accrued end-of-service liabilities during the current period.

<sup>&</sup>lt;sup>d</sup> Represents write-off of accounts receivable from vendors of \$400,758. from staff and military personnel of \$17,771 and advances for quick-impact projects of \$78,369.

<sup>&</sup>lt;sup>e</sup> Under the terms of General Assembly resolution 67/284, the total assessment on Member States was reduced by \$150,437,700 comprising unencumbered balance and other income for the period ended 30 June 2012.

<sup>&</sup>lt;sup>f</sup> Represents share of the cash pool and comprises cash and term deposits of \$44,028,162, short-term investments of \$108,622,356 (fair value \$108,689,075), long-term investments of \$173,924,531 (fair value \$173,836,321) and accrued interest receivable of \$757,964. See note 10.

<sup>&</sup>lt;sup>g</sup> Represents accrued liabilities for unused vacation days of \$14,506,222 and for repatriation benefits of \$28,341,787. See note 15.

#### **Statement XV**

# Support for the African Union Mission in Somalia $(UNSOA)^a$

Statement of income and expenditure and changes in reserves and fund balances for the period from 1 July 2012 to 30 June 2013 as at 30 June 2013

(Thousands of United States dollars)

	Period	
	1 July 2012- 30 June 2013	1 July 2011- 30 June 2012
Income		
Assessed contributions <sup>b</sup>	455 982	345 462
Interest income	416	512
Other/miscellaneous income	756	3 063
Total income	457 154	349 037
Total expenditure (schedule 13)	431 648	306 356
Excess (shortfall) of income over expenditure	25 506	42 681
Non-budgeted accrued expenses for end-of-service liabilities <sup>c</sup>	(2 072)	(2 818)
Prior-period adjustments	(13)	_
Net excess (shortfall) of income over expenditure	23 421	39 863
Cancellation of prior-period obligations	2 981	11 882
Credits returned to Member States <sup>d</sup>	(18 792)	(11 596)
Reserves and fund balances, beginning of period	11 504	(28 645)
Reserves and fund balances, end of period	19 114	11 504

### Statement XV (concluded)

#### **Support for the African Union Mission in Somalia (UNSOA)**

Statement of assets, liabilities and reserves and fund balances as at 30 June 2013 (Thousands of United States dollars)

	2013	2012
Assets		
Cash and term deposits	5 075	816
Cash pool <sup>e</sup>	64 663	58 932
Assessed contributions receivable from Member States <sup>b</sup>	116 477	52 264
Accounts receivable from Member States	275	934
Other accounts receivable	13 609	2 285
Deferred charges	555	658
Other assets	1	1
Total assets	200 655	115 890
Liabilities		
Contributions or payments received in advance	532	8
Unliquidated obligations — current period	116 862	75 126
Unliquidated obligations — prior period	1 720	_
Accounts payable to Member States	12 879	826
Other accounts payable	33 614	9 508
Inter-fund balances payable	6 550	11 630
Other liabilities	24	_
End-of-service liabilities <sup>f</sup>	9 360	7 288
Total liabilities	181 541	104 386
Reserves and fund balances		
Cumulative surplus (deficit)	28 474	18 792
Deficit — end-of-service liabilities	(9 360)	(7 288)
Total reserves and fund balances	19 114	11 504
Total liabilities and reserves and fund balances	200 655	115 890

<sup>&</sup>lt;sup>a</sup> See note 2

The accompanying notes are an integral part of the financial statements.

14-20920 **133/248** 

<sup>&</sup>lt;sup>b</sup> Includes unpaid assessed contributions irrespective of collectability.

<sup>&</sup>lt;sup>c</sup> Represents net increase in accrued end-of-service liabilities during the current period.

<sup>&</sup>lt;sup>d</sup> Under the terms of General Assembly resolution 67/285, the total assessment on Member States was reduced by \$18,792,300, comprising unencumbered balance and other income in respect of the period ended 30 June 2012.

<sup>&</sup>lt;sup>e</sup> Represents share of the cash pool and comprises cash and term deposits of \$8,697,584 short-term investments of \$21,457,903 (fair value \$21,471,083), long-term investments of \$34,358,081 (fair value \$34,340,656) and accrued interest receivable of \$149,733. See note 10.

f Represents accrued liabilities for unused vacation days of \$3,685,923 and for repatriation benefits of \$5,673,894. See note 15.

#### **Statement XVI**

# United Nations Interim Security Force for Abyei $(UNISFA)^a$

Statement of income and expenditure and reserves and fund balances for the period from 1 July 2012 to 30 June 2013 as at 30 June 2013

(Thousands of United States dollars)

	Period	
	1 July 2012- 30 June 2013	1 July 2011- 30 June 2012
Income		
Assessed contributions <sup>b</sup>	269 197	175 500
Interest income	500	85
Other/miscellaneous income	115	_
Total income	269 812	175 585
Total expenditure (schedule 14)	269 111	161 131
Excess (shortfall) of income over expenditure	701	14 454
Non-budgeted accrued expenses for end-of-service liabilities <sup>c</sup>	(956)	(2 800)
Net excess (shortfall) of income over expenditure	(255)	11 654
Cancellation of prior-period obligations	6 292	_
Credits returned to Member States <sup>d</sup>	(14 454)	_
Reserves and fund balances, beginning of period	11 654	_
Reserves and fund balances, end of period	3 237	11 654

### Statement XVI (concluded)

#### **United Nations Interim Security Force for Abyei (UNISFA)**

Statement of assets, liabilities and reserves and fund balances as at 30 June 2013 (Thousands of United States dollars)

	2013	2012
Assets		
Cash and term deposits	1 048	412
Cash pool <sup>e</sup>	43 813	47 631
Assessed contributions receivable from Member States <sup>b</sup>	51 363	29 078
Other accounts receivable	849	587
Deferred charges	147	28
Total assets	97 220	77 736
Liabilities		
Contributions or payments received in advance	286	_
Unliquidated obligations — current period	42 686	36 961
Unliquidated obligations — prior period	1 075	_
Accounts payable to Member States	10 224	4 970
Other accounts payable	11 904	8 406
Inter-fund balances payable	24 052	12 945
End-of-service liabilities <sup>f</sup>	3 756	2 800
Total liabilities	93 983	66 082
Reserves and fund balances		
Cumulative surplus	6 993	14 454
Deficit — end-of-service liabilities	(3 756)	(2 800)
Total reserves and fund balances	3 237	11 654
Total liabilities and reserves and fund balances	97 220	77 736

<sup>&</sup>lt;sup>a</sup> See note 2.

The accompanying notes are an integral part of the financial statements

14-20920 135/248

<sup>&</sup>lt;sup>b</sup> Includes unpaid assessed contributions irrespective of collectability.

<sup>&</sup>lt;sup>c</sup> Represents net increase in accrued end-of-service liabilities during the current period.

<sup>&</sup>lt;sup>d</sup> Under the terms of General Assembly resolution 67/270, the total assessment on Member States was reduced by \$14,454,300 comprising unencumbered balance and other income for the period ended 30 June 2012.

<sup>&</sup>lt;sup>e</sup> Represents share of the cash pool and comprises cash and term deposits of \$5,893,083, short-term investments of \$14,538,888 (fair value \$14,547,818), long-term investments of \$23,279,455 (fair value \$23,267,648) and accrued interest receivable of \$101,452. See note 10.

f Represents accrued liabilities for unused vacation days of \$1,129,903 and for repatriation benefits of \$2,625,911. See note 15.

#### **Statement XVII**

# United Nations Mission in South Sudan $(UNMISS)^a$

Statement of income and expenditure and reserves and fund balances for the period from 1 July 2012 to 30 June 2013 as at 30 June 2013

(Thousands of United States dollars)

	Period		
	1 July 2012 to 30 June 2013	1 July 2011 to 30 June 2012	
Income			
Assessed contributions <sup>b</sup>	876 161	722 130	
Interest income	1 023	260	
Other/miscellaneous income	3 970	1 053	
Total income	881 154	723 443	
Total expenditure (schedule 12)	875 118	721 091	
Excess (shortfall) of income over expenditure	6 036	2 352	
Non-budgeted accrued expenses for end-of-service liabilities <sup>c</sup>	5 355	(38 064)	
Prior-period adjustments	(4)	-	
Net excess (shortfall) of income over expenditure	11 387	(35 712)	
Cancellation of prior-period obligations	16 964	-	
Credits returned to Member States <sup>d</sup>	(2 352)	_	
Reserves and fund balances, beginning of period	(35 712)	_	
Reserves and fund balances, end of period	(9 713)	(35 712)	

### Statement XVII (concluded)

#### **United Nations Mission in South Sudan (UNMISS)**

Statement of assets, liabilities and reserves and fund balances as at 30 June 2013 (Thousands of United States dollars)

	2013	2012
Assets		
Cash and term deposits	14 706	6 943
Cash pool <sup>e</sup>	127 693	142 475
Assessed contributions receivable from Member States <sup>b</sup>	48 455	44 701
Accounts receivable from Member States	960	298
Other accounts receivable	6 702	12 207
Inter-fund balances receivable	18 042	_
Deferred charges	1 260	945
Other assets	13	28
Total assets	217 833	207 597
Liabilities		
Contributions or payments received in advance	859	_
Unliquidated obligations — current period	81 538	116 851
Unliquidated obligations — prior period	4 124	_
Accounts payable to Member States	56 290	42 134
Other accounts payable	52 026	43 230
Inter-fund balances payable	_	3 030
End-of-service liabilities <sup>f</sup>	32 709	38 064
Total liabilities	227 546	243 309
Reserves and fund balances		
Cumulative surplus	22 996	2 352
Deficit — end-of-service liabilities	(32 709)	(38 064)
Total reserves and fund balances	(9 713)	(35 712)
Total liabilities and reserves and fund balances	217 833	207 597

<sup>&</sup>quot; See note 2

The accompanying notes are an integral part of the financial statements.

14-20920 137/248

<sup>&</sup>lt;sup>b</sup> Includes unpaid assessed contributions irrespective of collectability.

<sup>&</sup>lt;sup>c</sup> Represents net decrease in accrued end-of-service liabilities during the current period.

<sup>&</sup>lt;sup>d</sup> Under the terms of General Assembly resolution 67/280, the total assessment on Member States was reduced by \$2,352,100 comprising unencumbered balance and other income for the period ended 30 June 2012.

<sup>&</sup>lt;sup>e</sup> Represents share of the cash pool and comprises cash and term deposits of \$17,175,433, short-term investments of \$42,373,698 (fair value \$42,399,725), long-term investments of \$67,848,147 (fair value \$67,813,736) and accrued interest receivable of \$295,683. See note 10.

f Represents accrued liabilities for unused vacation days of \$10,822,334 and for repatriation benefits of \$21,887,157). See note 15.

#### **Statement XVIII**

# United Nations Supervision Mission in the Syrian Arab Republic $(UNSMIS)^a$

Statement of income and expenditure and reserves and fund balances for the period from 1 July 2012 to 19 August 2012 as at 30 June 2013

(Thousands of United States dollars)

	Period	
	1 July 2012-30 June 2013	21 April 2012-30 June 2012
Income		
Assessed contributions <sup>b, c</sup>	17 589	_
Interest income	8	_
Other/miscellaneous income	9	1
Total income	17 606	1
Total expenditure (schedule 16)	6 530	17 589
Excess (shortfall) of income over expenditure	11 076	(17 588)
Non-budgeted accrued expenses for end-of-service liabilities $^d$	61	(126)
Net excess (shortfall) of income over expenditure	11 137	(17 714)
Cancellation of prior-period obligations	1 380	-
Reserves and fund balances, beginning of period	(17 714)	-
Reserves and fund balances, end of period	(5 197)	(17 714)

### Statement XVIII (concluded)

# **United Nations Supervision Mission in the Syrian Arab Republic (UNSMIS)**

Statement of assets, liabilities and reserves and fund balances as at 30 June 2013 (Thousands of United States dollars)

Due to United Nations Observer Mission in Angola	_	3 000
Due to United Nations Peacekeeping Reserve Fund	13 500	_
Inter-fund balances payable	8 629	2 297
Other accounts payable	530	3 066
Unliquidated obligations — current period	1 425	11 541
Total assets	18 960	2 316
Other assets	182	2
Other accounts receivable	1 113	1 239
Accounts receivable from Member States	55	_
Assessed contributions receivable from Member States <sup>b</sup>	17 560	_
Cash pool <sup>e</sup>	3	1 040
Cash and term deposits	47	35
Assets		
	2013	2012

<sup>&</sup>lt;sup>a</sup> See note 2.

The accompanying notes are an integral part of the financial statements.

14-20920 **139/248** 

b Includes unpaid assessed contributions irrespective of collectability.

<sup>&</sup>lt;sup>c</sup> In accordance with General Assembly resolution 67/282 for the period from 14 April to 30 June 2012.

<sup>&</sup>lt;sup>d</sup> Represents net decrease in accrued end-of-service liabilities during the current period.

<sup>&</sup>lt;sup>e</sup> Represents share of the cash pool and comprises cash and term deposits of \$374, short-term deposits of \$922 (fair value \$922), long-term investments of \$1,476 (fair value \$1,475) and accrued interest receivable of \$6. See note 10.

f Represents accrued liabilities for unused vacation days of \$33,449 and for repatriation benefits of \$31,214.
See note 15.

#### **Statement XIX**

# United Nations Multidimensional Integrated Stabilization Mission in Mali $(MINUSMA)^a$

Statement of income and expenditure and reserves and fund balances for the period from 25 April 2013 to 30 June 2013 as at 30 June 2013

(Thousands of United States dollars)

	Period	
	25 April 2013 to 30 June 2013	
Income		
Assessed contributions <sup>b</sup>	75 321	
Total income	75 321	
Total expenditure (schedule 12)	81 976	
Excess (shortfall) of income over expenditure	(6 655)	
Non-budgeted accrued expenses for end-of-service liabilities	(479)	
Net excess (shortfall) of income over expenditure	(7 134)	
Reserves and fund balances, end of period	(7 134)	

### Statement XIX (concluded)

# **United Nations Multidimensional Integrated Stabilization Mission** in Mali (MINUSMA)

Statement of assets, liabilities and reserves and fund balances as at 30 June 2013 (Thousands of United States dollars)

	2013
Assets	
Cash and term deposits	25
Assessed contributions receivable from Member States <sup>b</sup>	74 770
Other accounts receivable	778
Deferred charges	33
Total assets	75 606
Liabilities	
Unliquidated obligations — current period	39 051
Other accounts payable	4 889
Inter-fund balances payable	38 321
End-of-service liabilities <sup>c</sup>	479
Total liabilities	82 740
Reserves and fund balances	
Cumulative surplus (deficit)	(6 655)
Deficit — end-of-service liabilities	(479)
Total reserves and fund balances	(7 134)
Total liabilities and reserves and fund balances	75 606

<sup>&</sup>lt;sup>a</sup> By its resolution 2100 (2013), the Security Council established MINUSMA. The Advisory Committee on Administrative and Budgetary Questions authorized the Secretary-General to enter into commitments of \$83,690,200 for the period from 25 April to 30 June 2013. Thereafter, in its resolution 67/286, the General Assembly authorized the commitment authority for the same amount. See note 2.

The accompanying notes are an integral part of the financial statements.

14-20920 141/248

b Includes unpaid assessed contributions irrespective of collectability.

<sup>&</sup>lt;sup>c</sup> Represents accrued liabilities for unused vacation days of \$205,570 and for repatriation benefits of \$273,350. See note 15.

## Statement XX

# United Nations Peacekeeping Reserve Fund<sup>a</sup>

Statement of income and expenditure and changes in reserves and fund balances for the period from 1 July 2012 to 30 June 2013 as at 30 June 2013

(Thousands of United States dollars)

	Period	
	1 July 2012-30 June 2013	1 July 2011-30 June 2012
Income		
Interest income	838	1 247
Other/miscellaneous income	1	-
Total income	839	1 247
Total expenditure	1	1
Net excess (shortfall) of income over expenditure	838	1 246
Transfer to other funds <sup>b</sup>	(2 474)	(3 377)
Reserves and fund balances, beginning of period	153 720	155 851
Reserves and fund balances, end of period	152 084	153 720

### Statement XX (concluded)

#### **United Nations Peacekeeping Reserve Fund**

Statement of assets, liabilities and reserves and fund balances as at 30 June 2013 (Thousands of United States dollars)

	2013	2012
Assets		
Cash and term deposits	20	45
Cash pool <sup>c</sup>	125 740	140 852
Assessed contributions receivable from Member States <sup>d</sup>	4	3
Due from the United Nations Mission in the Central African Republic	12 820	12 820
Due from the United Nations Supervision Mission in Syria	13 500	-
Total assets	152 084	153 720
Reserves and fund balances		
Working capital funds	150 000	150 000
Cumulative surplus <sup>e</sup>	2 084	3 720
Total reserves and fund balances	152 084	153 720
Total liabilities and reserves and fund balances	152 084	153 720

<sup>&</sup>lt;sup>a</sup> See notes 2 and 3.

The accompanying notes are an integral part of the financial statements.

14-20920 143/248

<sup>&</sup>lt;sup>b</sup> Under the terms of General Assembly resolution 66/285, the excess balance in the Peacekeeping Reserve Fund of \$2,474,300 for the period ending 30 June 2011 was applied to meet the requirements of the support account for peacekeeping operations for the period from 1 July 2012 to 30 June 2013.

Represents share of the cash pool and comprises cash and term deposits of \$16,912,765, short-term investments of \$41,725,665 (fair value \$41,751,294), long-term investments of \$66,810,526 (fair value \$66,776,641) and accrued interest receivable of \$291,161. See note 10.

d Contributions assessed on Member States that joined the United Nations subsequent to the adoption of General Assembly resolution 47/217 establishing the Peacekeeping Reserve Fund.

<sup>&</sup>lt;sup>e</sup> Under the terms of General Assembly resolution 67/287, the excess balance of \$1,245,800 in the Peacekeeping Reserve Fund for the period ending 30 June 2012 will be applied to meet the requirements of the support account for peacekeeping operations for the period from 1 July 2013 to 30 June 2014.

#### **Statement XXI**

# Support account for peacekeeping operations $^a$

Statement of income and expenditure and changes in reserves and fund balances for the period from 1 July 2012 to 30 June 2013 as at 30 June 2013

(Thousands of United States dollars)

	Period	
	1 July 2012-30 June 2013	1 July 2011-30 June 2012
Income <sup>b</sup>		_
Allocation from other funds <sup>c</sup>	289 611	363 189
Interest income	452	884
Other/miscellaneous income	141	111
Total income	290 204	364 184
Total expenditure (schedule 18)	329 685	344 786
Excess (shortfall) of income over expenditure	(39 481)	19 398
Non-budgeted accrued expenses for end-of-service liabilities <sup>d</sup>	2 919	(5 023)
Prior-period adjustments	(2)	(1)
Net excess (shortfall) of income over expenditure	(36 564)	14 374
Cancellation of prior-period obligations	733	2 141
Reserves and fund balances, beginning of period	(12 728)	(29 243)
Reserves and fund balances, end of period	(48 559)	(12 728)

#### Statement XXI (concluded)

#### Support account for peacekeeping operations

Statement of assets, liabilities and reserves and fund balances as at 30 June 2013 (Thousands of United States dollars)

	2013	2012
Assets		
Cash and term deposits	56	54
Cash pool <sup>e</sup>	32 208	59 352
Accounts receivable from Member States	41	43
Other accounts receivable	2 116	2 253
Deferred charges	1 963	2 435
Total assets	36 384	64 137
Liabilities		
Unliquidated obligations — current period	4 668	7 074
Unliquidated obligations — prior period	1	1
Other accounts payable	8 522	10 418
Inter-fund balances payable	30 420	15 121
End-of-service liabilities <sup>f</sup>	41 332	44 251
Total liabilities	84 943	76 865
Reserves and fund balances		
Cumulative surplus (deficit)	(7 227)	31 523
Deficit — end-of-service liabilities	(41 332)	(44 251)
Total reserves and fund balances	(48 559)	(12 728)
Total liabilities and reserves and fund balances	36 384	64 137

<sup>&</sup>lt;sup>a</sup> See note 2.

The accompanying notes are an integral part of the financial statements.

14-20920 145/248

<sup>&</sup>lt;sup>b</sup> Income excludes \$28,381,900, comprising unencumbered balance and other income in respect of the period ended 30 June 2011, which is applied to meet the resources required for the support account for peacekeeping operations for the period from 1 July 2012 to 30 June 2013, in accordance with General Assembly resolution 66/265.

<sup>&</sup>lt;sup>c</sup> Under the terms of General Assembly resolution 66/265, an amount of \$287,136,800 was prorated among the active missions and an amount of \$2,474,300, representing the excess of the authorized level of the Peacekeeping Reserve Fund in respect of the period ended 30 June 2011, was applied to meet the resources required for the period from 1 July 2012 to 30 June 2013.

Represents net decrease in accrued end-of-service liabilities during the current period.

<sup>&</sup>lt;sup>e</sup> Represents share of the cash pool and comprises cash and term deposits of \$4,332,149, short-term investments of \$10,687,892 (fair value \$10,694,457), long-term investments of \$17,113,297 (fair value \$17,104,618) and accrued interest receivable of \$74,580. See note 10.

<sup>&</sup>lt;sup>f</sup> Represents accrued liabilities for unused vacation days of \$19,006,341 and for repatriation benefits of \$22,325,412. See note 15.

#### **Statement XXII**

# United Nations Logistics Base at Brindisi, Italy (UNLB)<sup>a</sup>

Statement of income and expenditure and changes in reserves and fund balances for the period from 1 July 2012 to 30 June 2013 as at 30 June 2013

(Thousands of United States dollars)

Reserves and fund balances, end of period	72 341	830	73 171	102 522
Reserves and fund balances, beginning of period	99 148	3 374	102 522	66 229
Transfer (to)/from other funds <sup>d</sup>	(50 000)	50 000	-	-
Cancellation of prior-period obligations	1 445	252	1 697	596
Net excess (shortfall) of income over expenditure	21 748	(52 796)	(31 048)	35 697
Prior-period adjustments	_	-	_	(7)
Non-budgeted accrued expenses for end-of-service liabilities $^e$	_	(759)	(759)	(123)
Excess (shortfall) of income over expenditure	21 748	(52 037)	(30 289)	35 827
Total expenditure (schedule 19)	24 515	68 622	93 137	87 088
Total income	46 263	<b>16</b> 585 <sup>d</sup>	62 848	122 915
Other/miscellaneous income	_	352	352	965
Interest income	_	556	556	827
Allocation from other funds	46 263 <sup>b</sup>	15 677 <sup>c</sup>	61 940	121 123
Income				
	Strategic Deployment Stock activities	Other UNLB activities	2013 total	2012 total

#### Statement XXII (concluded)

#### **United Nations Logistics Base at Brindisi, Italy (UNLB)**

Statement of assets, liabilities and reserves and fund balances as at 30 June 2013 (Thousands of United States dollars)

	2013	2012
Assets		
Cash and term deposits	1 063	181
Cash pool <sup>f</sup>	63 263	80 353
Accounts receivable from Member States	499	591
Other accounts receivable	1 713	11 704
Inter-fund balances receivable	45 986	43 787
Deferred charges	435	246
Total assets	112 959	136 862
Liabilities		
Unliquidated obligations — current period	23 471	25 255
Other accounts payable	9 407	2 934
End-of-service liabilities <sup>g</sup>	6 910	6 151
Total liabilities	39 788	34 340
Reserves and fund balances		
Cumulative surplus — Strategic Deployment Stock activities	72 341	99 148
Cumulative surplus — other UNLB activities	7 740	9 525
Deficit — end-of-service liabilities	(6 910)	(6 151)
Total reserves and fund balances	73 171	102 522
Total liabilities and reserves and fund balances	112 959	136 862

<sup>&</sup>lt;sup>a</sup> See note 2.

The accompanying notes are an integral part of the financial statements.

14-20920 147/248

<sup>&</sup>lt;sup>b</sup> Represents funding provided by peacekeeping and political missions, and by other offices, for transfer of strategic deployment stocks at replacement values.

<sup>&</sup>lt;sup>c</sup> In accordance with General Assembly resolution 66/266, part of the cost estimates amounting to \$15,676,900 were allocated on a prorated basis among the individual active peacekeeping missions.

<sup>&</sup>lt;sup>d</sup> Under the terms of General Assembly resolution 66/266, an amount of \$2,950,100 in respect of the unencumbered balance and other income for the period ended 30 June 2011 and \$50,000,000 from strategic deployment stocks were applied to meet the resources required for the period from 1 July 2012 to 30 June 2013.

<sup>&</sup>lt;sup>e</sup> Represents net increase in accrued end-of-service liabilities during the current period.

Represents share of the cash pool and comprises cash and term deposits of \$8,509,192, short-term investments of \$20,993,119 (fair value \$21,006,014), long-term investments of \$33,613,876 (fair value \$33,596,828) and accrued interest receivable of \$146,490. See note 10.

Represents accrued liabilities for unused vacation days of \$3,703,211 and for repatriation benefits of \$3,206,562. See note 15.

#### **Statement XXIII**

# After-service health insurance for peacekeeping operations $^a$

Statement of income and expenditure and changes in reserves and fund balances for the period from 1 July 2012 to 30 June 2013 as at 30 June 2013

(Thousands of United States dollars)

	Period		
	1 July 2012-30 June 2013	1 July 2011-30 June 2012	
Income	-	-	
Total income	-	-	
Total expenditure	-	-	
Excess (shortfall) of income over expenditure	-	-	
Non-budgeted accrued expenses for post-retirement liabilities <sup>b</sup>	(69 592)	(388 420)	
Net excess (shortfall) of income over expenditure	(69 592)	(388 420)	
Reserves and fund balances, beginning of period	(827 399)	(438 979)	
Reserves and fund balances, end of period	(896 991)	(827 399)	

### **Statement XXIII (concluded)**

# After-service health insurance for peacekeeping operations

Statement of assets, liabilities and reserves and fund balances as at 30 June 2013 (Thousands of United States dollars)

	2013	2012
Assets	_	_
Total assets	_	_
Liabilities		
Post-retirement liabilities <sup>c</sup>	896 991	827 399
Total liabilities	896 991	827 399
Reserves and fund balances		
Deficit — post-retirement liabilities	(896 991)	(827 399)
Total reserves and fund balances	(896 991)	(827 399)
Total liabilities and reserves and fund balances	_	_

<sup>&</sup>lt;sup>a</sup> See note 2.

The accompanying notes are an integral part of the financial statements.

14-20920 **149/248** 

<sup>&</sup>lt;sup>b</sup> Represents net increase in accrued after-service health insurance liabilities during the current period.

<sup>&</sup>lt;sup>c</sup> See note 15.

#### **Statement XXIV**

# United Nations Mission in the Sudan (UNMIS)<sup>a</sup>

Statement of income and expenditure and changes in reserves and fund balances for the period from 1 July 2004 to 9 July 2011 as at 30 June 2013

(Thousands of United States dollars)

	Period		
	1 July 2004 to 30 June 2012	1 July 2012 to 30 June 2013	1 July 2011 to 30 June 2012
Income			
Assessed contributions <sup>b</sup>	6 348 342	_	168 402
Interest income	63 320	303	795
Other/miscellaneous income	23 746	273	3 882
Total income	6 435 408	576	173 079
Total expenditure	6 012 262	_	164 859
Excess (shortfall) of income over expenditure	423 146	576	8 220
Non-budgeted accrued expenses for end-of-service liabilities <sup>c</sup>	(678)	491	36 348
Prior-period adjustments <sup>d</sup>	(205)	(1 944)	(156)
Net excess (shortfall) of income over expenditure	422 263	(877)	44 412
Cancellation of prior-period obligations	183 306	1 377	19 500
Credits returned to Member States <sup>e</sup>	(540 205)	(38 464)	-
Reserves and fund balances, beginning of period	_	65 364	1 452
Reserves and fund balances, end of period	65 364	27 400	65 364

#### **Statement XXIV (concluded)**

#### **United Nations Mission in the Sudan (UNMIS)**

Statement of assets, liabilities and reserves and fund balances as at 30 June 2013 (Thousands of United States dollars)

	2013	2012
Assets		
Cash and term deposits	540	2 729
Cash pool <sup>f</sup>	55 843	12 821
Assessed contributions receivable from Member States <sup>b</sup>	10 843	49 894
Accounts receivable from Member States	266	266
Other accounts receivable	1 898	1 501
Inter-fund balances receivable	1 345	9 656
Deferred charges	2	2
Total assets	70 737	76 869
Liabilities		
Contributions or payments received in advance	439	542
Unliquidated obligations — current period	-	3 490
Unliquidated obligations — prior periods	151	1 007
Accounts payable to Member States	41 116	1 963
Other accounts payable	1 444	3 807
Deferred credits	-	18
End-of-service liabilities <sup>g</sup>	187	678
Total liabilities	43 337	11 505
Reserves and fund balances		
Cumulative surplus	27 587	66 042
Deficit — end-of-service liabilities	(187)	(678)
Total reserves and fund balances	27 400	65 364
Total liabilities and reserves and fund balances	70 737	76 869

<sup>&</sup>lt;sup>a</sup> See note 2.

The accompanying notes are an integral part of the financial statements.

14-20920 151/248

b Includes unpaid assessed contributions irrespective of collectability.

<sup>&</sup>lt;sup>c</sup> Represents net decrease in accrued end-of-service liabilities during the current period.

<sup>&</sup>lt;sup>d</sup> Represents prior-period expenditures for shipment of \$1,130,106, staff costs of \$136,038 and other operational costs of \$360,412, and currency exchange loss of \$317,143.

<sup>&</sup>lt;sup>e</sup> Under the terms of General Assembly resolution 67/281, the total assessment on Member States were reduced by \$38,463,600, comprising unencumbered balance and other income for the period ended 30 June 2011.

Represents share of the cash pool and comprises cash and term deposits of \$7,511,162, short-term investments of \$18,530,869 (fair value \$18,542,251), long-term investments of \$29,671,356 (fair value \$29,656,308) and accrued interest receivable of \$129,308. See note 10.

Represents accrued liabilities for unused vacation days of \$17,073 and for repatriation benefits of \$170,685.
See note 15.

#### **Statement XXV**

# United Nations Mission in the Central African Republic and Chad (MINURCAT) $^{\it a}$

Statement of income and expenditure and changes in reserves and fund balances for the period from 1 March 2007 to 31 December 2010 as at 30 June 2013

(Thousands of United States dollars)

	Period		
	1 March 2007- 30 June 2012	1 July 2012- 30 June 2013	1 July 2011- 30 June 2012
Income			
Assessed contributions <sup>b</sup>	1 550 944	_	_
Interest income	13 376	860	1 530
Other/miscellaneous income	19 509	1 367	62
Total income	1 583 829	2 227	1 592
Total expenditure	1 424 833	_	_
Excess (shortfall) of income over expenditure	158 996	2 227	1 592
Non-budgeted accrued expenses for end-of-service liabilities <sup>c</sup>	(26)	26	594
Prior-period adjustments <sup>d</sup>	(607)	(2 091)	(566)
Net excess (shortfall) of income over expenditure	158 363	162	1 620
Cancellation of prior-period obligations	55 599	270	10 896
Credits returned to Member States	(178 165)	_	(128 247)
Reserves and fund balances, beginning of period	_	35 797	151 528
Reserves and fund balances, end of period	35 797	36 229	35 797

#### **Statement XXV (concluded)**

# **United Nations Mission in the Central African Republic and Chad (MINURCAT)**

Statement of assets, liabilities and reserves and fund balances as at 30 June 2013 (Thousands of United States dollars)

	2013	2012
Assets		
Cash and term deposits	247	4
Cash pool <sup>e</sup>	107 737	175 644
Assessed contributions receivable from Member States <sup>b</sup>	2 915	3 970
Accounts receivable from Member States	_	99
Other accounts receivable	1 090	1 801
Inter-fund balances receivable	_	463
Total assets	111 989	181 981
Liabilities		
Contributions or payments received in advance	14 040	13 104
Unliquidated obligations — prior periods	4 609	7 301
Accounts payable to Member States	56 610	116 775
Other accounts payable	285	8 978
Inter-fund balances payable	216	-
End-of-service liabilities	_	26
Total liabilities	75 760	146 184
Reserves and fund balances		
Cumulative surplus	36 229	35 823
Deficit — end-of-service liabilities	_	(26)
Total reserves and fund balances	36 229	35 797
Total liabilities and reserves and fund balances	111 989	181 981

<sup>&</sup>lt;sup>a</sup> See note 2.

The accompanying notes are an integral part of the financial statements.

14-20920 153/248

 $<sup>^{\</sup>it b}$  Includes unpaid assessed contributions irrespective of collectability.

<sup>&</sup>lt;sup>c</sup> Represents net decrease in accrued end-of-service liabilities during the current period.

<sup>&</sup>lt;sup>d</sup> Represents prior-period expenditures for shipment of equipment of \$871,975, construction of Chad Police facilities of \$380,063 and other operational costs of \$233,615, and write-off of accounts receivable from vendors of \$312,419 and from staff and other personnel of \$293,393.

<sup>&</sup>lt;sup>e</sup> Represents share of the cash pool and comprises cash and term deposits of \$14,491,266, short-term investments of \$35,751,559 (fair value \$35,773,519), long-term investments of \$57,244,875 (fair value \$57,215,841) and accrued interest receivable of \$249,474. See note 10.

#### **Statement XXVI**

# United Nations Observer Mission in Georgia $(UNOMIG)^a$

Statement of income and expenditure and changes in reserves and fund balances for the period from 24 August 1993 to 31 October 2009 as at 30 June 2013

(Thousands of United States dollars)

		Period	
	24 August 1993 to 30 June 2012	1 July 2012 to 30 June 2013	1 July 2011 to 30 June 2012
Income			
Assessed contributions <sup>b</sup>	435 444	_	_
Voluntary contributions	4 063	_	_
Interest income	4 167	15	28
Other/miscellaneous income	2 429	3	30
Total income	446 103	18	58
Total expenditure	408 158	_	_
Excess (shortfall) of income over expenditure	37 945	18	58
Non-budgeted accrued expenses for end-of-service	000		-
liabilities	980	_	5
Prior-period adjustments	(368)	(7)	(28)
Net excess (shortfall) of income over expenditure	38 557	11	35
Cancellation of prior-period obligations	10 233	_	-
Credits returned to Member States <sup>c</sup>	(41 488)	(1 573)	(1 807)
Transfer to other funds	(530)	_	-
Other adjustments to reserves and fund balances	(980)	_	-
Reserves and fund balances, beginning of period	_	5 792	7 564
Reserves and fund balances, end of period	5 792	4 230	5 792

# Statement XXVI (concluded)

### **United Nations Observer Mission in Georgia (UNOMIG)**

Statement of assets, liabilities and reserves and fund balances as at 30 June 2013 (Thousands of United States dollars)

Total liabilities and reserves and fund balances	5 955	6 700
Total reserves and fund balances	4 230	5 792
Cumulative surplus	4 230	5 792
Reserves and fund balances		
Total liabilities	1 725	908
Inter-fund balances payable	3	55
Accounts payable to Member States	1 256	402
Contributions or payments received in advance	466	451
Liabilities		
Total assets	5 955	6 700
Assessed contributions receivable from Member States <sup>b</sup>	3 802	4 361
Cash pool <sup>d</sup>	2 105	2 327
Cash and term deposits	48	12
Assets		
	2013	2012

<sup>&</sup>lt;sup>a</sup> See note 2.

The accompanying notes are an integral part of the financial statements.

14-20920 155/248

<sup>&</sup>lt;sup>b</sup> Includes assessed contributions unpaid irrespective of collectability.

<sup>&</sup>lt;sup>c</sup> Under the terms of General Assembly resolution 67/274, Member States were credited with their share of net cash available in the amount of \$1,573,000 as at 30 April 2013.

<sup>&</sup>lt;sup>d</sup> Represents share of the cash pool and comprises cash and term deposits of \$283,185, short-term investments of \$698,650 (fair value \$699,079), long-term investments of \$1,118,669 (fair value \$1,118,101) and accrued interest receivable of \$4,875. See note 10.

#### **Statement XXVII**

# United Nations Mission in Ethiopia and Eritrea $(UNMEE)^a$

Statement of income and expenditure and changes in reserves and fund balances for the period from 31 July 2000 to 31 July 2008 as at 30 June 2013

(Thousands of United States dollars)

	Period		
	31 July 2000 to 30 June 2012	1 July 2012 to 30 June 2013	1 July 2011 to 30 June 2012
Income			
Assessed contributions <sup>b</sup>	1 530 833	_	_
Interest income	19 138	39	122
Other/miscellaneous income	5 779	1	69
Total income	1 555 750	40	191
Total expenditure	1 406 498	_	_
Excess (shortfall) of income over expenditure	149 252	40	191
Non-budgeted accrued expenses for end-of-service liabilities	2 074		5
Prior-period adjustments <sup>c</sup>	_ ** .	(102)	-
Prior-period adjustments	(269)	(102)	(92)
Net excess (shortfall) of income over expenditure	151 057	(62)	104
Cancellation of prior-period obligations	62 163	12	44
Credits returned to Member States	(209 046)	_	(9 082)
Other adjustments to reserves and fund balances	(2 074)	_	_
Reserves and fund balances beginning period	-	2 100	11 034
Reserves and fund balances end of period	2 100	2 050	2 100

# Statement XXVII (concluded)

#### **United Nations Mission in Ethiopia and Eritrea (UNMEE)**

Statement of assets, liabilities and reserves and fund balances as at 30 June 2013 (Thousands of United States dollars)

	2013	2012
Assets		
Cash and term deposits	46	100
Cash pool <sup>d</sup>	3 567	10 328
Assessed contributions receivable from Member States <sup>b</sup>	142	154
Other accounts receivable	31	43
Total assets	3 786	10 625
Liabilities		
Contributions or payments received in advance	45	34
Unliquidated obligations — prior period	_	12
Accounts payable to Member States	1 636	8 434
Other accounts payable	3	3
Inter-fund balances payable	52	42
Total liabilities	1 736	8 525
Reserves and fund balances		
Cumulative surplus	2 050	2 100
Total reserves and fund balances	2 050	2 100
Total liabilities and reserves and fund balances	3 786	10 625

<sup>&</sup>lt;sup>a</sup> See note 2.

The accompanying notes are an integral part of the financial statements.

14-20920 **157/248** 

<sup>&</sup>lt;sup>b</sup> Includes unpaid assessed contributions irrespective of collectability.

<sup>&</sup>lt;sup>c</sup> Represents write-off of the balance in the Commercial Bank of Eritrea of \$85,044, priorperiod expenditures for staff costs of \$12,619 and for operational costs of \$3,215, and bank charges of \$1,082.

Represents share of the cash pool and comprises cash and term deposits of \$479,752, short-term investments of \$1,183,602 (fair value \$1,184,329), long-term investments of \$1,895,166 (fair value \$1,894,204) and accrued interest receivable of \$8,259. See note 10.

#### **Statement XXVIII**

# United Nations Operation in Burundi (ONUB)<sup>a</sup>

Statement of income and expenditure and changes in reserves and fund balances for the period from 21 April 2004 to 31 December 2006 as at 30 June 2013

(Thousands of United States dollars)

	Period		
	21 April 2004 to 30 June 2012	1 July 2012 to 30 June 2013	
Income			
Assessed contributions <sup>b</sup>	819 080	_	-
Interest income	18 215	16	41
Other/miscellaneous income	1 585	2	-
Total income	838 880	18	41
Total expenditure	720 257	-	-
Excess (shortfall) of income over expenditure	118 623	18	41
Non-budgeted accrued expenses for end-of-service liabilities	932	_	_
Prior-period adjustments	(2 191)	(17)	(8)
Net excess (shortfall) of income over expenditure	117 364	1	33
Cancellation of prior-period obligations	35 762	_	_
Credits returned to Member States	(150 792)	_	_
Other adjustments to reserves and fund balances	(932)	_	_
Reserves and fund balances beginning period	-	1 402	1 369
Reserves and fund balances end of period	1 402	1 403	1 402

#### **Statement XXVIII (concluded)**

# **United Nations Operation in Burundi (ONUB)**

Statement of assets, liabilities and reserves and fund balances as at 30 June 2013 (Thousands of United States dollars)

	2013	2012
Assets		
Cash and term deposits	45	29
Cash pool <sup>c</sup>	2 592	2 272
Assessed contributions receivable from Member States <sup>b</sup>	109	785
Accounts receivable from Member States	_	15
Other accounts receivable	-	2
Total assets	2 746	3 103
Liabilities		
Contributions or payments received in advance	607	622
Accounts payable to Member States	686	1 055
Other accounts payable	15	15
Inter-fund balances payable	35	9
Total liabilities	1 343	1 701
Reserves and fund balances		
Cumulative surplus	1 403	1 402
Total reserves and fund balances	1 403	1 402
Total liabilities and reserves and fund balances	2 746	3 103

<sup>&</sup>lt;sup>a</sup> See note 2

The accompanying notes are an integral part of the financial statements.

14-20920 **159/248** 

 $<sup>^{\</sup>it b}$  Includes unpaid assessed contributions irrespective of collectability.

<sup>&</sup>lt;sup>c</sup> Represents share of the cash pool and comprises cash and term deposits of \$348,634, short-term investments of \$860,118 (fair value \$860,646), long-term investments of \$1,377,209 (fair value \$1,376,510) and accrued interest receivable of \$6,002. See note 10.

#### **Statement XXIX**

# **United Nations Mission in Sierra Leone (UNAMSIL) and United Nations Observer Mission in Sierra Leone (UNOMSIL)**<sup>a</sup>

Statement of income and expenditure and changes in reserves and fund balances for the period from 13 July 1998 to 31 December 2005 as at 30 June 2013

(Thousands of United States dollars)

	Period		
	13 July 1998 to 30 June 2012	1 July 2012 to 30 June 2013	1 July 2011 to 30 June 2012
Income			
Assessed contributions <sup>b</sup>	3 057 562	_	-
Voluntary contributions	3 391	_	_
Interest income	73 973	75	143
Other/miscellaneous income	12 623	2	_
Total income	3 147 549	77	143
Total expenditure	2 915 326	_	_
Excess (shortfall) of income over expenditure	232 223	77	143
Non-budgeted accrued expenses for end-of-service liabilities	51	_	_
Prior-period adjustments <sup>c</sup>	(5 184)	(447)	(33)
Net excess (shortfall) of income over expenditure	227 090	(370)	110
Cancellation of prior-period obligations	217 400	_	_
Credits returned to Member States	(442 547)	_	_
Other adjustments to reserves and fund balances	(51)	_	-
Reserves and fund balances, beginning period	-	1 892	1 782
Reserves and fund balances, end of period	1 892	1 522	1 892

#### Statement XXIX (concluded)

# **United Nations Mission in Sierra Leone (UNAMSIL) and United Nations Observer Mission in Sierra Leone (UNOMSIL)**

Statement of assets, liabilities and reserves and fund balances as at 30 June 2013 (Thousands of United States dollars)

15 9 225 12 <b>9 252</b> 1 522 <b>1 522</b>	18 11 687 9 11 714 1 892 1 892
9 225 12 <b>9 252</b>	11 687 9 <b>11 714</b>
9 225	11 687
9 225	11 687
9 225	11 687
15	18
10 774	13 606
-	435
_	11
662	728
10 072	12 432
40	_
2013	2012

<sup>&</sup>lt;sup>a</sup> See note 2

The accompanying notes are an integral part of the financial statements.

14-20920 **161/248** 

 $<sup>^{\</sup>it b}$  Includes unpaid assessed contributions irrespective of collectability.

<sup>&</sup>lt;sup>c</sup> Represents write-off of accounts receivable from vendors of \$420,960 and from staff and military personnel of \$25,211, and bank charges of \$1,023.

d Represents share of the cash pool and comprises cash and term deposits of \$1,354,687, short-term investments of \$3,342,163 (fair value \$3,344,216), long-term investments of \$5,351,422 (fair value \$5,348,708) and accrued interest receivable of \$23,322. See note 10.

#### **Statement XXX**

# United Nations Transitional Administration in East Timor (UNTAET)/United Nations Mission of Support in East Timor (UNMISET) $^a$

Statement of income and expenditure and changes in reserves and fund balances for the period from 1 December 1999 to 20 May 2005 as at 30 June 2013 (Thousands of United States dollars)

	Period		
	1 December 1999 to 30 June 2012		
Income			
Assessed contributions <sup>b</sup>	1 999 127	_	_
Voluntary contributions	300	_	-
Interest income	27 262	33	59
Other income	9 589	-	-
Total income	2 036 278	33	59
Total expenditure	1 884 556	-	-
Excess (shortfall) of income over expenditure	151 722	33	59
Non-budgeted accrued expenses for end-of-service liabilities	23	_	_
Prior-period adjustments <sup>c</sup>	(835)	(340)	(3)
Net excess (shortfall) of income over expenditure	150 910	(307)	56
Cancellation of prior-period obligations	82 812	_	_
Credits returned to Member States	(204 322)	_	_
Other adjustments to reserves and fund balances	(23)	_	_
Reserves and fund balances, beginning of period	-	29 377	29 321
Reserves and fund balances, end of period	29 377	29 070	29 377

# Statement XXX (concluded)

# United Nations Transitional Administration in East Timor (UNTAET)/United Nations Mission of Support in East Timor (UNMISET)

Statement of assets, liabilities and reserves and fund balances as at 30 June 2013 (Thousands of United States dollars)

	2013	2012
Assets		
Cash and term deposits	42	16
Cash pool <sup>d</sup>	3 904	5 820
Assessed contributions receivable from Member $States^b$	27 294	27 363
Accounts receivable from Member States	_	337
Total assets	31 240	33 536
Liabilities		
Contributions or payments received in advance	8	8
Accounts payable to Member States	2 152	4 151
Inter-fund balances payable	10	_
Total liabilities	2 170	4 159
Reserves and fund balances		
Cumulative surplus	29 070	29 377
Total reserves and fund balances	29 070	29 377
Total liabilities and reserves and fund balances	31 240	33 536

<sup>&</sup>lt;sup>a</sup> See note 2

The accompanying notes are an integral part of the financial statements.

14-20920 **163/248** 

<sup>&</sup>lt;sup>b</sup> Includes unpaid assessed contributions irrespective of collectability.

<sup>&</sup>lt;sup>c</sup> Represents write-off of accounts receivable from Member States for sale of equipment of \$335,119 and from staff and military personnel of \$4,282, and bank charges of \$1,003.

Represents share of the cash pool and comprises cash and term deposits of \$525,072, short-term investments of \$1,295,411 (fair value \$1,296,207), long-term investments of \$2,074,194 (fair value \$2,073,142) and accrued interest receivable of \$9,039. See note 10.

#### **Statement XXXI**

# United Nations Iraq-Kuwait Observation Mission $(UNIKOM)^a$

Statement of income and expenditure and changes in reserves and fund balances for the period from 9 April 1991 to 31 October 2003 as at 30 June 2013

(Thousands of United States dollars)

	Period		
	9 April 1991 to 30 June 2012	1 July 2012 to 30 June 2013	1 July 2011 to 30 June 2012
Income			_
Assessed contributions <sup>b</sup>	373 899	_	_
Voluntary contributions	339 827	-	-
Interest income	26 248	11	26
Other/miscellaneous income	7 254	_	-
Total income	747 228	11	26
Total expenditure	647 152	_	_
Excess (shortfall) of income over expenditure	100 076	11	26
Prior-period adjustments	(685)	(1)	(1)
Net excess (shortfall) of income over expenditure	99 391	10	25
Cancellation of prior-period obligations	23 512	-	_
Credits returned to Member States	(122 290)	_	_
Reserves and fund balances, beginning of period		613	588
Reserves and fund balances, end of period	613	623	613

# Statement XXXI (concluded)

# **United Nations Iraq-Kuwait Observation Mission (UNIKOM)**

Statement of assets, liabilities and reserves and fund balances as at 30 June 2013 (Thousands of United States dollars)

623	613
623	613
1 155	1 876
7	_
1 147	1 875
1	1
1 778	2 489
517	520
1 218	1 942
43	27
2013	2012
	43 1 218 517 1 778  1 147 7 1 155

<sup>&</sup>lt;sup>a</sup> See note 2.

The accompanying notes are an integral part of the financial statements.

14-20920 **165/248** 

b Includes unpaid assessed contributions irrespective of collectability.

<sup>&</sup>lt;sup>c</sup> Represents net share of the cash pool and comprises cash and term deposits of \$163,828, short-term investments of \$404,182 (fair value \$404,431), long-term investments of \$647,171 (fair value \$646,843) and accrued interest receivable of \$2,820. See note 10.

#### **Statement XXXII**

# United Nations Mission in Bosnia and Herzegovina $(UNMIBH)^a$

Statement of income and expenditure and changes in reserves and fund balances for the period from 1 January 1996 to 30 June 2003 as at 30 June 2013

(Thousands of United States dollars)

	Period		
	1 January 1996 to 30 June 2012	1 July 2012 to 30 June 2013	1 July 2011 to 30 June 2012
Income			_
Assessed contributions <sup>b</sup>	1 127 149	_	_
Voluntary contributions	158	_	_
Interest income	21 551	53	129
Other/miscellaneous income	20 312	_	-
Total income	1 169 170	53	129
Total expenditure	986 685	_	_
Excess (shortfall) of income over expenditure	182 485	53	129
Prior-period adjustments	(1 114)	(3)	(11)
Net excess (shortfall) of income over expenditure	181 371	50	118
Cancellation of prior-period obligations	26 305	_	_
Credits returned to Member States	(173 223)	_	_
Reserves and fund balances, beginning of period	_	34 453	34 335
Reserves and fund balances, end of period	34 453	34 503	34 453

# Statement XXXII (concluded)

# United Nations Mission in Bosnia and Herzegovina (UNMIBH)

Statement of assets, liabilities and reserves and fund balances as at 30 June 2013 (Thousands of United States dollars)

Total liabilities and reserves and fund balances	39 143	43 624
Total reserves and fund balances	34 503	34 453
Cumulative surplus	34 503	34 453
Reserves and fund balances		
Total liabilities	4 640	9 171
Inter-fund balances payable	7	43
Accounts payable to Member States	4 633	9 128
Liabilities		
Total assets	39 143	43 624
Accounts receivable from Member States	_	1
Assessed contributions receivable from Member States $^b$	33 939	33 949
Cash pool <sup>c</sup>	5 157	9 669
Cash and term deposits	47	5
Assets		
	2013	2012

<sup>&</sup>lt;sup>a</sup> See note 2.

The accompanying notes are an integral part of the financial statements.

14-20920 **167/248** 

b Includes unpaid assessed contributions irrespective of collectability.

<sup>&</sup>lt;sup>c</sup> Represents share of the cash pool and comprises cash and term deposits of \$693,615, short-term investments of \$1,711,225 (fair value \$1,712,276), long-term investments of \$2,739,989 (fair value \$2,738,599) and accrued interest receivable of \$11,941. See note 10.

#### **Statement XXXIII**

# United Nations Mission of Observers in Tajikistan $(UNMOT)^a$

Statement of income and expenditure and changes in reserves and fund balances for the period from 16 December 1994 to 15 May 2000 as at 30 June 2013

(Thousands of United States dollars)

	Period		
	16 December 1994 to 30 June 2012		
Income			
Assessed contributions <sup>b</sup>	72 145	_	_
Voluntary contributions	2 057	-	-
Interest income	4 691	11	26
Other/miscellaneous income	796	-	-
Total income	79 689	11	26
Total expenditure	59 414	_	_
Excess (shortfall) of income over expenditure	20 275	11	26
Prior-period adjustments	(1 009)	(1)	(1)
Net excess (shortfall) of income over expenditure	19 266	10	25
Cancellation of prior-period obligations	4 601	_	_
Credits returned to Member States	(23 775)	_	_
Reserves and fund balances, beginning of period	-	92	67
Reserves and fund balances, end of period	92	102	92

#### **Statement XXXIII (concluded)**

# **United Nations Mission of Observers in Tajikistan (UNMOT)**

Statement of assets, liabilities and reserves and fund balances as at 30 June 2013 (Thousands of United States dollars)

	2013	2012
Assets		
Cash and term deposits	50	31
Cash pool <sup>c</sup>	1 072	1 981
Assessed contributions receivable from Member States <sup>b</sup>	1	1
Total assets	1 123	2 013
Liabilities		
Accounts payable to Member States	1 020	1 920
Inter-fund balances payable	1	1
Total liabilities	1 021	1 921
Reserves and fund balances		
Cumulative surplus	102	92
Total reserves and fund balances	102	92
Total liabilities and reserves and fund balances	1 123	2 013

<sup>&</sup>lt;sup>a</sup> See note 2.

The accompanying notes are an integral part of the financial statements.

14-20920 **169/248** 

 $<sup>^{\</sup>it b}$  Includes unpaid assessed contributions irrespective of collectability.

<sup>&</sup>lt;sup>c</sup> Represents share of the cash pool and comprises cash and term deposits of \$144,222, short-term investments of \$355,811 (fair value \$356,030), long-term investments of \$569,720 (fair value \$569,431) and accrued interest receivable of \$2,483. See note 10.

#### **Statement XXXIV**

# United Nations Support Mission in Haiti (UNSMIH), United Nations Transition Mission in Haiti (UNTMIH) and United Nations Civilian Police Mission in Haiti (MIPONUH)<sup>a</sup>

Statement of income and expenditure and changes in reserves and fund balances for the period from 1 July 1996 to 15 March 2000 as at 30 June 2013

(Thousands of United States dollars)

	Period		
	1 July 1996 to 30 June 2012	1 July 2012 to 30 June 2013	1 July 2011 to 30 June 2012
Income			
Assessed contributions <sup>b</sup>	133 035	_	_
Voluntary contributions	4 766	-	-
Interest income	3 774	1	2
Other/miscellaneous income	3 943	_	_
Total income	145 518	1	2
Total expenditure	123 566	-	-
Excess (shortfall) of income over expenditure	21 952	1	2
Prior-period adjustments	(296)	(44)	(1)
Net excess (shortfall) of income over expenditure	21 656	(43)	1
Cancellation of prior-period obligations	4 630	-	-
Credits returned to Member States	(14 127)	_	_
Reserves and fund balances, beginning of period	_	12 159	12 158
Reserves and fund balances, end of period	12 159	12 116	12 159

# Statement XXXIV (concluded)

### United Nations Support Mission in Haiti (UNSMIH), United Nations Transition Mission in Haiti (UNTMIH) and United Nations Civilian Police Mission in Haiti (MIPONUH)

Statement of assets, liabilities and reserves and fund balances as at 30 June 2013 (Thousands of United States dollars)

	2013	2012
Assets		
Cash and term deposits	21	21
Cash pool <sup>c</sup>	186	184
Assessed contributions receivable from Member States <sup>b</sup>	19 389	19 390
Accounts receivable from Member States	_	43
Inter-fund balance receivable	_	1
Total assets	19 596	19 639
Liabilities		
Accounts payable to Member States	114	114
Due to United Nations Mission in Haiti	7 366	7 366
Total liabilities	7 480	7 480
Reserves and fund balances		
Authorized retained surplus <sup>d</sup>	11 186	11 186
Cumulative surplus	930	973
Total reserves and fund balances	12 116	12 159
Total liabilities and reserves and fund balances	19 596	19 639

a See note 2

The accompanying notes are an integral part of the financial statements.

14-20920 **171/248** 

 $<sup>^{\</sup>it b}$  Includes unpaid assessed contributions irrespective of collectability.

<sup>&</sup>lt;sup>c</sup> Represents share of the cash pool and comprises cash and term deposits of \$25,001, short-term investments of \$61,682 (fair value \$61,719), long-term investments of \$98,764 (fair value \$98,714) and accrued interest receivable of \$430. See note 10.

<sup>&</sup>lt;sup>d</sup> See note 8.

#### **Statement XXXV**

# United Nations Mission in the Central African Republic (MINURCA) $^a$

Statement of income and expenditure and changes in reserves and fund balances for the period from 15 April 1998 to 15 February 2000 as at 30 June 2013

(Thousands of United States dollars)

_	Period		
	15 April 1998 to 30 June 2012	1 July 2012 to 30 June 2013	1 July 2011 to 30 June 2012
Income			
Assessed contributions <sup>b</sup>	123 075	_	_
Voluntary contributions	4 527	_	_
Interest income	992	_	1
Other/miscellaneous income	765	-	_
Total income	129 359	_	1
Total expenditure	121 423	_	_
Excess (shortfall) of income over expenditure	7 936	-	1
Prior-period adjustments	(166)	(1)	(1)
Net excess (shortfall) of income over expenditure	7 770	(1)	_
Cancellation of prior-period obligations	10 237	_	_
Credits returned to Member States	(6 284)	_	_
Reserves and fund balances, beginning of period	-	11 723	11 723
Reserves and fund balances, end of period	11 723	11 722	11 723

# Statement XXXV (concluded)

# **United Nations Mission in the Central African Republic (MINURCA)**

Statement of assets, liabilities and reserves and fund balances as at 30 June 2013 (Thousands of United States dollars)

	2013	2012
Assets		
Cash and term deposits	35	45
Cash pool <sup>c</sup>	10	75
Assessed contributions receivable from Member States <sup>b</sup>	35 545	35 545
Total assets	35 590	35 665
Liabilities		
Accounts payable to Member States	7 480	7 480
Inter-fund balances payable	118	192
Due to United Nations Peacekeeping Reserve Fund	12 820	12 820
Due to United Nations Mission in Haiti	3 200	3 200
Due to United Nations Peace Forces	250	250
Total liabilities	23 868	23 942
Reserves and fund balances		
Authorized retained surplus <sup>d</sup>	6 236	6 236
Cumulative surplus	5 486	5 487
Total reserves and fund balances	11 722	11 723
Total liabilities and reserves and fund balances	35 590	35 665

<sup>&</sup>lt;sup>a</sup> See note 2.

The accompanying notes are an integral part of the financial statements.

14-20920 173/248

<sup>&</sup>lt;sup>b</sup> Includes unpaid assessed contributions irrespective of collectability.

<sup>&</sup>lt;sup>c</sup> Represents share of the cash pool and comprises cash and term deposits of \$1,442, short-term investments of \$3,557 (fair value \$3,559), long-term investments of \$5,696 (fair value \$5,693) and accrued interest receivable of \$25. See note 12.

<sup>&</sup>lt;sup>d</sup> See note 8.

#### **Statement XXXVI**

# United Nations Observer Mission in Angola (MONUA) and United Nations Angola Verification Mission (UNAVEM)<sup>a</sup>

Statement of income and expenditure and changes in reserves and fund balances for the period from 3 January 1989 to 26 February 1999 as at 30 June 2013 (Thousands of United States dollars)

	Period		
	3 January 1989 to 30 June 2012	1 July 2012 to 30 June 2013	1 July 2011 to 30 June 2012
Income			
Assessed contributions <sup>b</sup>	1 267 792	_	-
Interest income	43 530	104	174
Other/miscellaneous income	31 545	_	_
Total income	1 342 867	104	174
Total expenditure	1 205 792	_	_
Excess (shortfall) of income over expenditure	137 075	104	174
Prior-period adjustments <sup>c</sup>	(24 960)	(8 033)	(1)
Net excess (shortfall) of income over expenditure	112 115	(7 929)	173
Cancellation of prior-period obligations	52 699	_	_
Credits returned to Member States	(112 075)	_	_
Reserves and fund balances, beginning of period	_	52 739	52 566
Reserves and fund balances, end of period	52 739	44 810	52 739

# Statement XXXVI (concluded)

# **United Nations Observer Mission in Angola (MONUA) and United Nations Angola Verification Mission (UNAVEM)**

Statement of assets, liabilities and reserves and fund balances as at 30 June 2013 (Thousands of United States dollars)

	2013	2012
Assets		
Cash and term deposits	46	1
Cash pool <sup>d</sup>	14 937	15 711
Assessed contributions receivable from Member States <sup>b</sup>	34 891	34 893
Accounts receivable from Member States	-	8 032
Due from United Nations Supervision Mission in the Syrian Arab Republic	_	3 000
Other accounts receivable	432	432
Total assets	50 306	62 069
Liabilities		
Contributions or payments received in advance	3	9 330
Accounts payable to Member States	5 488	_
Inter-fund balances payable	5	_
Total liabilities	5 496	9 330
Reserves and fund balances		
Cumulative surplus	44 810	52 739
Total reserves and fund balances	44 810	52 739
Total liabilities and reserves and fund balances	50 306	62 069

<sup>&</sup>lt;sup>a</sup> See note 2.

The accompanying notes are an integral part of the financial statements.

14-20920 **175/248** 

<sup>&</sup>lt;sup>b</sup> Includes unpaid assessed contributions irrespective of collectability.

<sup>&</sup>lt;sup>c</sup> Represents write-off of accounts receivable from Member States of \$8,023,586 for sale of equipment and of \$8,892 for other charges, and bank charges of \$1,079.

<sup>&</sup>lt;sup>d</sup> Represents share of the cash pool and comprises cash and term deposits of \$2,009,151, short-term investments of \$4,956,798 (fair value \$4,959,843), long-term investments of \$7,936,753 (fair value \$7,932,728) and accrued interest receivable of \$34,588. See note 10.

#### **Statement XXXVII**

# United Nations Preventive Deployment Force (UNPREDEP)<sup>a</sup>

Statement of income and expenditure and changes in reserves and fund balances for the period from 1 January 1996 to 15 October 1999 as at 30 June 2013 (Thousands of United States dollars)

	Period		
	1 January 1996 to 30 June 2012	1 July 2012 to 30 June 2013	1 July 2011 to 30 June 2012
Income			
Assessed contributions <sup>b</sup>	166 563	_	_
Voluntary contributions	2	-	_
Interest income	22 711	57	116
Other/miscellaneous income	3 984	-	_
Total income	193 260	57	116
Total expenditure	152 276	-	_
Excess (shortfall) of income over expenditure	40 984	57	116
Prior-period adjustments	(263)	(1)	(1)
Net excess (shortfall) of income over expenditure	40 721	56	115
Cancellation of prior-period obligations	10 788	-	_
Credits returned to Member States	(49 910)	_	_
Reserves and fund balances, beginning of period	-	1 599	1 484
Reserves and fund balances, end of period	1 599	1 655	1 599

#### **Statement XXXVII (concluded)**

# **United Nations Preventive Deployment Force (UNPREDEP)**

Statement of assets, liabilities and reserves and fund balances as at 30 June 2013 (Thousands of United States dollars)

	2013	2012
Assets		
Cash and term deposits	49	_
Cash pool <sup>c</sup>	6 592	9 710
Assessed contributions receivable from Member $States^b$	1 236	1 238
Total assets	7 877	10 948
Liabilities		
Accounts payable to Member States	6 217	9 349
Inter-fund balance payable	5	-
Total liabilities	6 222	9 349
Reserves and fund balances		
Cumulative surplus	1 655	1 599
Total reserves and fund balances	1 655	1 599
Total liabilities and reserves and fund balances	7 877	10 948

<sup>&</sup>lt;sup>a</sup> See note 2.

The accompanying notes are an integral part of the financial statements.

14-20920 **177/248** 

<sup>&</sup>lt;sup>b</sup> Includes unpaid assessed contributions irrespective of collectability.

<sup>&</sup>lt;sup>c</sup> Represents share of the cash pool and comprises cash and term deposits of \$886,652, short-term investments of \$2,187,468 (fair value \$2,188,811), long-term investments of \$3,502,541 (fair value \$3,500,765) and accrued interest receivable of \$15,264. See note 10.

#### **Statement XXXVIII**

# United Nations Transitional Administration for Eastern Slavonia, Baranja and Western Sirmium (UNTAES) and United Nations Civilian Police Support Group (UNPSG)<sup>a</sup>

Statement of income and expenditure and changes in reserves and fund balances for the period from 15 January 1996 to 30 November 1998 as at 30 June 2013 (Thousands of United States dollars)

	Period		
	15 January 1996 to 30 June 2012	1 July 2012 to 30 June 2013	1 July 2011 to 30 June 2012
Income			
Assessed contributions <sup>b</sup>	517 546	_	_
Voluntary contributions	298	-	_
Interest income	33 956	51	121
Other/miscellaneous income	4 300	_	_
Total income	556 100	51	121
Total expenditure	461 345	-	_
Excess (shortfall) of income over expenditure	94 755	51	121
Prior-period adjustments	(3 961)	(1)	(1)
Net excess (shortfall) of income over expenditure	90 794	50	120
Cancellation of prior-period obligations	32 771	-	_
Credits returned to Member States	(114 438)	-	_
Reserves and fund balances, beginning of period	-	9 127	9 007
Reserves and fund balances, end of period	9 127	9 177	9 127

#### **Statement XXXVII (concluded)**

# United Nations Transitional Administration for Eastern Slavonia, Baranja and Western Sirmium (UNTAES) and United Nations Civilian Police Support Group (UNPSG)

Statement of assets, liabilities and reserves and fund balances as at 30 June 2013 (Thousands of United States dollars)

	2013	2012
Assets		
Cash and term deposits	47	_
Cash pool <sup>c</sup>	5 346	9 200
Assessed contributions receivable from Member States <sup>b</sup>	8 720	8 725
Total assets	14 113	17 925
Liabilities		
Accounts payable to Member States	4 931	8 798
Inter-fund balances payable	5	-
Total liabilities	4 936	8 798
Reserves and fund balances		
Cumulative surplus	9 177	9 127
Total reserves and fund balances	9 177	9 127
Total liabilities and reserves and fund balances	14 113	17 925

<sup>&</sup>lt;sup>a</sup> See note 2.

The accompanying notes are an integral part of the financial statements.

14-20920 **179/248** 

<sup>&</sup>lt;sup>b</sup> Includes unpaid assessed contributions irrespective of collectability.

<sup>&</sup>lt;sup>c</sup> Represents share of the cash pool and comprises cash and term deposits of \$719,053, short-term investments of \$1,773,983 (fair value \$1,775,072), long-term investments of \$2,840,475 (fair value \$2,839,035) and accrued interest receivable \$12,379. See note 10.

#### **Statement XXXIX**

# United Nations Observer Mission in Liberia (UNOMIL)<sup>a</sup>

Statement of income and expenditure and changes in reserves and fund balances for the period from 22 September 1993 to 30 June 1998 as at 30 June 2013

(Thousands of United States dollars)

	Period		
	22 September 1993 to 30 June 2012	1 July 2012 to 30 June 2013	
Income			
Assessed contributions <sup>b</sup>	141 984	-	-
Interest income	6 319	18	41
Other/miscellaneous income	1 270	-	-
Total income	149 573	18	41
Total expenditure	97 401	-	-
Excess (shortfall) of income over expenditure	52 172	18	41
Prior-period adjustments	(813)	(1)	(1)
Net excess (shortfall) of income over expenditure	51 359	17	40
Cancellation of prior-period obligations	5 302	_	_
Credits returned to Member States	(56 514)	-	-
Reserves and fund balances, beginning of period	-	147	107
Reserves and fund balances, end of period	147	164	147

## Statement XXXIX (concluded)

#### **United Nations Observer Mission in Liberia (UNOMIL)**

Statement of assets, liabilities and reserves and fund balances as at 30 June 2013 (Thousands of United States dollars)

Total liabilities and reserves and fund balances	1 847	3 149
Total reserves and fund balances	164	147
Cumulative surplus	164	147
Reserves and fund balances		
Total liabilities	1 683	3 002
Inter-fund balances payable	2	1
Accounts payable to Member States	1 681	2 999
Contributions or payments received in advance	-	2
Liabilities		
Total assets	1 847	3 149
Assessed contributions receivable from Member States <sup>b</sup>	3	4
Cash pool <sup>c</sup>	1 800	3 132
Cash and term deposits	44	13
Assets		
	2013	2012

<sup>&</sup>lt;sup>a</sup> See note 2.

The accompanying notes are an integral part of the financial statements.

14-20920 **181/248** 

b Includes unpaid assessed contributions irrespective of collectability.

<sup>&</sup>lt;sup>c</sup> Represents share of the cash pool and comprises cash and term deposits of \$242,054, short-term investments of \$597,175 (fair value \$597,542), long-term investments of \$956,188 (fair value \$955,703) and accrued interest receivable of \$4,167. See note 10.

#### **Statement XL**

## United Nations Peace Forces (UNPF)<sup>a</sup>

Statement of income and expenditure and changes in reserves and fund balances for the period from 12 January 1992 to 30 June 1997 as at 30 June 2013

(Thousands of United States dollars)

		Period	
	12 January 1992 to 30 June 2012	1 July 2012 to 30 June 2013	1 July 2011 to 30 June 2012
Income			
Assessed contributions <sup>b</sup>	5 082 587	_	_
Voluntary contributions	37 360	_	-
Interest income	80 596	416	691
Other/miscellaneous income	91 776	_	-
Total income	5 292 319	416	691
Total expenditure	4 867 418	_	-
Excess (shortfall) of income over expenditure	424 901	416	691
Prior-period adjustments	(2 632)	(1)	(9)
Net excess (shortfall) of income over expenditure	422 269	415	682
Cancellation of prior-period obligations	275 263	_	_
Credits returned to Member States	(399 163)	_	-
Transfer to other funds	(118 003)	_	-
Reserves and fund balances, beginning of period	-	180 366	179 684
Reserves and fund balances, end of period	180 366	180 781	180 366

## Statement XL (concluded)

### **United Nations Peace Forces (UNPF)**

Statement of assets, liabilities and reserves and fund balances as at 30 June 2013 (Thousands of United States dollars)

	2013	2012
Assets		
Cash and term deposits	49	37
Cash pool <sup>c</sup>	55 205	66 971
Assessed contributions receivable from Member $States^b$	131 680	137 825
Accounts receivable from Member States <sup>d</sup>	127 380	127 380
Due from United Nations Mission in the Central African Republic	250	250
Due from United Nations Mission for the Referendum in Western Sahara	13 000	10 500
Due from United Nations Interim Administration Mission in Kosovo	28 000	23 000
Total assets	355 564	365 963
Liabilities		
Accounts payable to Member States	47 391	58 210
Inter-fund balance payable	12	7
Deferred credits <sup>d</sup>	127 380	127 380
Total liabilities	174 783	185 597
Reserves and fund balances		
Cumulative surplus	180 781	180 366
Total reserves and fund balances	180 781	180 366
Total liabilities and reserves and fund balances	355 564	365 963

<sup>&</sup>lt;sup>a</sup> See note 2

The accompanying notes are an integral part of the financial statements.

14-20920 **183/248** 

<sup>&</sup>lt;sup>b</sup> Includes assessed contributions unpaid irrespective of collectability.

<sup>&</sup>lt;sup>c</sup> Represents share of the cash pool and comprises cash and term deposits of \$7,425,410, short-term investments of \$18,319,311 (fair value \$18,330,563), long-term investments of \$29,332,613 (fair value \$29,317,736) and accrued interest receivable of \$127,832. See note 10.

In accordance with General Assembly resolution 51/12 A, represents expenditures totalling \$127,379,954 which are reimbursable by Member States as detailed in the report of the Secretary-General (A/54/803). The equivalent amount is also included in deferred credits.

#### **Statement XLI**

# Military Observer Group of the United Nations Verification Mission in Guatemala $(MINUGUA)^a$

Statement of income and expenditure and changes in reserves and fund balances for the period from 15 February 1997 to 31 May 1997 as at 30 June 2013

(Thousands of United States dollars)

	Period		
	15 February 1997 to 30 June 2012	1 July 2012 to 30 June 2013	1 July 2011 to 30 June 2012
Income			
Assessed contributions <sup>b</sup>	4 000	-	-
Interest income	48	_	-
Other/miscellaneous income	83	-	-
Total income	4 131	-	_
Total expenditure	3 946	_	_
Excess (shortfall) of income over expenditure	185	_	_
Prior-period adjustments	(11)	-	-
Net excess (shortfall) of income over expenditure	174	-	-
Cancellation of prior-period obligations	138	-	_
Credits returned to Member States	(292)	-	-
Reserves and fund balances, beginning of period	_	20	20
Reserves and fund balances, end of period	20	20	20

## **Statement XLI (concluded)**

# Military Observer Group of the United Nations Verification Mission in Guatemala (MINUGUA)

Statement of assets, liabilities and reserves and fund balances as at 30 June 2013 (Thousands of United States dollars)

Total liabilities and reserves and fund balances	144	145
Total reserves and fund balances	20	20
Cumulative surplus	2	2
Authorized retained surplus <sup>c</sup>	18	18
Reserves and fund balances		
Total liabilities	124	125
Inter-fund balances payable	124	125
Liabilities		
Total assets	144	145
Assessed contributions receivable from Member States <sup>b</sup>	144	145
Assets		
	2013	2012

<sup>&</sup>lt;sup>a</sup> See note 2.

The accompanying notes are an integral part of the financial statements.

14-20920 **185/248** 

 $<sup>^{\</sup>it b}$  Includes unpaid assessed contributions irrespective of collectability.

<sup>&</sup>lt;sup>c</sup> See note 8

#### **Statement XLII**

## United Nations Mission in Haiti (UNMIH)<sup>a</sup>

Statement of income and expenditure and changes in reserves and fund balances for the period from 23 September 1993 to 31 July 1996 as at 30 June 2013

(Thousands of United States dollars)

		Period	
	23 September 1993 to 30 June 2012	1 July 2012 to 30 June 2013	1 July 2011 to 30 June 2012
Income			
Assessed contributions <sup>b</sup>	357 541	_	_
Voluntary contributions	1	-	-
Interest income	44 978	276	404
Other/miscellaneous income	3 058	-	_
Total income	405 578	276	404
Total expenditure	306 156	_	_
Excess (shortfall) of income over expenditure	99 422	276	404
Prior-period adjustments	(1 852)	(2)	(1)
Net excess (shortfall) of income over expenditure	97 570	274	403
Cancellation of prior-period obligations	34 801	_	_
Credits returned to Member States	(85 683)	_	_
Transfer to other funds	(25 815)	-	-
Other adjustments to reserves and fund balances	22	-	-
Reserves and fund balances, beginning of period	_	20 895	20 492
Reserves and fund balances, end of period	20 895	21 169	20 895

### **Statement XLII (concluded)**

### **United Nations Mission in Haiti (UNMIH)**

Statement of assets, liabilities and reserves and fund balances as at 30 June 2013 (Thousands of United States dollars)

	2013	2012
Assets		
Cash and term deposits	38	4
Cash pool <sup>c</sup>	42 798	37 963
Assessed contributions receivable from Member States <sup>b</sup>	13	14
Accounts receivable from Member States	_	1
Due from United Nations Civilian Police Mission in Haiti	7 366	7 366
Due from United Nations Mission in the Central African Republic	3 200	3 200
Due from United Nations Mission in Kosovo	-	8 500
Total assets	53 415	57 048
Liabilities		
Accounts payable to Member States	32 241	36 153
Inter-fund balance payable	5	_
Total liabilities	32 246	36 153
Reserves and fund balances		
Cumulative surplus	21 169	20 895
Total reserves and fund balances	21 169	20 895
Total liabilities and reserves and fund balances	53 415	57 048

<sup>&</sup>lt;sup>a</sup> See note 2.

The accompanying notes are an integral part of the financial statements.

14-20920 **187/248** 

<sup>&</sup>lt;sup>b</sup> Includes unpaid assessed contributions irrespective of collectability.

<sup>&</sup>lt;sup>c</sup> Represents share of the cash pool and comprises cash and term deposits of \$5,756,612, short-term investments of \$14,202,200 (fair value \$14,210,924), long-term investments of \$22,740,356 (fair value \$22,728,822) and accrued interest receivable of \$99,103. See note 10.

#### **Statement XLIII**

# United Nations Assistance Mission for Rwanda (UNAMIR) and United Nations Observer Mission Uganda-Rwanda (UNOMUR) $^a$

Statement of income and expenditure and changes in reserves and fund balances for the period from 22 June 1993 to 19 April 1996 as at 30 June 2013

(Thousands of United States dollars)

	Period		
	22 June 1993 to 30 June 2012	1 July 2012 to 30 June 2013	1 July 2011 to 30 June 2012
Income			
Assessed contributions <sup>b</sup>	512 318	_	-
Voluntary contributions	477	_	_
Interest income	26 414	109	202
Other/miscellaneous income	6 999	-	-
Total income	546 208	109	202
Total expenditure	435 657	_	-
Excess (shortfall) of income over expenditure	110 551	109	202
Prior-period adjustments	(27 186)	(1)	(1)
Net excess (shortfall) of income over expenditure	83 365	108	201
Cancellation of prior-period obligations	20 919	_	_
Credits returned to Member States	(54 775)	_	_
Transfer to other funds	(38 068)	_	_
Reserves and fund balances, beginning of period	_	11 441	11 240
Reserves and fund balances, end of period	11 441	11 549	11 441

## **Statement XLIII (concluded)**

# United Nations Assistance Mission for Rwanda (UNAMIR) and United Nations Observer Mission Uganda-Rwanda (UNOMUR)

Statement of assets, liabilities and reserves and fund balances as at 30 June 2013 (Thousands of United States dollars)

	2013	2012
Assets		
Cash and term deposits	44	6
Cash pool <sup>c</sup>	16 206	14 221
Assessed contributions receivable from Member $States^b$	1 271	1 328
Due from United Nations Mission for the Referendum in Western Sahara	_	6 000
Total assets	17 521	21 555
Liabilities		
Accounts payable to Member States	5 967	10 109
Inter-fund balances payable	5	5
Total liabilities	5 972	10 114
Reserves and fund balances		
Cumulative surplus	11 549	11 441
Total reserves and fund balances	11 549	11 441
Total liabilities and reserves and fund balances	17 521	21 555

<sup>&</sup>lt;sup>a</sup> In accordance with Security Council resolution 846 (1993), the accounts of UNAMIR and UNOMUR were consolidated with effect from 23 December 1993. See note 2.

14-20920 **189/248** 

b Includes unpaid assessed contributions irrespective of collectability.

<sup>&</sup>lt;sup>c</sup> Represents share of the cash pool and comprises cash and term deposits of \$2,179,762, short-term investments of \$5,377,714 (fair value \$5,381,017), long-term investments of \$8,610,718 (fair value \$8,606,349) and accrued interest of \$37,526. See note 10.

#### **Statement XLIV**

## United Nations Observer Mission in El Salvador (ONUSAL)<sup>a</sup>

Statement of income and expenditure and changes in reserves and fund balances for the period from 7 November 1989 to 31 May 1995 as at 30 June 2013  $\,$ 

(Thousands of United Nations dollars)

	Period		
	7 November 1989 to 30 June 2012	1 July 2012 to 30 June 2013	1 July 2011 to 30 June 2012
Income			
Assessed contributions <sup>b</sup>	238 987	_	-
Voluntary contributions	1 641	-	-
Interest income	5 692	13	32
Other/miscellaneous income	2 612	-	-
Total income	248 932	13	32
Total expenditure	199 484	_	-
Excess (shortfall) of income over expenditure	49 448	13	32
Prior-period adjustments	(1 094)	(1)	(1)
Net excess (shortfall) of income over expenditure	48 354	12	31
Cancellation of prior-period obligations	5 176	_	_
Credits returned to Member States	(52 826)	_	_
Transfer to United Nations Peacekeeping Reserve Fund	(258)	_	_
Reserves and fund balances, beginning of period	_	446	415
Reserves and fund balances, end of period	446	458	446

## **Statement XLIV (concluded)**

#### **United Nations Observer Mission in El Salvador (ONUSAL)**

Statement of assets, liabilities and reserves and fund balances as at 30 June 2013 (Thousands of United Nations dollars)

	2013	2012
Assets		
Cash and term deposits	43	15
Cash pool <sup>c</sup>	1 467	2 339
Assessed contributions receivable from Member States <sup>b</sup>	251	312
Total assets	1 761	2 666
Liabilities		
Contributions or payments received in advance	1	2 220
Accounts payable to Member States	1 300	-
Inter-fund balances payable	2	-
Total liabilities	1 303	2 220
Reserves and fund balances		
Cumulative surplus	458	446
Total reserves and fund balances	458	446
Total liabilities and reserves and fund balances	1 761	2 666

<sup>&</sup>lt;sup>a</sup> In accordance with General Assembly resolution 47/223, the operations of the United Nations Observer Group in Central America (ONUCA) have been incorporated into ONUSAL. See note 2.

The accompanying notes are an integral part of the financial statements.

14-20920 **191/248** 

<sup>&</sup>lt;sup>b</sup> Includes unpaid assessed contributions irrespective of collectability.

<sup>&</sup>lt;sup>c</sup> Represents share of the cash pool and comprises cash and term deposits of \$197,323, short-term investments of \$486,818 (fair value \$487,117), long-term investments of \$779,487 (fair value \$779,091) and accrued interest receivable of \$3,397. See note 10.

#### **Statement XLV**

## United Nations Operation in Mozambique $(ONUMOZ)^a$

Statement of income and expenditure and changes in reserves and fund balances for the period from 15 October 1992 to 31 March 1995 as at 30 June 2013 (Thousands of United Nations dollars)

	Period		
	15 October 1992 to 30 June 2012	1 July 2012 to 30 June 2013	1 July 2011 to 30 June 2012
Income			
Assessed contributions <sup>b</sup>	561 098	_	_
Interest income	8 248	3	7
Other/miscellaneous income	4 334	_	_
Total income	573 680	3	7
Total expenditure	492 556	_	_
Excess (shortfall) of income over expenditure	81 124	3	7
Prior-period adjustments	(9 752)	(1)	(1)
Net excess (shortfall) of income over expenditure	71 372	2	6
Cancellation of prior-period obligations	24 501	_	_
Credits returned to Member States	(79 139)	_	_
Reserves and fund balances, beginning of period	-	16 734	16 728
Reserves and fund balances, end of period	16 734	16 736	16 734

## Statement XLV (concluded)

## **United Nations Operation in Mozambique (ONUMOZ)**

Statement of assets, liabilities and reserves and fund balances as at 30 June 2013 (Thousands of United Nations dollars)

	2013	2012
Assets		
Cash and term deposits	48	29
Cash pool <sup>c</sup>	332	539
Assessed contributions receivable from Member States $^b$	16 682	16 703
Total assets	17 062	17 271
Liabilities		
Accounts payable to Member States	325	537
Inter-fund balances payable	1	-
Total liabilities	326	537
Reserves and fund balances		
Cumulative surplus	16 736	16 734
Total reserves and fund balances	16 736	16 734
Total liabilities and reserves and fund balances	17 062	17 271

<sup>&</sup>lt;sup>a</sup> See note 2.

The accompanying notes are an integral part of the financial statements.

14-20920 **193/248** 

 $<sup>^{\</sup>it b}$  Includes unpaid assessed contributions irrespective of collectability.

<sup>&</sup>lt;sup>c</sup> Represents share of the cash pool and comprises cash and term deposits of \$44,637, short-term investments of \$110,124 (fair value \$110,192), long-term investments of \$176,329 (fair value \$176,240) and accrued interest receivable of \$768. See note 10.

#### **Statement XLVI**

## United Nations Operation in Somalia $(UNOSOM)^a$

Statement of income and expenditure and changes in reserves and fund balances for the period from 1 May 1992 to 28 February 1995 as at 30 June 2013

(Thousands of United Nations dollars)

	Period		
	1 May 1992 to 30 June 2012	1 July 2012 to 30 June 2013	1 July 2011 to 30 June 2012
Income			
Assessed contributions <sup>b</sup>	1 738 202	_	-
Interest income	10 012	1	1
Other/miscellaneous income	7 076	_	-
Total income	1 755 290	1	1
Total expenditure	1 668 175	_	_
Excess (shortfall) of income over expenditure	87 115	1	1
Prior-period adjustments	(9 705)	(1)	(18)
Net excess (shortfall) of income over expenditure	77 410	_	(17)
Cancellation of prior-period obligations	48 789	_	_
Credits returned to Member States	(83 930)	_	_
Transfer from other funds	103	_	_
Reserves and fund balances, beginning of period	_	42 372	42 389
Reserves and fund balances, end of period	42 372	42 372	42 372

## Statement XLVI (concluded)

## **United Nations Operation in Somalia (UNOSOM)**

Statement of assets, liabilities and reserves and fund balances as at 30 June 2013 (Thousands of United Nations dollars)

	2013	2012
Assets		
Cash and term deposits	26	41
Cash pool <sup>c</sup>	83	82
Assessed contributions receivable from Member States <sup>b</sup>	57 810	57 810
Inter-fund balances receivable	13	-
Total assets	57 932	57 933
Liabilities		
Contributions or payments received in advance	_	1
Accounts payable to Member States	15 560	15 560
Total liabilities	15 560	15 561
Reserves and fund balances		
Authorized retained surplus <sup>d</sup>	37 563	37 563
Cumulative surplus	4 809	4 809
Total reserves and fund balances	42 372	42 372
Total liabilities and reserves and fund balances	57 932	57 933

<sup>&</sup>lt;sup>a</sup> See note 2.

The accompanying notes are an integral part of the financial statements.

14-20920 **195/248** 

 $<sup>^{\</sup>it b}$  Includes unpaid assessed contributions irrespective of collectability.

<sup>&</sup>lt;sup>c</sup> Represents share of the cash pool and comprises cash and term deposits of \$11,174, short-term investments of \$27,567 (fair value \$27,584), long-term investments of \$44,140 (fair value \$44,117) and accrued interest receivable of \$192. See note 12.

 $<sup>^</sup>d$  See note 8.

#### **Statement XLVII**

## United Nations Military Liaison Team in Cambodia $(UNMLT)^a$

Statement of income and expenditure and changes in reserves and fund balances for the period from 15 November 1993 to 15 November 1994 as at 30 June 2013 (Thousands of United Nations dollars)

	Period		
	15 November 1993 to 30 June 2012	1 July 2012 to 30 June 2013	1 July 2011 to 30 June 2012
Income			
Assessed contributions <sup>b</sup>	910	_	-
Interest income	148	_	1
Other/miscellaneous income	91	_	-
Total income	1 149	-	1
Total expenditure	587	-	-
Excess (shortfall) of income over expenditure	562		1
Prior-period adjustments	(16)	(1)	(1)
Net excess (shortfall) of income over expenditure	546	(1)	-
Cancellation of prior-period obligations	5	_	_
Credits returned to Member States	(547)	_	_
Reserves and fund balances, beginning of period	-	4	4
Reserves and fund balances, end of period	4	3	4

## **Statement XLVII (concluded)**

## **United Nations Military Liaison Team in Cambodia (UNMLT)**

Statement of assets, liabilities and reserves and fund balances as at 30 June 2013 (Thousands of United Nations dollars)

	2013	2012
Assets		
Cash and term deposits	29	18
Cash pool <sup>c</sup>	2	82
Total assets	31	100
Liabilities		
Accounts payable to Member States	6	95
Inter-fund balances payable	22	1
Total liabilities	28	96
Reserves and fund balances		
Cumulative surplus	3	4
Total reserves and fund balances	3	4
Total liabilities and reserves and fund balances	31	100

<sup>&</sup>lt;sup>a</sup> See note 2.

The accompanying notes are an integral part of the financial statements.

14-20920 **197/248** 

b Includes unpaid assessed contributions irrespective of collectability.

<sup>&</sup>lt;sup>c</sup> Represents share of the cash pool and comprises cash and term deposits of \$335, short-term investments of \$825 (fair value \$826), long-term investments of \$1,321 (fair value \$1,321) and accrued interest receivable of \$6. See note 10.

#### **Statement XLVIII**

## United Nations Transitional Authority in Cambodia $(UNTAC)^a$

Statement of income and expenditure and changes in reserves and fund balances for the period from 1 November 1991 to 31 March 1994 as at 30 June 2013  $\,$ 

(Thousands of United Nations dollars)

	Period		
	1 November 1991 to 30 June 2012	1 July 2012 to 30 June 2013	1 July 2011 to 30 June 2012
Income			
Assessed contributions <sup>b</sup>	1 599 916	_	_
Voluntary contributions	9 493	_	_
Interest income	7 602	_	_
Other/miscellaneous income	6 601	14	45
Total income	1 623 612	14	45
Total expenditure	1 640 831	_	-
Excess (shortfall) of income over expenditure	(17 219)	14	45
Prior-period adjustments	(2 079)	(1)	(1)
Net excess (shortfall) of income over expenditure	(19 298)	13	44
Cancellation of prior-period obligations	28 435	_	_
Credits returned to Member States	(8 743)	_	_
Reserves and fund balances, beginning of period	_	394	350
Reserves and fund balances, end of period	394	407	394

## Statement XLVIII (concluded)

## **United Nations Transitional Authority in Cambodia (UNTAC)**

Statement of assets, liabilities and reserves and fund balances as at 30 June 2013 (Thousands of United Nations dollars)

	2013	2012
Assets		
Cash and term deposits	42	35
Cash pool <sup>c</sup>	7	7
Assessed contributions receivable from Member States $^{b}$	40 445	40 453
Total assets	40 494	40 495
Liabilities		
Accounts payable to Member States	40 087	40 101
Total liabilities	40 087	40 101
Reserves and fund balances		
Authorized retained surplus <sup>d</sup>	818	818
Cumulative surplus (deficit)	(411)	(424)
Total reserves and fund balances	407	394
Total liabilities and reserves and fund balances	40 494	40 495

<sup>&</sup>lt;sup>a</sup> The special account of the United Nations Mission in Cambodia (UNAMIC) has been consolidated into the special account for the United Nations Transitional Authority in Cambodia (UNTAC). See note 2.

The accompanying notes are an integral part of the financial statements.

14-20920 **199/248** 

 $<sup>^{\</sup>it b}$  Includes unpaid assessed contributions irrespective of collectability.

<sup>&</sup>lt;sup>c</sup> Represents share of the cash pool and comprises cash and term deposits of \$892, short-term investments of \$2,200 (fair value \$2,202), long-term investments of \$3,523 (fair value \$3,522) and accrued interest receivable of \$15. See note 10.

<sup>&</sup>lt;sup>d</sup> See note 8.

#### **Statement XLIX**

## United Nations Transition Assistance Group $(UNTAG)^a$

Statement of income and expenditure and changes in reserves and fund balances for the period from 1 April 1988 to 30 June 1991 as at 30 June 2013

(Thousands of United Nations dollars)

	Period		
	1 April 1988 to 30 June 2012	1 July 2012 to 30 June 2013	1 July 2011 to 30 June 2012
Income			
Assessed contributions <sup>b</sup>	416 162	_	_
Voluntary contributions	23 736	-	_
Interest income	50 946	20	49
Other/miscellaneous income	13 387	_	-
Total income	504 231	20	49
Total expenditure	374 185	_	_
Excess (shortfall) of income over expenditure	130 046	20	49
Prior-period adjustments	(589)	(1)	(1)
Net excess (shortfall) of income over expenditure	129 457	19	48
Cancellation of prior-period obligations	32 016	-	_
Credits returned to Member States	(111 921)	_	_
Transfer to United Nations Peacekeeping Reserve Fund	(49 243)	_	_
Reserves and fund balances, beginning of period	_	309	261
Reserves and fund balances, end of period	309	328	309

## **Statement XLIX (concluded)**

## **United Nations Transition Assistance Group (UNTAG)**

Statement of assets, liabilities and reserves and fund balances as at 30 June 2013 (Thousands of United States dollars)

	2013	2012
Assets		
Cash and term deposits	49	1
Cash pool <sup>c</sup>	2 377	3 522
Assessed contributions receivable from Member $States^b$	8	15
Total assets	2 434	3 538
Liabilities		
Accounts payable to Member States	2 104	3 229
Inter-fund balances payable	2	_
Total liabilities	2 106	3 229
Reserves and fund balances		
Cumulative surplus	328	309
Total reserves and fund balances	328	309
Total liabilities and reserves and fund balances	2 434	3 538

<sup>&</sup>lt;sup>a</sup> See note 2

The accompanying notes are an integral part of the financial statements.

14-20920 **201/248** 

<sup>&</sup>lt;sup>b</sup> Includes unpaid assessed contributions irrespective of collectability.

<sup>&</sup>lt;sup>c</sup> Represents share of the cash pool and comprises cash and term deposits of \$319,711, short-term investments of \$788,761 (fair value \$789,246), long-term investments of \$1,262,953 (fair value \$1,262,313) and accrued interest receivable of \$5,504. See note 10.

#### Statement L

## United Nations Iran-Iraq Military Observer Group $(UNIIMOG)^a$

Statement of income and expenditure and changes in reserves and fund balances for the period from 9 August 1988 to 31 March 1991 as at 30 June 2013 (Thousands of United States dollars)

	Period		
	9 August 1988 to 30 June 2012	1 July 2012 to 30 June 2013	1 July 2011 to 30 June 2012
Income			
Assessed contributions <sup>b</sup>	199 113	-	-
Voluntary contributions	14 715	_	-
Interest income	13 784	16	40
Other/miscellaneous income	12 054	-	-
Total income	239 666	16	40
Total expenditure	177 895	_	-
Excess (shortfall) of income over expenditure	61 771	16	40
Prior-period adjustments	217	(1)	(1)
Net excess (shortfall) of income over expenditure	61 988	15	39
Cancellation of prior-period obligations	4 997	_	_
Credits returned to Member States <sup>c</sup>	(48 685)	_	_
Transfer to United Nations Peacekeeping Reserve Fund	(18 156)	_	_
Reserves and fund balances, beginning of period	_	144	105
Reserves and fund balances, end of period	144	159	144

#### **Statement L (concluded)**

## **United Nations Iran-Iraq Military Observer Group (UNIIMOG)**

Statement of assets, liabilities and reserves and fund balances as at 30 June 2013 (Thousands of United States dollars)

	2013	2012
Assets		_
Cash and term deposits	43	11
Cash pool <sup>c</sup>	1 853	2 870
Assessed contributions receivable from Member States <sup>b</sup>	9	10
Total assets	1 905	2 891
Liabilities		
Accounts payable to Member States	1 744	2 747
Inter-fund balances payable	2	-
Total liabilities	1 746	2 747
Cumulative surplus	159	144
Total reserves and fund balances	159	144
Total liabilities and reserves and fund balances	1 905	2 891

<sup>&</sup>lt;sup>a</sup> See note 2.

The accompanying notes are an integral part of the financial statements.

14-20920 **203/248** 

<sup>&</sup>lt;sup>b</sup> Includes unpaid assessed contributions irrespective of collectability.

<sup>&</sup>lt;sup>c</sup> Represents share of the cash pool and comprises cash and term deposits of \$249,224, short-term investments of \$614,863 (fair value \$615,240), long-term investments of \$984,509 (fair value \$984,010), and accrued interest receivable of \$4,291. See note 12.

#### **Statement LI**

# Special Account for the United Nations Emergency Force (UNEF) $1956^a$

Statement of income and expenditure and changes in reserves and fund balances for the period from 5 November 1956 to 30 June 1967 as at 30 June 2013 (Thousands of United States dollars)

	Period		
	5 November 1956 to 30 June 2012	1 July 2012 to 30 June 2013	1 July 2011 to 30 June 2012
Income			
Assessed contributions <sup>b</sup>	166 375	_	-
Voluntary contributions	28 086	_	_
Proceeds from sale of United Nations bonds	19 207	_	-
Appropriated from United Nations Special Account	3 911	_	_
Miscellaneous, and savings in liquidating obligations and adjustments <sup>c</sup>	3 090	(429)	2 294
Total income	220 669	(429)	2 294
Total expenditure	215 540	_	-
Net excess (shortfall) of income over expenditure	5 129	(429)	2 294
Reserves and fund balances, beginning of period	_	5 129	2 835
Reserves and fund balances, end of period	5 129	4 700	5 129

## **Statement LI (concluded)**

# **Special Account for the United Nations Emergency Force** (UNEF) 1956

Statement of assets, liabilities and reserves and fund balances as at 30 June 2013 (Thousands of United States dollars)

	2013	2012
Assets		
Unpaid assessed contributions <sup>b</sup>	42 627	42 627
Special account for unpaid assessed contributions pursuant to General Assembly resolution 3049 C (XXVII)	5 275	5 275
Excess of authorized expenditures over assessments and applied voluntary contributions	876	876
Inter-fund balances receivable	81	81
Total assets	48 859	48 859
Liabilities		
Accounts payable to Member States	22 616	22 187
Member States' credits for staff assessment income not required to meet the cost of income tax refunds (non-United States share)	465	465
Special account for voluntary contributions to finance unassessed appropriations — to the credit of contributing Member States	614	614
Assessed on economically developed countries to meet reserve requirements $^d$	10 415	10 415
Due to United Nations Special Account	1 932	1 932
Due to United Nations Bond Account	8 117	8 117
Total liabilities	44 159	43 730
Reserves and fund balances		
Cumulative surplus	4 700	5 129
Total reserves and fund balances	4 700	5 129
Total liabilities and reserves and fund balances	48 859	48 859

<sup>&</sup>lt;sup>a</sup> See notes 2 and 3.

The accompanying notes are an integral part of the financial statements.

14-20920 **205/248** 

<sup>&</sup>lt;sup>b</sup> Includes unpaid assessed contributions irrespective of collectability.

<sup>&</sup>lt;sup>c</sup> Represents loss on exchange from the revaluation of accounts payable expressed in local currency.

<sup>&</sup>lt;sup>d</sup> For 1965, \$3,550,000 pursuant to section II of General Assembly resolution 2115 (XX); for 1966, \$3,550,000 pursuant to section III of the resolution; for 1967, \$3,315,000 pursuant to resolution 2194 B (XXI).

#### **Statement LII**

# Ad Hoc Account for the United Nations Operation in the Congo $(ONUC)^a$

Statement of income and expenditure and changes in reserves and fund balances for the period from 14 July 1960 to 30 June 1964 as at 30 June 2013 (Thousands of United States dollars)

		Period	
	14 July 1960 to 30 June 2012	1 July 2012 to 30 June 2013	1 July 2011 to 30 June 2012
Income			
Assessed contributions <sup>b</sup>	241 549	_	-
Voluntary contributions	36 193	-	-
Proceeds from the sale of United Nations bonds	110 726	-	-
Investment income	89	-	_
Miscellaneous, and savings in liquidating obligations and adjustments $^{c}$	45 503	(14)	207
Total income	434 060	(14)	207
Total expenditure	397 437	_	-
Net excess (shortfall) of income over expenditure	36 623	(14)	207
Reserves and fund balances, beginning of period	_	36 623	36 416
Reserves and fund balances, end of period	36 623	36 609	36 623

#### **Statement LII (concluded)**

# Ad Hoc Account for the United Nations Operation in the Congo (ONUC)

Statement of assets, liabilities and reserves and fund balances as at 30 June 2013 (Thousands of United States dollars)

	2013	2012
Assets		
Unpaid assessed contributions <sup>b</sup>	73 892	73 892
Special account for unpaid assessed contributions pursuant to General Assembly resolution 3049 C (XXVII)	6 687	6 687
Excess of authorized expenditures over assessments and applied voluntary contributions $^{d}$	1 973	1 973
Inter-fund balances receivable	914	914
Total assets	83 466	83 466
Liabilities		
Accounts payable to Member States	7 114	7 100
Member States' credits for staff assessment income not required to meet the cost of income tax refunds (non-United States share)	855	855
Special account for voluntary contributions to finance unassessed appropriations — to the credit of contributing Member States	1 560	1 560
Due to United Nations Special Account	1 397	1 397
Due to United Nations Bond Account	35 931	35 931
Total liabilities	46 857	46 843
Reserves and fund balances		
Cumulative surplus	36 609	36 623
Total reserves and fund balances	36 609	36 623
Total liabilities and reserves and fund balances	83 466	83 466

<sup>&</sup>lt;sup>a</sup> See notes 2 and 3.

The accompanying notes are an integral part of the financial statements.

14-20920 **207/248** 

<sup>&</sup>lt;sup>b</sup> Includes unpaid assessed contributions irrespective of collectability.

<sup>&</sup>lt;sup>c</sup> Represents loss on exchange from the revaluation of accounts payable expressed in local currency.

<sup>&</sup>lt;sup>d</sup> For 1961, \$268,455; for the second half of 1963, \$1,118,712; for the first half of 1964, \$585,899.

Schedule 1
United Nations peacekeeping operations

Summary of expenditure for active peacekeeping operations for the period from 1 July 2012 to 30 June 2013 as at 30 June 2013 (Thousands of United States dollars)

				Expendit	ure			
Mission	Appropriation	Military and police personnel	Civilian personnel	Operational requirements	Prorated costs of UNLB and support account	Voluntary contributions (budgeted)	Total expenditure	Unencumbered balance
UNFICYP	58 498	22 583	14 466	17 045	2 392	999	57 485	1 013
UNDOF	55 494	22 547	13 304	17 639	1 999	_	55 489	5
UNIFIL	546 903	280 376	105 509	138 118	22 893	_	546 895	7
MINURSO	63 844	6 564	22 901	27 016	2 544	2 461	61 486	2 358
UNMIK	49 022	564	34 927	9 219	2 059	_	46 769	2 253
MONUSCO	1 406 224	522 728	312 374	507 686	58 685	2 044	1 403 517	2 707
UNMIL	518 139	230 097	126 428	139 875	21 682	53	518 135	5
UNOCI	600 151	288 986	116 151	168 245	25 134	_	598 516	1 635
MINUSTAH	676 707	302 403	140 089	186 755	28 313	_	657 560	19 147
UNMIT	108 388	20 832	58 996	21 775	6 783	_	108 386	2
UNAMID	1 511 892	666 814	294 481	454 427	63 318	_	1 479 040	32 852
UNSOA	455 982	93 301	43 073	276 197	19 077	_	431 648	24 334
UNISFA	269 197	104 351	20 048	133 447	11 265	_	269 111	86
UNMISS	876 161	213 619	223 231	401 597	36 671	_	875 118	1 043
UNSMIS	8 227	1 262	2 053	3 215	_	_	6 530	1 697
MINUSMA	83 690	120	661	81 195	_	_	81 976	1 714
Subtotal	7 288 519	2 777 147	1 528 692	2 583 450	302 814	5 557	7 197 661	90 858
UNLB — strategic deployment stock replenishment	95 411 <sup>a</sup>		_	24 515	_	-	24 515	70 896
Total	7 383 930	2 777 147	1 528 692	2 607 965	302 814	5 557	7 222 176 <sup>b</sup>	161 754

(Footnotes on following page)

#### (Footnotes to Schedule 1)

<sup>a</sup> Appropriations do not apply to strategic deployment stock activities. Instead, funding for strategic deployment stocks is based on current period transfers to peacekeeping and political missions and other offices of \$46,263,581 and fund balances brought forward from the preceding period of \$49,148,052.

d States dollars)
7 222 176
(302 814)
(44 523)
398 308
1
7 273 147

14-20920 **209/248** 

Schedule 2
United Nations Peacekeeping Force in Cyprus (UNFICYP)

United Nations Peacekeeping Force in Cyprus (UNFICYP)
Expenditure for the period from 1 July 2012 to 30 June 2013 as at 30 June 2013
(Thousands of United States dollars)

		Appropriation					
	Original distribution <sup>a</sup> (1)	Redeployment (2)	Revised distribution (3)	Disbursements (4)	Unliquidated obligations (5)	Total expenditure (6)	Balance (3)-(6)
Military and police personnel	23 243	(528)	22 715	21 382	1 201	22 583	132
Civilian personnel	14 224	260	14 484	14 463	3	14 466	18
Operational requirements	17 109	268	17 377	14 651	2 394	17 045	332
Subtotal	54 576	_	54 576	50 496	3 598	54 094	482
Prorated costs							
United Nations Logistics Base	124	_	124	124	_	124	_
Support account for peacekeeping operations	2 268	_	2 268	2 268	-	2 268	_
Subtotal	2 392	_	2 392	2 392	_	2 392	-
Voluntary contributions in kind	1.520		1.520	000		000	521
(budgeted)	1 530		1 530	999	_	999	531
Total	58 498	_	58 498	53 887	3 598	57 485	1 013

<sup>&</sup>lt;sup>a</sup> In accordance with General Assembly resolution 66/268.

Schedule 3
United Nations Disengagement Observer Force (UNDOF)

Expenditure for the period from 1 July 2012 to 30 June 2013 as at 30 June 2013 (Thousands of United States dollars)

		Appropriation					
•	Original distribution <sup>a</sup> (1)	Redeployment (2)	Revised distribution (3)	Disbursements (4)	Unliquidated obligations (5)	Total expenditure (6)	Balance (3)-(6)
Military and police personnel	22 796	(247)	22 549	21 571	976	22 547	2
Civilian personnel	13 537	(230)	13 307	13 236	68	13 304	3
Operational requirements	17 162	477	17 639	8 287	9 352	17 639	-
Subtotal	53 495	_	53 495	43 094	10 396	53 490	5
Prorated costs							
United Nations Logistics Base	104	_	104	104	_	104	_
Support account for peacekeeping operations	1 895	_	1 895	1 895	_	1 895	-
Subtotal	1 999	_	1 999	1 999	_	1 999	_
Total <sup>b</sup>	55 494	_	55 494	45 093	10 396	55 489	5

<sup>&</sup>lt;sup>a</sup> \$47,990,600 in accordance with General Assembly resolution 66/276 and \$7,503,200 in accordance with General Assembly resolution 67/278.

14-20920 211/248

b In addition, voluntary contributions in kind of \$709,180 were received from Japan for engineering equipment, for which budgetary provisions have not been made.

Schedule 4

# **United Nations Interim Force in Lebanon (UNIFIL)**

Expenditure for the period from 1 July 2012 to 30 June 2013 as at 30 June 2013 (Thousands of United States dollars)

		Appropriation					
	Original distribution <sup>a</sup> (1)	Redeployment (2)	Revised distribution (3)	Disbursements (4)	Unliquidated obligations (5)	Total expenditure (6)	Balance (3-6)
Military and police personnel	291 948	(11 567)	280 381	263 007	17 369	280 376	5
Civilian personnel	101 552	3 959	105 511	105 509	-	105 509	2
Operational requirements	130 511	7 607	138 118	125 253	12 864	138 118	_
Subtotal	524 010	_	524 010	493 769	30 233	524 003	7
Prorated costs							
United Nations Logistics Base	1 185	_	1 185	1 185	_	1 185	_
Support account for peacekeeping operations	21 708	_	21 708	21 708	_	21 708	_
Subtotal	22 893	_	22 893	22 893	-	22 893	-
Total	546 903	_	546 903	516 662	30 233	546 895	7

<sup>&</sup>lt;sup>a</sup> In accordance with General Assembly resolution 66/277.

Schedule 5
United Nations Mission for the Referendum in Western Sahara (MINURSO)

Expenditure for the period from 1 July 2012 to 30 June 2013 as at 30 June 2013 (Thousands of United States dollars)

	Appropriation						
	Original distribution <sup>a</sup> (1)	Redeployment (2)	Revised distribution (3)	Disbursements (4)	Unliquidated obligations (5)	Total expenditure (6)	Balance (3)-(6)
Military and police personnel	6 529	329	6 858	5 938	626	6 564	294
Civilian personnel	24 374	(508)	23 866	22 849	52	22 901	965
Operational requirements	27 350	179	27 529	24 454	2 562	27 016	513
Subtotal	58 253	_	58 253	53 241	3 240	56 481	1 772
Prorated costs							
United Nations Logistics Base	132	_	132	132	_	132	_
Support account for peacekeeping operations	2 412	_	2 412	2 412	_	2 412	-
Subtotal	2 544	_	2 544	2 544	_	2 544	-
Voluntary contributions in kind (budgeted)	3 047	_	3 047	2 461	-	2 461	586
Total	63 844	_	63 844	58 246	3 240	61 486	2 358

<sup>&</sup>lt;sup>a</sup> In accordance with General Assembly resolution 66/278.

14-20920 **213/248** 

Schedule 6

## **United Nations Interim Administration Mission in Kosovo (UNMIK)**

Expenditure for the period from 1 July 2012 to 30 June 2013 as at 30 June 2013 (Thousands of United States dollars)

		Appropriation					
	Original distribution <sup>a</sup> (1)	Redeployment (2)	Revised distribution (3)	Disbursements (4)	Unliquidated obligations (5)	Total expenditure (6)	Balance (3)-(6)
Military and police personnel	740	(80)	660	541	23	564	97
Civilian personnel	37 326	(574)	36 752	34 705	222	34 927	1 825
Operational requirements	8 897	654	9 551	7 106	2 113	9 219	332
Subtotal	46 963	_	46 963	42 352	2 358	44 710	2 253
Prorated costs							
United Nations Logistics Base	107	_	107	107	_	107	_
Support account for peacekeeping operations	1 953	-	1 953	1 953	-	1 953	_
Subtotal	2 059	_	2 059	2 059	_	2 059	_
Total	49 022	_	49 022	44 411	2 358	46 769	2 253

<sup>&</sup>lt;sup>a</sup> In accordance with General Assembly resolution 66/274.

Schedule 7

# $\begin{tabular}{ll} \textbf{United Nations Organization Stabilization Mission in the Democratic Republic of the Congo (MONUSCO)} \end{tabular}$

Expenditure for the period from 1 July 2012 to 30 June 2013 as at 30 June 2013 (Thousands of United States dollars)

		Appropriation					
	Original distribution <sup>a</sup> (1)	Redeployment (2)	Revised distribution (3)	Disbursements (4)	Unliquidated obligations (5)	Total expenditure (6)	Balance (3)-(6)
Military and police personnel	513 640	9 349	522 989	484 536	38 192	522 728	261
Civilian personnel	312 365	929	313 294	310 351	2 023	312 374	920
Operational requirements	517 588	(10 278)	507 310	420 846	86 840	507 686	(376)
Subtotal	1 343 593	_	1 343 593	1 215 733	127 055	1 342 788	805
Prorated costs							
United Nations Logistics Base	3 038	_	3 038	3 038	_	3 038	_
Support account for peacekeeping operations	55 647	_	55 647	55 647	-	55 647	-
Subtotal	58 685	_	58 685	58 685	_	58 685	-
Voluntary contributions in kind (budgeted)	3 946	_	3 946	2 044	-	2 044	1 902
Total	1 406 224	_	1 406 224	1 276 462	127 055	1 403 517	2 707

<sup>&</sup>lt;sup>a</sup> In accordance with General Assembly resolution 66/269.

14-20920 215/248

Schedule 8

# **United Nations Mission in Liberia (UNMIL)**

Expenditure for the period from 1 July 2012 to 30 June 2013 as at 30 June 2013 (Thousands of United States dollars)

		Appropriation					
	Original distribution <sup>a</sup> (1)	Redeployment (2)	Revised distribution (3)	Disbursements (4)	Unliquidated obligations (5)	Total expenditure (6)	Balance (3)-(6)
Military and police personnel	231 888	(1 788)	230 100	216 289	13 808	230 097	3
Civilian personnel	120 416	6 012	126 428	125 755	673	126 428	-
Operational requirements	144 101	(4 224)	139 877	120 593	19 281	139 875	2
Subtotal	496 405	_	496 405	462 638	33 762	496 400	5
Prorated costs							
United Nations Logistics Base	1 123	_	1 123	1 123	_	1 123	_
Support account for peacekeeping operations	20 559	_	20 559	20 559	_	20 559	_
Subtotal	21 682	_	21 682	21 682	_	21 682	_
Voluntary contributions in kind							
(budgeted)	53	_	53	53	_	53	_
Total	518 139	_	518 139	484 372	33 762	518 135	5

<sup>&</sup>lt;sup>a</sup> In accordance with General Assembly resolution 66/275.

Schedule 9

## United Nations Operation in Côte d'Ivoire (UNOCI)

Expenditure for the period from 1 July 2012 to 30 June 2013 as at 30 June 2013 (Thousands of United States dollars)

		Appropriation			Expenditure		
	Original distribution <sup>a</sup> (1)	Redeployment (2)	Revised distribution (3)	Disbursements (4)	Unliquidated obligations (5)	Total expenditure (6)	Balance (3)-(6)
Military and police personnel	285 673	4 189	289 862	270 331	18 655	288 986	876
Civilian personnel	107 812	8 650	116 462	113 373	2 778	116 151	311
Operational requirements	181 532	(12 839)	168 693	139 290	28 955	168 245	448
Subtotal	575 017	_	575 017	522 994	50 388	573 382	1 635
Prorated costs							
United Nations Logistics Base	1 301	_	1 301	1 301	_	1 301	_
Support account for peacekeeping operations	23 833	-	23 833	23 833	_	23 833	_
Subtotal	25 134	-	25 134	25 134	-	25 134	_
Total	600 151	_	600 151	548 128	50 388	598 516	1 635

<sup>&</sup>lt;sup>a</sup> In accordance with General Assembly resolution 66/242 A.

14-20920 **217/248** 

## **United Nations Stabilization Mission in Haiti (MINUSTAH)**

Expenditure for the period from 1 July 2012 to 30 June 2013 as at 30 June 2013 (Thousands of United States dollars)

		Appropriation			Expenditure		
	Original distribution <sup>a</sup> (1)	Redeployment (2)	Revised distribution (3)	Disbursements (4)	Unliquidated obligations (5)	Total expenditure (6)	Balance (3)-(6)
Military and police personnel	313 685	(8 162)	305 523	282 791	19 612	302 403	3 120
Civilian personnel	137 942	5 554	143 496	139 142	947	140 089	3 407
Operational requirements	196 767	2 608	199 375	141 037	45 718	186 755	12 620
Subtotal	648 394	_	648 394	562 970	66 277	629 247	19 147
Prorated costs							
United Nations Logistics Base	1 466	-	1 466	1 466	_	1 466	_
Support account for peacekeeping operations	26 847	-	26 847	26 847	_	26 847	_
Subtotal	28 313	_	28 313	28 313	_	28 313	_
Total	676 707	_	676 707	591 283	66 277	657 560	19 147

<sup>&</sup>lt;sup>a</sup> In accordance with General Assembly resolution 66/273.

Schedule 11

## **United Nations Integrated Mission in Timor-Leste (UNMIT)**

Expenditure for the period from 1 July 2012 to 30 June 2013 as at 30 June 2013 (Thousands of United States dollars)

		Appropriation			Expenditure		
	Original distribution <sup>a</sup> (1)	Redeployment (2)	Revised distribution (3)	Disbursements (4)	Unliquidated obligations (5)	Total expenditure (6)	Balance (3)-(6)
Military and police personnel	22 441	(1 609)	20 832	20 832	-	20 832	_
Civilian personnel	51 107	7 891	58 998	58 995	1	58 996	2
Operational requirements	28 057	(6 282)	21 775	19 615	2 160	21 775	_
Subtotal	101 605	_	101 605	99 442	2 161	101 603	2
Prorated costs							
United Nations Logistics Base	351	_	351	351	_	351	-
Support account for peacekeeping operations	6 432	-	6 432	6 432	_	6 432	_
Subtotal	6 783	-	6 783	6 783	-	6 783	_
Total	108 388	_	108 388	106 225	2 161	108 386	2

<sup>&</sup>lt;sup>a</sup> Represents an appropriation of \$162,212,100 in accordance with General Assembly resolution 65/297, which was reduced by \$53,824,100 in accordance with General Assembly resolution 67/245 B.

14-20920 **219/248** 

Schedule 12

## African Union-United Nations Hybrid Operation in Darfur (UNAMID)

Expenditure for the period from 1 July 2012 to 30 June 2013 as at 30 June 2013 (Thousands of United States dollars)

		Appropriation			Expenditure		
	Original distribution <sup>a</sup> (1)	Redeployment (2)	Revised distribution (3)	Disbursements (4)	Unliquidated obligations (5)	Total expenditure (6)	Balance (3)-(6)
Military and police personnel	672 849	9 298	682 147	620 563	46 251	666 814	15 333
Civilian personnel	314 101	(14 863)	299 238	292 624	1 857	294 481	4 757
Operational requirements	461 624	5 565	467 189	381 619	72 808	454 427	12 762
Subtotal	1 448 574	_	1 448 574	1 294 806	120 916	1 415 722	32 852
Prorated costs							
United Nations Logistics Base	3 278	_	3 278	3 278	_	3 278	-
Support account for peacekeeping operations	60 040	-	60 040	60 040	-	60 040	_
Subtotal	63 318	_	63 318	63 318	_	63 318	_
Total	1 511 892	_	1 511 892	1 358 124	120 916	1 479 040	32 852

<sup>&</sup>lt;sup>a</sup> In accordance with General Assembly resolution 66/279.

Schedule 13

## Support for the African Union Mission in Somalia (UNSOA)

Expenditure for the period from 1 July 2012 to 30 June 2013 as at 30 June 2013 (Thousands of United States dollars)

		Appropriation			Expenditure		
	Original distribution <sup>a</sup> (1)	Redeployment (2)	Revised distribution (3)	Disbursements (4)	Unliquidated obligations (5)	Total expenditure (6)	Balance (3)-(6)
Military and police personnel	104 225	_	104 225	64 093	29 208	93 301	10 924
Civilian personnel	42 044	708	42 752	43 054	19	43 073	(321)
Operational requirements	290 636	(708)	289 928	188 562	87 635	276 197	13 731
Subtotal	436 905	-	436 905	295 709	116 862	412 571	24 334
Prorated costs							
United Nations Logistics Base	988	-	988	988	_	988	_
Support account for peacekeeping operations	18 089	-	18 089	18 089	_	18 089	_
Subtotal	19 077	_	19 077	19 077	_	19 077	_
Total	455 982	_	455 982	314 786	116 862	431 648	24 334

<sup>&</sup>lt;sup>a</sup> In accordance with General Assembly resolution 66/280.

14-20920 **221/248** 

**Schedule 14** 

## **United Nations Interim Security Force for Abyei (UNISFA)**

Expenditure for the period from 1 July 2012 to 30 June 2013 as at 30 June 2013 (Thousands of United States dollars)

		Appropriation			Expenditure		
	Original distribution <sup>a</sup> (1)	Redeployment (2)	Revised distribution (3)	Disbursements (4)	Unliquidated obligations (5)	Total expenditure (6)	Balance (3)-(6)
Military and police personnel	115 083	(10 706)	104 377	97 603	6 748	104 351	26
Civilian personnel	17 250	2 800	20 050	19 910	138	20 048	2
Operational requirements	125 599	7 906	133 505	97 647	35 800	133 447	58
Subtotal	257 932	_	257 932	215 160	42 686	257 846	86
Prorated costs							
United Nations Logistics Base	583	_	583	583	_	583	_
Support account for peacekeeping operations	10 682	-	10 682	10 682	_	10 682	_
Subtotal	11 265	_	11 265	11 265	_	11 265	_
Total	269 197	_	269 197	226 425	42 686	269 111	86

<sup>&</sup>lt;sup>a</sup> In accordance with General Assembly resolution 66/241 B.

**Schedule 15** 

## **United Nations Mission in South Sudan (UNMISS)**

Expenditure for the period from 1 July 2012 to 30 June 2013 as at 30 June 2013 (Thousands of United States dollars)

		Appropriation			Expenditure		
	Original distribution <sup>a</sup> (1)	Redeployment (2)	Revised distribution (3)	Disbursements (4)	Unliquidated obligations (5)	Total expenditure (6)	Balance (3)-(6)
Military and police personnel	233 305	(19 598)	213 707	199 013	14 606	213 619	88
Civilian personnel	210 911	12 385	223 296	221 287	1 944	223 231	65
Operational requirements	395 274	7 213	402 487	336 609	64 988	401 597	890
Subtotal	839 490	_	839 490	756 909	81 538	838 447	1 043
Prorated costs							
United Nations Logistics Base	1 899	_	1 899	1 899	-	1 899	_
Support account for peacekeeping operations	34 772	-	34 772	34 772	_	34 772	_
Subtotal	36 671	_	36 671	36 671	_	36 671	_
Total	876 161	_	876 161	793 580	81 538	875 118	1 043

<sup>&</sup>lt;sup>a</sup> In accordance with General Assembly resolution 66/243 B.

14-20920 **223/248** 

## **United Nations Supervision Mission in the Syrian Arab Republic (UNSMIS)**

Expenditure for the period from 21 April 2012 to 19 August 2012 as at 30 June 2013

(Thousands of United States dollars)

	Cor	Commitment authority <sup>a</sup>			Expenditure			
	Original distribution (1)	Redeployment (2)	Revised distribution (3)	Disbursements (4)	Unliquidated obligations (5)	Total expenditure (6)	Balance (3)-(6)	
Military and police personnel	2 424	_	2 424	1 000	262	1 262	1 162	
Civilian personnel	2 057	226	2 283	1 897	156	2 053	230	
Operational requirements	3 746	(226)	3 520	2 208	1 007	3 215	305	
Total	8 227	-	8 227	5 105	1 425	6 530	1 697	

<sup>&</sup>lt;sup>a</sup> Represents commitments of \$2,653,900 for the period from 1 July to 20 July 2012, \$3,283,000 for the period from 21 July to 19 August 2012, and \$2,290,190 for the period 20 August to 19 November 2012.

## **United Nations Multidimensional Integrated Stabilization Mission in Mali (MINUSMA)**

Expenditure for the period from 25 April 2013 to 30 June 2013 as at 30 June 2013 (Thousands of United States dollars)

	Commitment authority <sup>a</sup>						
	Original distribution (1)	Redeployment (2)	Revised distribution (3)	Disbursements (4)	Unliquidated obligations (5)	Total expenditure (6)	Balance (3)-(6)
Military and police personnel	-	178	178	106	14	120	58
Civilian personnel	9 243	(8 622)	621	624	37	661	(40)
Operational requirements	74 447	8 444	82 891	42 195	39 000	81 195	1 696
Total	83 690	_	83 690	42 925	39 051	81 976	1 714

<sup>&</sup>lt;sup>a</sup> In accordance with General Assembly resolution 67/286.

14-20920 225/248

## Support account for peacekeeping operations

Expenditure for the period from 1 July 2012 to 30 June 2013 as at 30 June 2013

(Thousands of United States dollars)

		Appropriation			Expenditure			
	Original distribution <sup>a</sup> (1)	Redeployment (2)	Revised distribution (3)	Disbursements (4)	Unliquidated obligations (5)	Total expenditure (6)	Balance (3)-(6)	
Civilian personnel	223 424	283	223 707	224 083	1 010	225 093	(1 386)	
Operational requirements	107 627	(283)	107 344	100 934	3 658	104 592	2 752	
Total	331 051	_	331 051	325 017	4 668	329 685	1 366	

<sup>&</sup>lt;sup>a</sup> \$317,993,000 in accordance with General Assembly resolution 66/265 and \$13,058,500 in accordance with General Assembly resolution 67/287.

## United Nations Logistics Base at Brindisi, Italy (UNLB)

Expenditure for the period from 1 July 2012 to 30 June 2013 as at 30 June 2013

(Thousands of United States dollars)

		Appropriation			Expenditure		
	Original distribution <sup>a</sup> (1)	Redeployment (2)	Revised distribution (3)	Disbursements (4)	Unliquidated obligations (5)	Total expenditure (6)	Balance (3)-(6)
Strategic deployment stock activities							
Replenishment of strategic deployment stocks arising from transfers to peacekeeping and political missions, and other entities	95 411	_	95 411	12 129	12 386	24 515	70 896
Subtotal	95 411	_	95 411	12 129	12 386	24 515	70 896
Other UNLB activities							
Civilian personnel	42 192	(1 227)	40 965	40 671	292	40 963	2
Operational requirements	26 435	1 227	27 662	16 866	10 793	27 659	3
Subtotal	68 627	_	68 627	57 537	11 085	68 622	5
Total	164 038	_	164 038	69 666	23 471	93 137	70 901

<sup>&</sup>lt;sup>a</sup> Appropriations do not apply to strategic deployment stock activities. Instead, funding for strategic deployment stocks is based on current period transfers to peacekeeping and political missions and other offices of \$46,263,581 and fund balances brought forward from the preceding period of \$49,148,052. Appropriations for other UNLB activities were authorized under General Assembly resolution 66/266.

14-20920 227/248

## Notes to the financial statements for peacekeeping operations for the period from 1 July 2012 to 30 June 2013

### Note 1

### The United Nations and its activities

- (a) The Charter of the United Nations was signed on 26 June 1945 and came into force on 24 October 1945. The Organization's primary objectives, to be implemented through its five major organs, are as follows:
  - (i) The maintenance of international peace and security;
  - (ii) The promotion of international economic and social progress and development programmes;
  - (iii) The universal observance of human rights;
  - (iv) The administration of international justice and law;
  - (v) The development of self-government for Trust Territories;
- (b) The General Assembly focuses on a wide range of political, economic and social issues as well as the financial and administrative aspects of the Organization;
- (c) Under the direction of the Security Council, the Organization has been involved in various aspects of peacekeeping and peacemaking, including efforts to resolve conflicts, restore democracy, promote disarmament, provide electoral assistance, facilitate post-conflict peacebuilding, engage in humanitarian activities to ensure the survival of groups deprived of basic needs and oversee the prosecution of persons responsible for serious violations of international humanitarian law;
- (d) The Economic and Social Council plays a particular role in economic and social development, including a major oversight role in the efforts of other organizations of the United Nations system to address international economic, social and health problems;
- (e) The International Court of Justice has jurisdiction over disputes between Member States brought before it for advisory opinions or binding resolutions;
- (f) The Trusteeship Council completed its primary functions in 1994 with the termination of the Trusteeship Agreement for the last United Nations Trust Territory.

## Note 2

## Summary of significant accounting and financial reporting policies of the United Nations

(a) The accounts of the United Nations are maintained in accordance with the Financial Regulations and Rules of the United Nations as adopted by the General Assembly, the rules formulated by the Secretary-General as required under the regulations and administrative instructions issued by the Under-Secretary-General for Management or the Controller, taking fully into account the United Nations system accounting standards, as adopted by the United Nations System Chief Executives Board for Coordination. The Organization follows international accounting standard 1, "Presentation of financial statements", on the disclosure of

accounting policies, as modified and adopted by the United Nations System Chief Executives Board as follows:

- (i) Going concern, consistency and accrual are fundamental accounting assumptions. Where fundamental accounting assumptions are followed in financial statements, disclosure of such assumptions is not required. If a fundamental accounting assumption is not followed, that fact should be disclosed together with the reasons;
- (ii) Prudence, substance over form and materiality should govern the selection and application of accounting policies;
- (iii) Financial statements should include clear and concise disclosure of all significant accounting policies that have been used;
- (iv) The disclosure of the significant accounting policies used should be an integral part of the financial statements. The policies should normally be disclosed in one place;
- (v) Financial statements should show comparative figures for the corresponding period of the preceding financial period;
- (vi) A change in an accounting policy that has a material effect in the current period or may have a material effect in subsequent periods should be disclosed together with the reasons. The effect of the change should, if material, be disclosed and quantified;
- (b) The Organization's accounts are maintained on a fund accounting basis. Separate funds for general or special purposes may be established by the General Assembly, the Security Council or the Secretary-General. Each fund is maintained as a distinct financial and accounting entity with a separate self-balancing, double-entry group of accounts. Separate financial statements are prepared for each fund or for a group of funds of the same nature;
- (c) The financial period for peacekeeping operations is one year from 1 July to 30 June. The financial period of the Organization for all other funds is a biennium and consists of two consecutive calendar years;
- (d) Generally, income, expenditure, assets and liabilities are recognized on the accrual basis of accounting. For assessed income, the policy set out in paragraph (i) (ii) below applies;
- (e) The accounts of the Organization are presented in United States dollars. Accounts maintained in other currencies are translated into United States dollars at the time of the transactions at rates of exchange established by the United Nations. In respect of such currencies, the financial statements shall reflect the cash, investments, unpaid pledges and current accounts receivable and payable in currencies other than the United States dollar translated at the applicable United Nations rates of exchange in effect as at the date of the statements. In the event that the application of actual exchange rates at the date of the statements would provide a valuation materially different from the application of the Organization's rates of exchange for the last month of the financial period, a footnote will be provided quantifying the difference;

14-20920 **229/248** 

- (f) The Organization's financial statements are prepared on the historical cost basis of accounting and are not adjusted to reflect the effects of changing prices for goods and services;
- (g) The cash flow statement is based on the indirect method of determining cash flow, as referred to in the United Nations system accounting standards;
- (h) The results of the Organization's operations presented in statements I, II and III are shown at a summary level by general type of activity as well as on a combined basis after the elimination of all inter-fund and other balances and instances of double counting of income and expenditure. Their presentation on a combined basis does not imply that the various separate funds can be intermingled in any way, since, normally, resources may not be utilized between funds;
  - (i) Income:
  - (i) Amounts necessary to finance the activities of peacekeeping operations are assessed on Member States in accordance with the scale of assessments determined by the General Assembly;
  - (ii) Income is recognized when an assessment on Member States has been authorized by the General Assembly. Neither appropriations nor spending authorities are recognized as income except to the extent that a matching assessment on Member States has been levied;
  - (iii) Amounts assessed on non-Member States that agree to pay reimbursement of costs for their participation in the United Nations treaty bodies, organs and conferences are credited to miscellaneous income;
  - (iv) Voluntary contributions from Member States or other donors are recorded as income on the basis of a written commitment to pay monetary contributions at specified times within the current financial period. Voluntary contributions made in the form of services and supplies that are acceptable to the Secretary-General are credited to income or noted in the financial statements. Income is recorded at the time of delivery of supplies or commencement of services, provided budgetary provision for such supplies or services has been made. In cases where there is no budgetary provision, no accounting entry shall be made, but the amount of the contribution shall be reflected in a footnote to the financial statements. The cost of facilities and services provided under an agreement with a Member State in whose country a peacekeeping operation is located is excluded from the determination of voluntary contributions;
  - (v) Allocations from other funds represent monies appropriated or designated from one fund for transfer to and disbursement from another fund;
  - (vi) Income for services rendered includes amounts charged for salaries of staff members and other costs that are attributable to the provision of technical and administrative support to other organizations;
  - (vii) Interest income includes all interest earned on deposits in various bank accounts and investment income earned on the cash pool. All realized losses and net unrealized losses on short-term investments in the cash pool are offset against investment income. Investment income and costs associated with operation of investments in the cash pool are allocated to participating funds;

- (viii) Miscellaneous income includes income from rental of premises, the sale of used or surplus property, refunds of expenditures charged to prior periods, income from net gains resulting from currency exchange adjustments except for those arising from revaluation of current period obligations as stated in paragraph (j) (i) below, amounts assessed on new Member States for the year of admission to the United Nations, amounts assessed on non-Member States as stated in paragraph (i) (iii) above, monies accepted for which no purpose was specified and other sundry income;
- (ix) Income relating to future financial periods is not recognized in the current financial period and is recorded as deferred credits as referred to in paragraph (l) (iii) below;
- (j) Expenditure:
- (i) Expenditures are incurred against authorized appropriations or commitment authorities. Total expenditures reported include unliquidated obligations and disbursements. Expenditures also include currency exchange adjustments arising from revaluation of current-period obligations;
- (ii) Expenditures incurred for non-expendable property are charged to expenses when the property is acquired and are not capitalized. The inventory of such non-expendable property is maintained at historical cost;
- (iii) Expenditures for future financial periods are not charged to the current financial period and are recorded as deferred charges, as referred to in paragraph (k) (v) below;
- (k) Assets:
- (i) Cash and term deposits represent funds in demand deposit accounts and interest-bearing bank deposits;
- (ii) The cash pool comprises participating funds' share of the cash and term deposits, short-term and long-term investments and accrual of investment income, all of which are managed in the cash pool. Short-term investments are stated at cost or fair value, whichever is lower; long-term investments are stated at cost. Cost is defined as the nominal value plus or minus any unamortized premium or discount. The share in the cash pool is reported separately in each of the participating fund's statement, and its composition and the fair value of its investments are disclosed in the footnotes to the individual statements. Currently, peacekeeping operations participate in the Headquarters cash pool only. Additional details are provided in note 10:
- (iii) Assessed contributions represent legal obligations of contributors, and therefore the balances of unpaid assessed contributions due from Member States are reported irrespective of collectability. It is the policy of the United Nations not to make provision for delays in collection of such assessments;
- (iv) Inter-fund balances reflect transactions between funds and are included in the amounts due to and from the United Nations General Fund. Inter-fund balances also reflect transactions directly with the United Nations General Fund. Inter-fund balances are settled periodically, depending upon the availability of cash resources;
- (v) Deferred charges normally comprise expenditure items that are not properly chargeable to the current financial period. They will be charged as expenditure in a subsequent period. These expenditure items include commitments approved by the Controller for future financial periods in accordance with financial rule 106.7. Such

14-20920 **231/248** 

commitments are normally restricted to administrative requirements of a continuing nature and to contracts or legal obligations where long lead times are required for delivery;

- (vi) For purposes of the statement of assets, liabilities and reserves and fund balances only, those portions of education grant advances that are assumed to pertain to the scholastic years completed as at the date of the financial statement are shown as deferred charges. The full amounts of the advances are maintained as accounts receivable from staff members until the required proofs of entitlement are produced, at which time expenditures are charged and the advances are settled;
- (vii) Maintenance and repairs of capital assets are charged to expenditures. Furniture, equipment, other non-expendable property and leasehold improvements are not included in the assets of the Organization. Such acquisitions are charged to expenditures in the year of purchase. The value of non-expendable property is disclosed in note 13:
- (1) Liabilities and reserves and fund balances:
- (i) Operating and other types of reserves are included in the totals for reserves and fund balances shown in the financial statements;
- (ii) Unliquidated obligations for future years are reported both as deferred charges and as unliquidated obligations;
- (iii) Deferred credits include income received for future periods and income received but not yet earned;
- (iv) Commitments of the Organization relating to prior, current and future financial periods are shown as unliquidated obligations. Current-period obligations related to peacekeeping operations remain valid for 12 months following the end of the financial period to which they relate. In accordance with financial regulation 5.5, unliquidated obligations of peacekeeping operations owed to Governments for troops, formed police units, logistical support and other goods supplied and services rendered to peacekeeping operations shall be retained for an additional period of four years beyond the 12-month period provided for in financial regulation 5.3, if the requisite claims are not received or processed during the financial period to which they pertain;
- (v) Accrued liabilities for the end-of-service and post-retirement benefits comprising those for unused vacation days, repatriation benefits and after-service health insurance, are recorded as liabilities and included in the statement of assets, liabilities and reserves and fund balances. As such liabilities are presently not funded, offsetting amounts are shown as deficits in the reserves and fund balances section of the statement of assets, liabilities and reserves and fund balances (see note 15);
- (vi) Contingent liabilities, if any, are disclosed in notes to the financial statements;
- (vii) The United Nations is a member organization participating in the United Nations Joint Staff Pension Fund, which was established by the General Assembly to provide retirement, death, disability and related benefits. The Pension Fund is a funded defined-benefit plan. The financial obligation of the Organization to the Pension Fund consists of its mandated contribution at the rate established by the General Assembly, together with its share of any actuarial deficiency payments

under article 26 of the Regulations of the Pension Fund. Such deficiency payments are payable only if and when the General Assembly has invoked the provision of article 26, following a determination that there is a requirement for deficiency payments based on an assessment of the actuarial sufficiency of the Pension Fund as at the valuation date. As at the date of the current financial statement, the General Assembly has not invoked this provision.

## Note 3 Explanatory notes on assessed contributions receivable

Assessed contributions receivable have been recorded in accordance with the Financial Regulations and Rules of the United Nations, the relevant resolutions of the General Assembly and the policy of the United Nations. With reference to the amounts shown as unpaid, certain Member States have indicated that they do not intend to pay some of their assessed contributions or that such contributions will be paid only under certain conditions. On the basis of United Nations policy as stated in note 2 (k) (iii) above, no provision has been made for delays in the collection of outstanding assessed contributions. With regard to the foregoing, a number of Member States have requested that attention be drawn to their positions (as stated by their delegations at successive sessions of the General Assembly), in particular with respect to the following:

- (a) To the extent that the amounts relate to expenditures under the Special Account for UNEF 1956 and under the Ad Hoc Account for ONUC, which, in the view of some Member States, were illegal, they do not consider themselves bound, under the provisions of Article 17 of the Charter of the United Nations, to participate in paying for those expenditures. As a result, withholdings by certain Member States from payments for the financing of UNEF 1956 and ONUC are estimated to be \$38.6 million and \$70.2 million, respectively. The estimate, which is based on the apportioned shares of the Member States concerned, excludes \$5.3 million and \$6.7 million in unpaid assessed contributions to UNEF 1956 and ONUC, respectively, by China for the period up to 24 October 1971. Following the adoption by the General Assembly of its resolution 2758 (XXVI), entitled "Restoration of the lawful rights of the People's Republic of China in the United Nations" on 25 October 1971, that amount was transferred to a special account pursuant to General Assembly resolution 3049 C (XXVII);
- (b) Certain Member States have stated that they do not intend to participate in the financing of UNEF 1973 and UNDOF. As a result, withholding by certain Member States from payments for the financing of UNEF 1973 and UNDOF is estimated to be \$0.1 million, which covers UNEF 1973 until its liquidation in 1979 and UNDOF to 30 June 2012. That amount excludes \$36.0 million in unpaid assessed contributions by China for the period from 25 October 1971 to 31 December 1981, which was transferred to a special account pursuant to General Assembly resolution 36/116 A;
- (c) Certain Member States have stated that they do not intend to participate in the financing of UNIFIL. As a result, withholdings by certain Member States from payments for the financing of UNIFIL are estimated to be \$2.3 million. That estimate, which is based on the apportioned shares of the Member States concerned from the inception of UNIFIL on 19 March 1978 to 30 June 2012, excludes \$19.6 million in unpaid assessed contributions by China for the period from

14-20920 **233/248** 

25 October 1971 to 31 December 1981, which was transferred to a special account pursuant to General Assembly resolution 36/116 A;

(d) The status of unpaid assessed contributions as at 30 June 2013:

Detailed information for each of the separate peacekeeping operations on assessments and collections as at 30 June 2013 and on all outstanding balances due from each Member State is shown on the contributions web portal. The portal as at 30 June 2013 may not reflect assessments or credits returned to Member States that were approved by the General Assembly in late June. However, the financial statements include such late-June transactions, and the new amounts due become part of the outstanding contributions from Member States shown as at 30 June 2013. As a result, the amounts shown as contributions outstanding from Member States as at 30 June 2013 on the portal may be lower or higher than the corresponding amounts included in financial statements as at 30 June 2013.

#### Note 4

## Peacekeeping special account fund summaries: income and expenditure and changes in reserves and fund balances (statement I), assets, liabilities and reserves and fund balances (statement II) and cash flow (statement III)

- (a) Statements I, II and III contain financial results for all United Nations peacekeeping funds, which are broken down into three groups of related funds and consolidated into a grand total reflecting all individual peacekeeping accounts of the Organization. This consolidated presentation should not be interpreted to mean that any of the individual funds can be used for any other purpose than that for which it is authorized. The financial results of all peacekeeping operations are summarized in statements I, II and III. These are categorized as all active peacekeeping missions (statements IV-XIX), the Peacekeeping Reserve Fund (statement XXI), the support account for peacekeeping operations (statement XXII), unlike (statement XXIII) and completed peacekeeping missions (statements XXIV-LII);
- (b) To comply with the uniform financial statement formats, statement I contains two calculations of the excess (shortfall) of income relative to expenditure. The first calculation is based on income and expenditure only for the current period. The second calculation shown is a net one, which includes non-budgeted accrued expenses for end-of-service and post-retirement liabilities (see note 15), and any prior-period adjustments to income or expenditure.

## Note 5 United Nations Peacekeeping Force in Cyprus (statement IV)

By its resolution 47/236, the General Assembly decided that, beginning on 16 June 1993, the costs of UNFICYP should be treated as expenses of the Organization to be borne by Member States in accordance with Article 17, paragraph 2, of the Charter of the United Nations. Accordingly, from 16 June 1993 onwards, appropriations have been approved and assessments have been issued on the Member States in accordance with relevant General Assembly resolutions.

Prior to 16 June 1993, the Secretary-General was not authorized to utilize any funds other than the voluntary contributions pledged by Member States for the financing of UNFICYP. The recording of expenditures for the period prior to

16 June 1993 was based on the total of pledged contributions. Obligations to be financed from such voluntary contributions for the period prior to 16 June 1993 totalled \$211.8 million and are reflected in footnote g to the UNFICYP financial statements (statement IV).

By its resolution 61/233 B, the General Assembly reconfirmed its previous resolution 47/236, in which it had decided that the costs of UNFICYP for the period beginning 16 June 1993 should be treated as expenses of the Organization to be borne by Member States.

### Note 6 United Nations Emergency Force 1973 and United Nations Disengagement Observer Force (statement V)

The General Assembly has, on a number of occasions, authorized the temporary suspension of financial regulations 3.2 (b), 3.2 (d), 5.3 and 5.4 in order to allow UNEF 1973 and UNDOF to retain certain amounts of surplus that otherwise would have been returned to Member States. Under the terms of General Assembly resolution 50/83, the authorized retained surplus of \$64.9 million was reduced proportionately by \$15.3 million to offset in part the waiver of South Africa's unpaid contributions to various peacekeeping operations for the period from 30 September 1974 to 23 June 1994. Under the terms of General Assembly resolution 53/226, followed by its resolutions 54/266 and 55/264, the authorized retained surplus was further reduced by \$13.6 million, leaving a balance of \$36.0 million. This equals the amount held in the special account for unpaid assessed contributions pursuant to General Assembly resolution 36/116 A (see note 3 (b)).

### Note 7 United Nations Interim Force in Lebanon (statement VI)

The General Assembly has, on a number of occasions, authorized the temporary suspension of financial regulations 3.2 (b), 3.2 (d), 5.3 and 5.4 in order to allow UNIFIL to retain certain amounts of surplus that otherwise would have been returned to Member States. Under the terms of General Assembly resolution 50/83, those authorized retained surpluses of \$108.5 million were reduced proportionately by a total of \$25.6 million to offset in part the waiver of South Africa's unpaid contributions to various peacekeeping operations for the period from 30 September 1974 to 23 June 1994. Subsequently, under the terms of resolution 58/307, the authorized retained surplus was further reduced by \$63.3 million representing the net accumulated surplus in the account of UNIFIL from 1978 to 1993, leaving a balance of \$19.6 million. This equals the amount held in the special account for unpaid assessed contributions pursuant to General Assembly resolution 36/116 A (see note 3 (c)).

14-20920 **235/248** 

## Note 8

### **Authorized retained surplus**

In its resolution 57/323, the General Assembly decided to suspend financial regulation 5.5 for certain missions in the light of the cash shortages in those missions. The missions with continuing cash shortages and suspension of financial regulation 5.5 are UNSMIH, UNTMIH and MIPONUH (statement XXXIV), MINURCA (statement XXXV), the Military Observer Group of MINUGUA (statement XLI); UNOSOM (statement XLVI) and UNTAC (statement XLVIII).

### Note 9

### Strategic deployment stocks

The General Assembly, in its resolution 56/292 of 27 June 2002, authorized the purchase of strategic deployment stocks. In his report (A/56/870), the Secretary-General stated that once items had been deployed or rotated, the Secretariat would replenish them by charging the replacement costs to the budget of the mission that received the stocks. In order to account for replenishment of strategic deployment stocks, a separate revolving fund has been established where all such transactions are recorded and the activities of the revolving fund are reported in the UNLB financial statements (statement XXII). The cumulative surplus at the end of the financial period, which incorporates such items as cancellation of prior-period obligations and timing differences between the recording of transfers and the actual replenishment of strategic deployment stocks, is carried over, to be available in the next financial period.

## Note 10 Cash pool

- (a) Background:
- (i) The United Nations Treasury centrally invests surplus funds on behalf of the United Nations Secretariat, including the peacekeeping operations. Such surplus funds are combined in one of several internally managed cash pools, which invest in major segments of the money and fixed income markets. Pooling the funds has a positive effect on overall investment performance and risk, because of economies of scale, and by the ability to spread yield curve exposures across a range of maturities;
- (ii) Investment activities are guided by the principles contained in the investment management guidelines. An Investment Committee periodically assesses compliance with the guidelines, makes recommendations for updates thereto, and reviews performance of the various cash pools;
- (b) Investment management objectives: further to the guidelines, investment objectives of all the cash pools, in order of priority, are the following:
  - (i) Safety: ensuring the preservation of capital;
  - (ii) Liquidity: ensuring sufficient liquidity to enable the United Nations to readily meet all operating requirements. Only assets that have a readily available market value and can be easily converted to cash are held;
  - (iii) Return on investment: attaining a competitive market rate of return taking into account investment risk constraints, and the cash flow

characteristics of the pool. Benchmarks determine whether satisfactory market returns are being achieved in the cash pool;

- (c) Financial information pertaining to the Headquarters cash pool:
- (i) Peacekeeping operations participate in the Headquarters cash pool only, which invests in a variety of securities. Such securities may include, but are not restricted to, bank deposits, commercial paper, supranational securities, government agency securities and government securities with maturities of five years or less. All of the securities are denominated in United States dollars. The cash pool does not invest in derivative instruments, asset-backed, mortgage-backed or equity products;
- (ii) Investment transactions are accounted for on a settlement date basis. Investment income is recognized on the accrual basis; transaction costs that are directly attributable to the investment activity of the cash pool are expensed as incurred in the cash pool and the net income is distributed proportionately to the funds participating in the cash pool;
- (iii) Gains and losses on the sale of investments are calculated as the difference between the sales proceeds and the carrying amount of investments and are reflected in the net income distributed to the cash pool participants;
- (iv) As at 30 June 2013, the cash pool held assets of \$7,080.2 million; of this amount \$1,908.3 million was attributable to peacekeeping operations in aggregate, as reflected against the cash pool line in statement II;
- (v) Financial information on the cash pool as at 30 June 2013 is summarized in table V.1.

Table V.1

A. Summary of assets of the cash pool as at 30 June 2013

(Thousands of United States dollars)

Total assets	7 080 243
Payable to other funds participating in the cash pool	5 171 922
Payable to peacekeeping operations	1 908 321
Allocation of assets <sup>a</sup>	
Total assets	7 080 243
Accrued investment income	16 395
Cash	2
Total investments	7 063 846
Long-term investments	3 762 003
Short-term investments	3 301 843
Assets	

<sup>&</sup>lt;sup>a</sup> Allocation is based on the principal balance of each entity.

14-20920 237/248

## B. Summary of net income of the cash pool for the period from 1 July 2012 to 30 June 2013

(Thousands of United States dollars)

Net income from operations	47 810
Realized gains on sales of securities	9 494
Interest income	38 316
Net income	

(d) Composition of the cash pool: table V.2 shows a breakdown of the investments held in the cash pool by type of instrument.

Table V.2

Investments of the cash pool by type of instrument as at 30 June 2013

(Thousands of United States dollars)

	Carrying amount	Fair value <sup>a</sup>
Bonds		
Government agencies	2 073 799	2 077 882
Non-United States sovereigns and supranationals	1 738 938	1 744 980
United States treasuries	1 399 216	1 388 520
Subtotal	5 211 953	5 211 382
Discounted instruments	899 562	899 668
Term deposits	952 331	952 331
Total investments	7 063 846	7 063 381

<sup>&</sup>lt;sup>a</sup> Fair value is determined by the independent custodian based on valuations of securities that are sourced from third parties.

- (e) Financial risk management: the cash pool is exposed to a variety of financial risks, including credit risk liquidity risk, and market risk (which includes interest rate risk and other price risks), as described below:
  - (i) Credit risk: the guidelines require that investments not be made in issuers whose credit ratings are below specifications, and also provide for maximum concentrations with given issuers. The credit ratings used are those determined by the major credit-rating agencies; Standard and Poor's and Moody's are used to rate bonds and discounted instruments, and the Fitch Viability is used to rate term deposits. The credit ratings of the issuers whose securities were held in the cash pool as at 30 June 2013 are shown in table V.3.

Table V.3 Investments of the cash pool by credit ratings as at 30 June 2013

(	Thousands	οf	United	States	dollars)	١

	Total <sup>a</sup>	Ratings
Bonds	5 211 953	Standard and Poor's: 43.1% AAA, 54.3% AA+, 0.7% AA and 1.9% BB+
		Moody's: 91.3% Aaa, 6.1% Aa1, 0.7% Aa3 and 1.9% Ba1
Discounted instruments	899 562	Standard and Poor's: A-1+; Moody's: P-1
Term deposits	952 331	Fitch: 68.5% aa-, 18.9% a and 12.6% a-
Total investments	7 063 846	

<sup>&</sup>lt;sup>a</sup> Represents the carrying value of securities as at 30 June 2013.

(ii) Liquidity risk: the cash pool is exposed to liquidity risk associated with the requirement of participants to make withdrawals on short notice. It maintains sufficient cash and marketable securities to meet United Nations commitments as and when they fall due. The major portion of the pool's cash and cash equivalents and investments are available within one day's notice to support operational requirements. Hence, the cash pool is able to respond to withdrawal needs in a timely manner, and liquidity risk is considered to be low;

### (iii) Interest rate risk:

- a. Interest rate risk is the risk of variability in investments' values due to change in interest rates. In general, as interest rate rises, the price of a fixed rate security falls, and vice versa. Interest rate risk is commonly measured by the fixed rate security's duration, with duration being a number expressed in years. The larger the duration, the greater the interest rate risk;
- b. The cash pool is exposed to interest rate risk as its holdings comprise interest bearing securities. As at 30 June 2013, the cash pool invested primarily in securities with shorter terms to maturity, with the maximum term being less than 4 years. The average duration of the cash pool was 1.20 years, which is considered to be an indicator of low interest rate risk;
- c. Table V.4 shows how the fair value of the cash pool as at 30 June 2013 would increase or decrease should the overall yield curve shift in response to changes in interest rates. The impact of a shift up or down of up to 200 basis point in the yield curve is shown (100 basis points equals 1 percent). However in view of the current interest rate environment, the basis point shifts should be considered to be illustrative.

14-20920 **239/248** 

Table V.4

Sensitivity of the cash pool to interest rates as at 30 June 2013

Shift in yield curve (Basis points)	Change in fair value (millions of United States dollars)
-200	169
-150	127
-100	85
-50	42
0	0
50	-42
100	-85
150	-127
200	-169

(iv) Other price risk: the cash pool is not exposed to significant other price risk, as it does not sell short, or borrow securities, or purchase securities on margin, all of which limits the potential loss of capital.

Note 11 Ageing of assessed contributions receivable

Assessed contributions receivable from Member States have been outstanding for the periods indicated in table V.5. On the basis of United Nations policy, no provision is made for delays in collection.

Table V.5

Outstanding contributions receivable as at 30 June 2013

(Thousands of United States dollars)

Total	1 366 976	1 385 130
Over two years	597 652	614 163
One to two years	102 405	167 142
Six months to one year	98 386	387 665
Less than six months	568 533	216 160
Time outstanding	2013	2012

## Note 12 Expendable property

In accordance with United Nations System Accounting Standards, expendable property is not included in the assets of the Organization, but is charged to expenditures against current appropriations when acquired. Disclosure of the value of retained expendable property in the notes to financial statements is also not required under United Nations system accounting standards. However, such disclosure shall be made in the notes to the financial statements when the International Public Sector Accounting Standards are implemented on 1 July 2013.

## Note 13 Non-expendable property

(a) Table V.6 shows the value of non-expendable property, at historical cost, at peacekeeping missions, according to the cumulative inventory records of the United Nations as at 30 June 2013. In accordance with United Nations system accounting standards, non-expendable property is not included in the assets of the Organization, but is charged to expenditures against the current appropriations when acquired.

Table V.6

Value of non-expendable property as at 30 June 2013

(Thousands of United States dollars)

Peacekeeping mission 2013 2012 UNFICYP 17 073 15 620 UNDOF 49 134 39 378 UNIFIL 123 768 131 471 MINURSO 41 582 45 972 UNMIK 16 996 21 656 MONUSCO 314 135 312 639 **UNMIL** 120 716 135 169 UNOCI 135 384 125 153 MINUSTAH 186 907 194 274 UNMIS 20 301 53 319 UNMIT 14 877 46 869 MINURCAT 5 183 20 729 **UNAMID** 592 267 551 501 UNSOA 118 238 166 339 UNISFA 61 877 29 162 UNMISS 244 710 205 341 UNSMIS 15 482 MINUSMA 5 854 Support Account — UNOAU 1 904 UNLB 82 529 68 695 UNLB — strategic deployment stocks<sup>a</sup> 78 811 98 985 Total<sup>b</sup> 2 280 347 2 229 653

(b) The movement in non-expendable property is summarized in table V.7.

14-20920 241/248

<sup>&</sup>lt;sup>a</sup> Also includes expendable property of \$9,407,972 as at 30 June 2013 (\$11,980,492 as at 30 June 2012).

<sup>&</sup>lt;sup>b</sup> Includes non-expendable property pending write-off and disposal of \$116,479,951 as at 30 June 2013 (\$103,777,597 as at 30 June 2012).

Table V.7 **Movement in non-expendable property** 

(Thousands of United States dollars)

Less: dispositions and other	(113 985)	(126 952)
Acquisitions  Less: write-offs — accidents, malfunctions, losses and other	202 788 (38 109)	142 885 (21 078)
Balance as at 1 July	2 229 653	2 234 798
	2013	2012

## Note 14 Construction of buildings and structures

(a) The accumulated cost of \$919.4 million was incurred from 1 July 2001 to 30 June 2013 for buildings and structures that were constructed or in the process of being constructed, not including the value of any type of land.

Table V.8

Expenses incurred in construction of buildings and structures from 1 July 2002 to 30 June 2013

(Thousands of United States dollars)

	2002/3	2003/4	2004/5	2005/6	2006/7	2007/8	2008/9	2009/10	2010/11	2011/12	2012/13	Total	Percentage of total
UNFICYP	231	257	759	311	1 383	244	880	558	751	585	109	6 068	0.7
UNDOF	3 546	2 801	2 517	1 542	588	(97)	2 122	911	1 508	1 115	91	16 644	1.8
UNIFIL	643	298	462	1 095	10 113	12 671	14 057	11 528	2 394	3 202	1 261	57 724	6.3
MINURSO	47	96	87	1 433	474	641	592	364	105	165	84	4 088	0.4
UNMIK	696	429	262	455	97	115	84	125	469	181	61	2 974	0.3
MONUSCO	2 618	5 837	6 272	4 671	2 872	5 739	4 303	8 188	7 597	6 629	3 884	58 610	6.4
UNMIL	_	8 251	9 437	6 802	4 135	3 733	1 992	1 350	1 186	1 024	510	38 420	4.2
UNOCI	_	301	4 831	7 626	6 592	2 704	3 195	3 395	3 895	4 660	3 301	40 500	4.4
MINUSTAH	_	234	4 712	14 977	10 000	9 104	9 475	6 691	13 666	8 955	5 182	82 996	9.0
UNMIS	_	_	3 141	14 454	25 475	20 005	16 935	25 757	15 590	_	_	121 357	13.2
UNMIT	_	_	_	_	1 825	842	79	436	122	67	73	3 444	0.4
UNAMID	_	_	_	_	-	105 123	149 457	40 492	47 790	23 740	3 190	369 792	40.2
UNSOA	_	_	_	_	-	_	_	9 254	20 295	14 603	11 375	55 527	6.0
UNISFA	_	_	_	_	-	_	_	_	_	2 922	1 198	4 120	0.4
UNMISS	_	_	_	_	_	_	_	_	_	23 409	32	23 441	2.5
UNSMIS	_	_	_	_	_	_	_	_	_	26	11 779	11 805	1.3
UNLB	1 053	2 601	1 742	901	1 664	1 320	2 430	4 418	5 001	734	20	21 884	2.4
Total	8 834	21 105	34 222	54 267	65 218	162 144	205 601	113 467	120 369	92 017	42 150	919 394	100.0
Percentage of total	1.0	2.3	3.7	5.9	7.1	17.6	22.4	12.3	13.1	10.0	4.6	100.00	

- (b) This amount was expensed at the various stages of construction. The amount for the fiscal year 2012/13 was \$42.2 million and almost 80 per cent of the total expense was incurred between 2007/8 and 2012/13;
- (c) Under the International Public Sector Accounting Standards from 1 July 2013, these buildings and structures will be valued at fair value considering their expected life, and their recognition as fixed assets will be dependent on the threshold that will be set for that purpose.

#### Note 15

### **End-of-service and post-retirement benefits**

- (a) End-of-service and post-retirement benefits comprise those for afterservice health insurance coverage, repatriation benefits and commutation of unused vacation days;
- (b) The accrued liabilities for after-service health insurance are shown as liabilities in the after-service health insurance for peacekeeping operations financial statement (statement XXIII). The accrued liabilities for repatriation benefits and unused vacation days are shown as liabilities in the financial statements of the individual missions, the support account for peacekeeping operations, and UNLB, as applicable;
- (c) As budgetary provisions for end-of-service and post-retirement liabilities have not been made, the resulting deficits are shown in a separate line in the reserves and fund balances section of the statement of assets, liabilities and reserves and fund balances. Furthermore, the net change in these liabilities during the year ended 30 June 2013 is shown in a separate line as "non-budgeted accrued expenses" in the statement of income and expenditures and reserves and fund balances;
  - (d) After-service health insurance:
  - (i) Upon end of service, staff members and their dependants may elect to participate in a defined benefit health insurance plan of the United Nations, provided they have met certain eligibility requirements, including 10 years of participation in a United Nations health plan for those who were recruited after 1 July 2007, and 5 years for those who were recruited prior to that date. This benefit is referred to as after-service health insurance;
  - (ii) The liabilities for after-service health insurance are determined on the basis of an actuarial valuation, which is usually undertaken every two years, and was undertaken by an independent, qualified actuarial firm in order to determine the liabilities as at 31 December 2011. The major assumptions used by the actuary to determine the liabilities for after-service health insurance as at 31 December 2011 were a discount rate of 4.5 per cent; health-care escalation rates of 8.0 per cent in 2012 for all medical plans (except 7.0 per cent for the United States Medicare plan and 5.0 per cent for the United States dental plan), grading down to 4.5 per cent in 2027 and later years; and retirement, withdrawal and mortality assumptions consistent with those used by the United Nations Joint Staff Pension Fund in making its own actuarial valuation of pension benefits. The main changes as compared to the 31 December 2009 valuation were: a decline in the assumption for the discount rate from 6.0 per cent to 4.5 per cent, reflecting a broad decline in interest rates of the benchmark which is based on rates for high-quality corporate

14-20920 **243/248** 

bonds; an assumption for higher health-care escalation rates for plans outside of the United States; and requirement for all eligible retirees of the United Nations to be enrolled in the United States Medicare Plan B, which results in reduced costs to the Organization with respect to charges from medical practitioners;

- (iii) Another factor in the after-service health insurance valuation is to consider contributions by all plan participants in determining the Organization's residual liability. Thus, contributions from retirees are deducted from the gross liability and a portion of the contributions from active staff is also deducted to arrive at the Organization's residual liability in accordance with cost sharing ratios authorized by the General Assembly. These ratios require that the Organization's share not exceed one-half for non-United States health plans, two-thirds for United States health plans, and three-quarters for the medical insurance plan;
- (iv) On the basis outlined in (ii) and (iii) above, the present value of the accrued liability as of 31 December 2011, net of contributions from plan participants for the United Nations, was \$3,654,426,000, of which the portion pertaining to peacekeeping operations was estimated at \$768,750,000;
- (v) The accrued liabilities for peacekeeping operations of \$768,750,000 as at 31 December 2011 have been rolled forward to 30 June 2013 and estimated at \$896,991,000, which is shown in the after-service health insurance for peacekeeping operations financial statement (statement XXIII);
- (vi) The Organization's gross and net liabilities for peacekeeping operations are shown in table V.9.

 $\begin{tabular}{ll} Table V.9 \\ After-service health insurance liabilities for peacekeeping operations as at $30 June 2013 \end{tabular}$ 

(Thousands of United States dollars)

Net Organization's liability	896 991	827 399
Offset by contributions from plan participants	(589 117)	(545 575)
Gross liability	1 486 108	1 372 974
	2013	2012

The increase in liabilities is mainly due to a service cost of \$96.1 million, which was offset by net actuarial gain, owing to the change in the assumption for discount rates, from 4.5 per cent as at 30 June 2012 to 4.75 per cent as at 30 June 2013;

(vii) Further to the assumptions set out in (ii) and (vi) above, it is estimated that the present value of the liability would increase by 25 per cent or decrease by 19 per cent, respectively, if the medical cost trend is increased or decreased by 1 per cent, all other assumptions remaining constant. Similarly, it is estimated that the accrued liability would increase by 26 per cent or decrease by 19 per cent, respectively, if the discount rate is decreased or increased by 1 per cent, all other assumptions remaining constant;

- (e) Repatriation benefits:
- (i) Upon end-of-service, staff who meet certain eligibility requirements, including residency outside their country of nationality at the time of separation, are entitled to a repatriation grant, which is based upon length of service, and travel and removal expenses. These benefits are collectively referred to as repatriation benefits;
- (ii) The total amount of accrued liabilities for repatriation benefits across peacekeeping operations was \$171.5 million as at 30 June 2013, compared to \$184.4 million as at 30 June 2012;
- (f) Unused vacation days:
- (i) Upon end of service, staff members may commute unused vacation days up to a maximum of 60 working days for those holding fixed-term or continuing appointments;
- (ii) The total amount of accrued liabilities for unused vacation days across peacekeeping operations was \$114.17 million as at 30 June 2013, compared to \$131.3 million as at 30 June 2012.

## Note 16 Facilities provided and fees waived under status-of-forces or status-of-mission agreements

(a) Table V.10 presents the value of the facilities provided free of charge under status-of-forces or status-of-mission agreements entered into with Member States in whose country the peacekeeping operation is located. The amount was estimated on the basis of fair rental values. In accordance with the accounting policy set out in note 2 (i) (iv), the provision of these facilities is not accounted for as voluntary contributions in kind.

 $\label{thm:continuous} Table~V.10\\ Facilities~provided~under~status-of-forces~agreements~or~status-of-mission~agreements~during~the~year~ended~30~June~2013$ 

(Thousands of United States dollars)

Peacekeeping mission	2013	2012
UNFICYP	151	241
UNDOF	880	511
UNIFIL	3 332	2 746
MINURSO	922	1 370
UNMIK	104	113
MONUSCO	12 846	10 906
UNMIL	1 387	2 070
UNOCI	5 743 <sup>a</sup>	1 946
MINUSTAH	4 419	5 090
UNMIT	3 150	5 192

14-20920 245/248

Peacekeeping mission	2013	2012
UNAMID	12 100 <sup>b</sup>	878
UNISFA	$4\ 978^a$	10 157
UNMISS	37 132	37 130
UNLB	3 916 <sup>b</sup>	1 557
Total	91 060	79 907

<sup>&</sup>lt;sup>a</sup> Reflects increase in fair rental value from 2011/12

(b) A number of fees and taxes that are usually charged for services provided were waived under status-of-forces or status-of-mission agreements entered into with Member States in whose country the peacekeeping operation is located. Such waived fees and taxes included landing fees and other fees at airports totalling \$24.6 million, mainly in MONUSCO (\$11.1 million), UNMISS (\$5.3 million), and UNAMID (\$2.9 million); vehicle registration and driving licence fees totalling \$4.2 million, mainly in UNIFIL (\$3.1 million) and MONUSCO (\$0.7 million); and airport passenger taxes totalling \$0.8 million in UNMIL. The above excludes import duties and value-added taxes, which were waived or refunded pursuant to the Organization's privileges under the Charter.

The above amounts were estimated by comparison with fees and taxes applicable for similar services. In accordance with accounting policy set out in note 2 (i) (iv), the waiver of these fees and taxes is not accounted for as voluntary contributions in kind.

## Note 17 Contingent liabilities

Claims estimated to be \$4.2 million have been made against UNMIK by a number of socially owned enterprises in Kosovo for the non-consensual use of premises. The claims will become payable only if and when they are verified.

A claim of \$1.2 million has been made against UNSOA by a logistics service provider. The Organization opposes the claim but the outcome of the claim is not determinable at present.

<sup>&</sup>lt;sup>b</sup> Includes the value of facilities which were omitted in 2011/12.

# Peacekeeping operations funded by the regular budget: status of appropriations by major object of expenditure for the eighteen-month period of the biennium 2012-2013 ended 30 June 2013

(Thousands of United States dollars)

Programme	Appropriation <sup>a</sup>	Salaries and related costs	Travel	Contractual services	Operating expenses	Acquisitions	All other expenses	Total expenditure	Unencumbered balance
Department of Peacekeeping Operations									
Executive direction and management	1 268	982	21	_	3	_	_	1 006	262
Programme of work	8 146	5 628	64	1	_	_	_	5 693	2 453
Programme support	1 098	366	_	_	407	136	_	909	189
Department of Field Support									
Executive direction and management	2 057	1 394	19	_	1	_	_	1 413	644
Programme of work	6 052	4 276	7	_	_	_	_	4 283	1 769
Peacekeeping missions									
UNTSO	70 957	42 863	1 482	379	4 540	1 543	_	50 807	20 150
UNMOGIP	21 076	9 919	996	304	3 764	886	_	15 869	5 207
Total	110 653	65 427	2 689	684	8 714	2 564	_	79 979	30 674

<sup>&</sup>lt;sup>a</sup> Appropriation is for the biennium 2012-2013.

Annex II

# Activities related to peacekeeping operations funded by trust funds: schedule of income, expenditure, reserves and fund balances for the fiscal year ended 30 June 2013

(Thousands of United States dollars)

Trust fund	Reserves and fund balances beginning of period	Income	Expenditures, transfers and adjustments	Reserves and fund balances end of period
Trust Fund in Support of the Delimitation and Demarcation of the Ethiopia/Eritrea Border	2 728	16	876	1 868
Trust Fund to Support the Peace Process in Ethiopia and Eritrea	_	-	-	-
Trust Fund for Somalia — Unified Command	388	2	_	390
Trust Fund in Support of the Implementation of the Agreement on a Ceasefire and Separation of Forces signed in Moscow on 14 May 1994	11	_	3	8
Trust Fund for Police Assistance Programme in Bosnia and Herzegovina	304	2	_	306
Trust Fund in Support of United Nations Peacemaking and Peacekeeping Activities	5 785	39	_	5 824
Trust Fund in Support of the Department of Peacekeeping Operations	10 832	8 632	8 814	10 650
Trust Fund for the Rapidly Deployable Mission Headquarters	997	7	-	1 004
Trust Fund to Support Peace Process in the Democratic Republic of the Congo	5 011	316	3 650	1 677
Trust Fund to Support the United Nations Interim Administration in Kosovo	1 039	7	_	1 046
Trust Fund to Support the Ituri Pacification Commission	7	_	_	7
Trust Fund in Support of the Peace Process in the Sudan	1 102	5	422	685
Trust Fund for the African Union-United Nations Joint Mediation Support Team for Darfur	6 770	1 596	1 055	7 311
Trust Fund for the Support of the Activities of the United Nations Mission in the Central African Republic and Chad	3 462	23	1	3 484
Trust Fund in Support of the African Union Mission to Somalia	23 747	448	8 030	16 165
Trust Fund to Support Lasting Peace in Darfur	60	1	_	61
Trust Fund in Support of the African-led International Support Mission in Mali	_	34 995	1 875	33 120
Trust Fund in Support of Peace and Security in Mali	_	7 037	_	7 037
Trust Fund for the United Nations Operation in Côte d'Ivoire	_	551	62	489
Total	62 243	53 677	24 788	91 132



